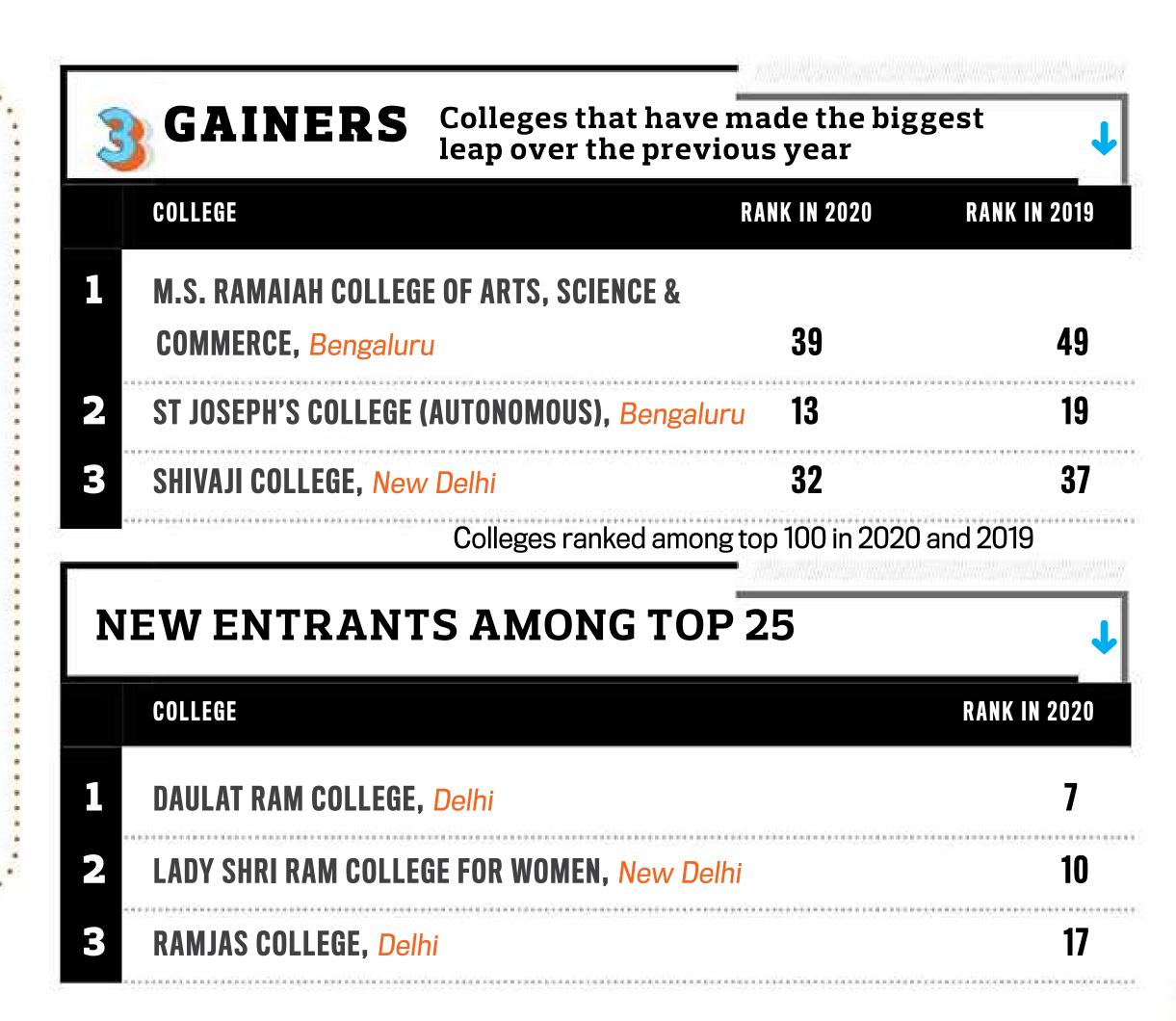
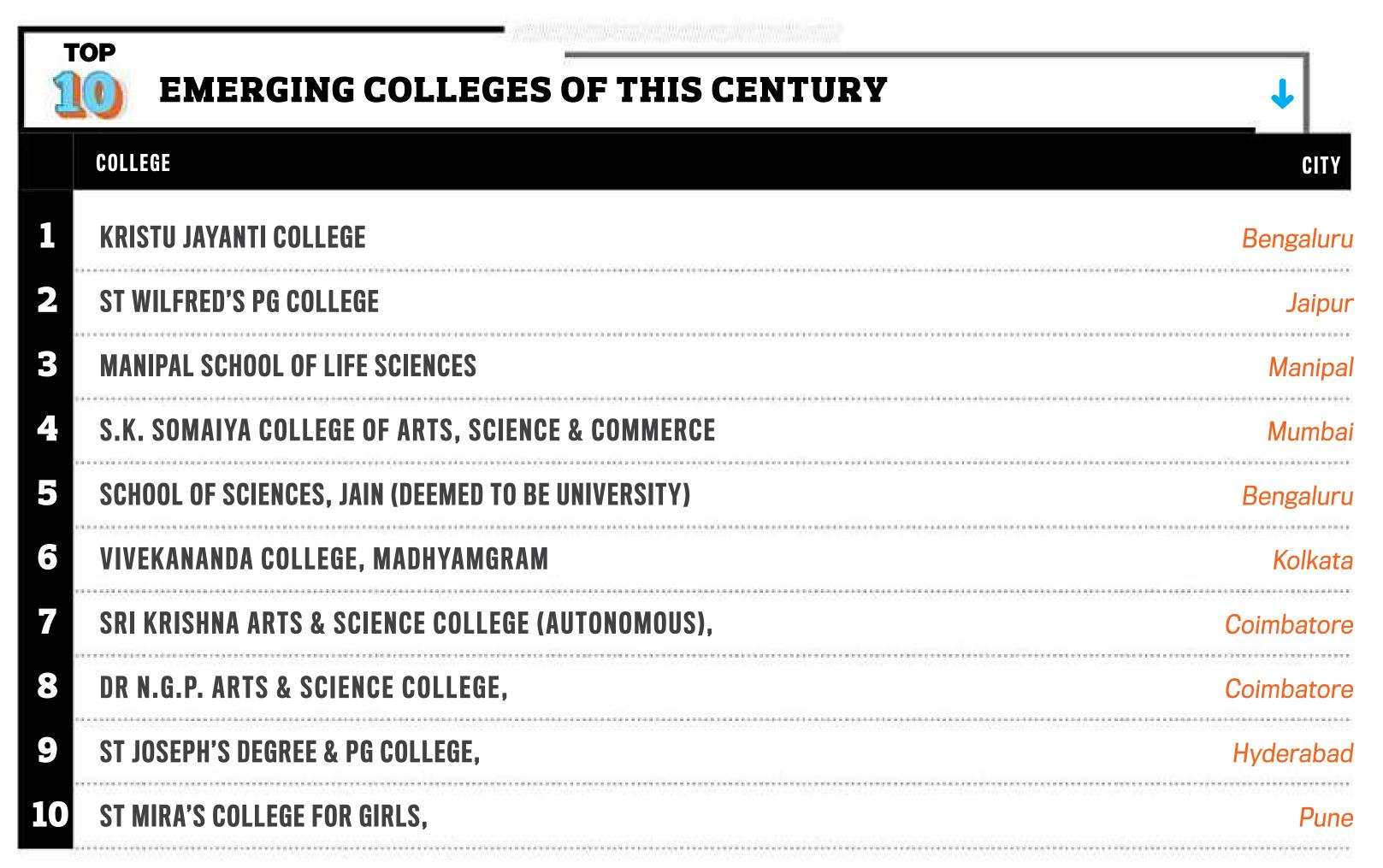
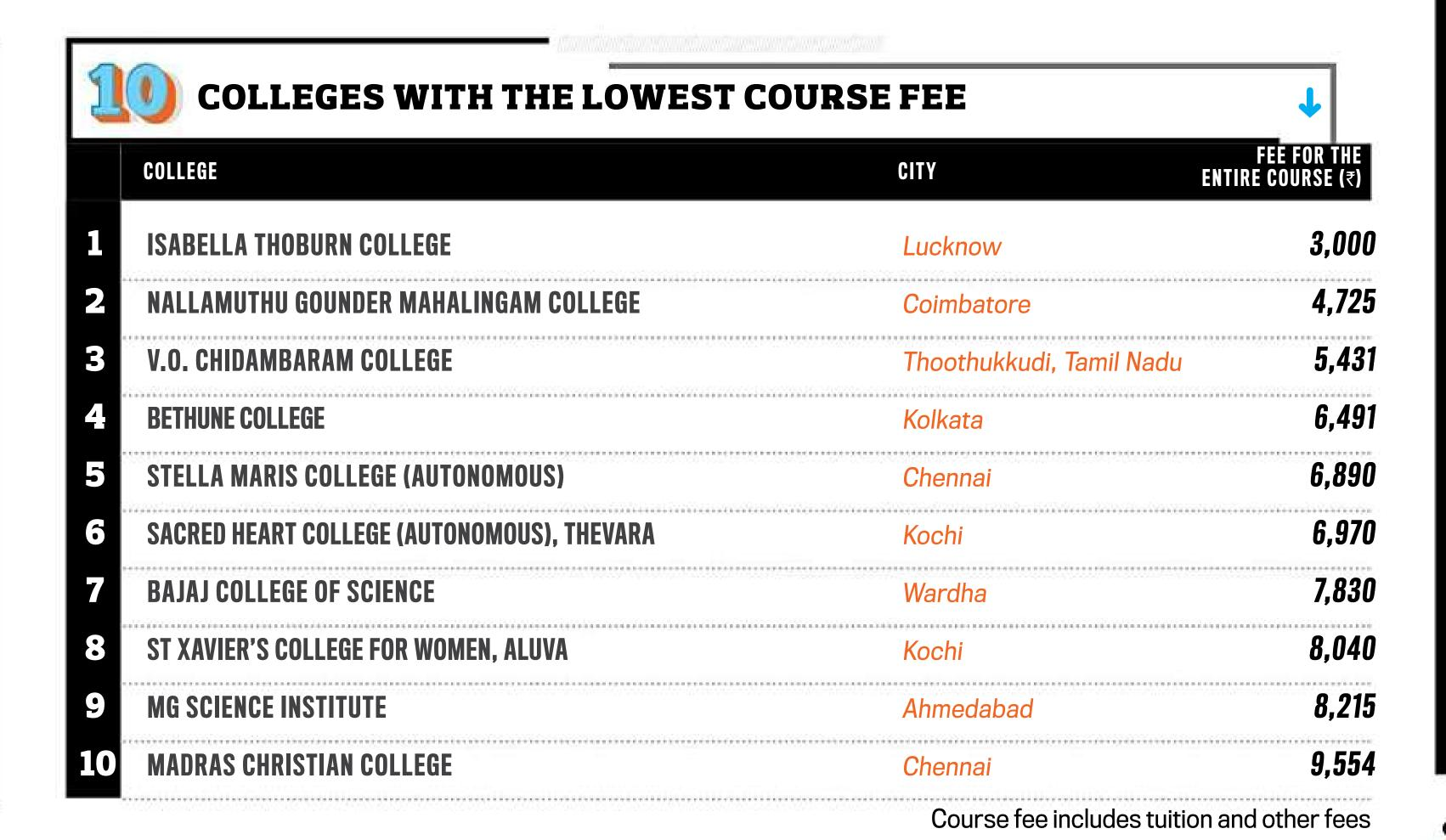


The college focuses on hands-on learning. Initiatives such as birdwatching and heritage walks form a part of the method of curriculum instruction



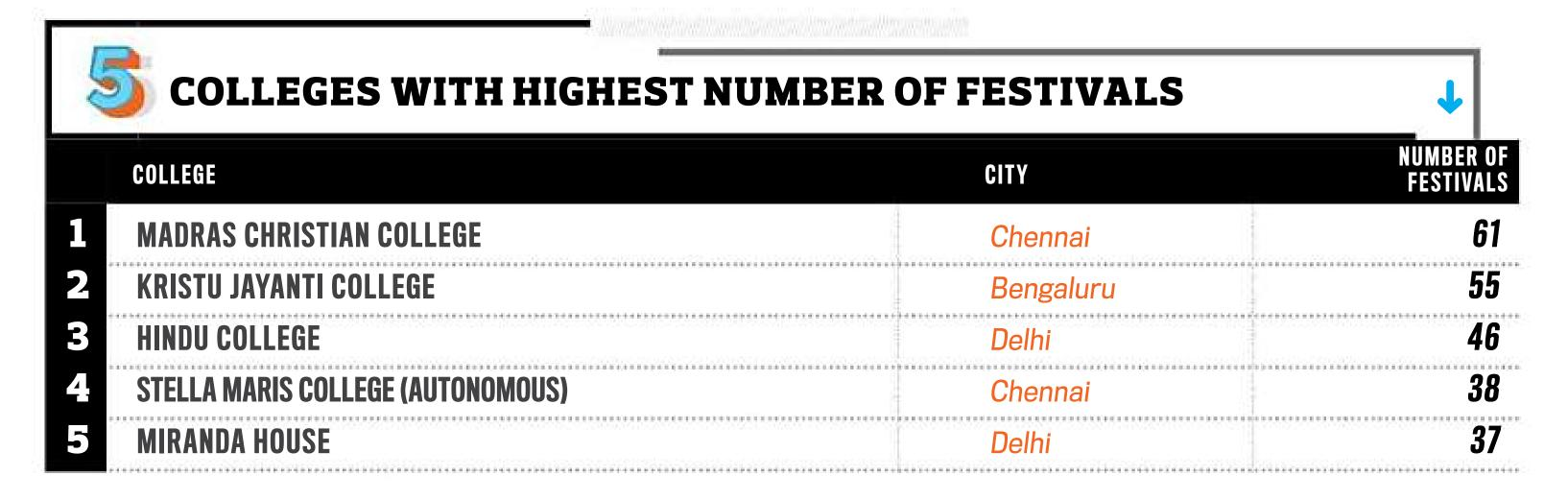


Colleges whose first batch graduated in or after 2000 were considered



5	COLLEGES WITH BEST NO FEMALE STUDENT RATIO	_
	COLLEGE	CITY
1	DAV COLLEGE SECTOR-10	Chandigarh
2	SCHOOL OF SCIENCES, JAIN (DEEMED TO BE UNIVERSITY)	Bengaluru
3	ST XAVIER'S COLLEGE (AUTONOMOUS)	Ahmedabad
4	RAMNIRANJAN JHUNJHUNWALA COLLEGE OF ARTS, SCIENCE & COMMERCE,	Mumbai
5	SRI KRISHNA ARTS & SCIENCE COLLEGE (AUTONOMOUS)	Coimbatore

	COLLEGES WITH HIGHEST NO. OF STUDENT SOCIETIES	<u> </u>
	COLLEGE	NO. OF OCIETIES
1	MOUNT CARMEL COLLEGE (AUTONOMOUS), Bengaluru	57
2	ST STEPHEN'S COLLEGE, Delhi	49
3	GARGI COLLEGE, New Delhi	45
4	INDRAPRASTHA COLLEGE FOR WOMEN, Delhi	45
5	HINDU COLLEGE, Delhi	44





#### DELHI

- 1. HINDU COLLEGE
- **2.** MIRANDA HOUSE
- 3. ST STEPHEN'S COLLEGE

#### **MUMBAI**

- 1. SVKM'S MITHIBAI COLLEGE OF ARTS, CHAUHAN INSTITUTE OF SCIENCE & AMRUTBEN JIVANLAL COLLEGE OF COMMERCE & ECONOMICS (AUTONOMOUS)
- 2. KISHINCHAND CHELLARAM COLLEGE
- 3. SOPHIA COLLEGE FOR WOMEN (AUTONOMOUS)

#### KOLKATA

- 1. VIVEKANANDA COLLEGE, MADHYAMGRAM
- 2. J.D. BIRLA INSTITUTE
- 3. BETHUNE COLLEGE

#### **CHENNAI**

- **1.** MADRAS CHRISTIAN COLLEGE
- 2. LOYOLA COLLEGE (AUTONOMOUS)
- 3. STELLA MARIS COLLEGE (AUTONOMOUS)

#### BENGALURU

- 1. DEPARTMENT OF SCIENCES, CHRIST (DEEMED TO BE UNIVERSITY)
- 2. ST JOSEPH'S COLLEGE (AUTONOMOUS)
- 3. MOUNT CARMEL COLLEGE (AUTONOMOUS)

#### **PUNE**

- 1. ST MIRA'S COLLEGE FOR GIRLS
- 2. INDIRA COLLEGE OF COMMERCE & SCIENCE
- 3. ABEDA INAMDAR SENIOR COLLEGE OF ARTS, SCIENCE & COMMERCE

#### **HYDERABAD**

- 1. ST FRANCIS COLLEGE FOR WOMEN
- 2. ST ANN'S COLLEGE FOR WOMEN
- 3. ST JOSEPH'S DEGREE & PG COLLEGE

#### **CHANDIGARH**

- 1. GOSWAMI GANESH DUTTA S.D. COLLEGE
- 2. MEHR CHAND MAHAJAN DAV COLLEGE FOR WOMEN
- 3. DAV COLLEGE, SECTOR-10

#### **AHMEDABAD**

- 1. ST XAVIER'S COLLEGE (AUTONOMOUS),
- 2. MG SCIENCE INSTITUTE
- 3. GOVERNMENT SCIENCE COLLEGE

#### **JAIPUR**

- 1. ST WILFRED'S PG COLLEGE
- 2. S.S. JAIN SUBODH PG COLLEGE (AUTONOMOUS)
- 3. PODDAR INTERNATIONAL COLLEGE

#### **COIMBATORE**

- 1. SRI RAMAKRISHNA COLLEGE OF ARTS & SCIENCE
- 2. SRI RAMAKRISHNA MISSION VIDYALAYA COLLEGE OF ARTS & SCIENCE
- 3. SRI KRISHNA ARTS & SCIENCE COLLEGE (AUTONOMOUS)

#### **KOCHI**

- 1. SACRED HEART COLLEGE (AUTONOMOUS), THEVARA
- 2. BHARATA MATA COLLEGE, THRIKKAKARA
- 3. ST XAVIER'S COLLEGE FOR WOMEN, ALUVA



## → SCIENCE

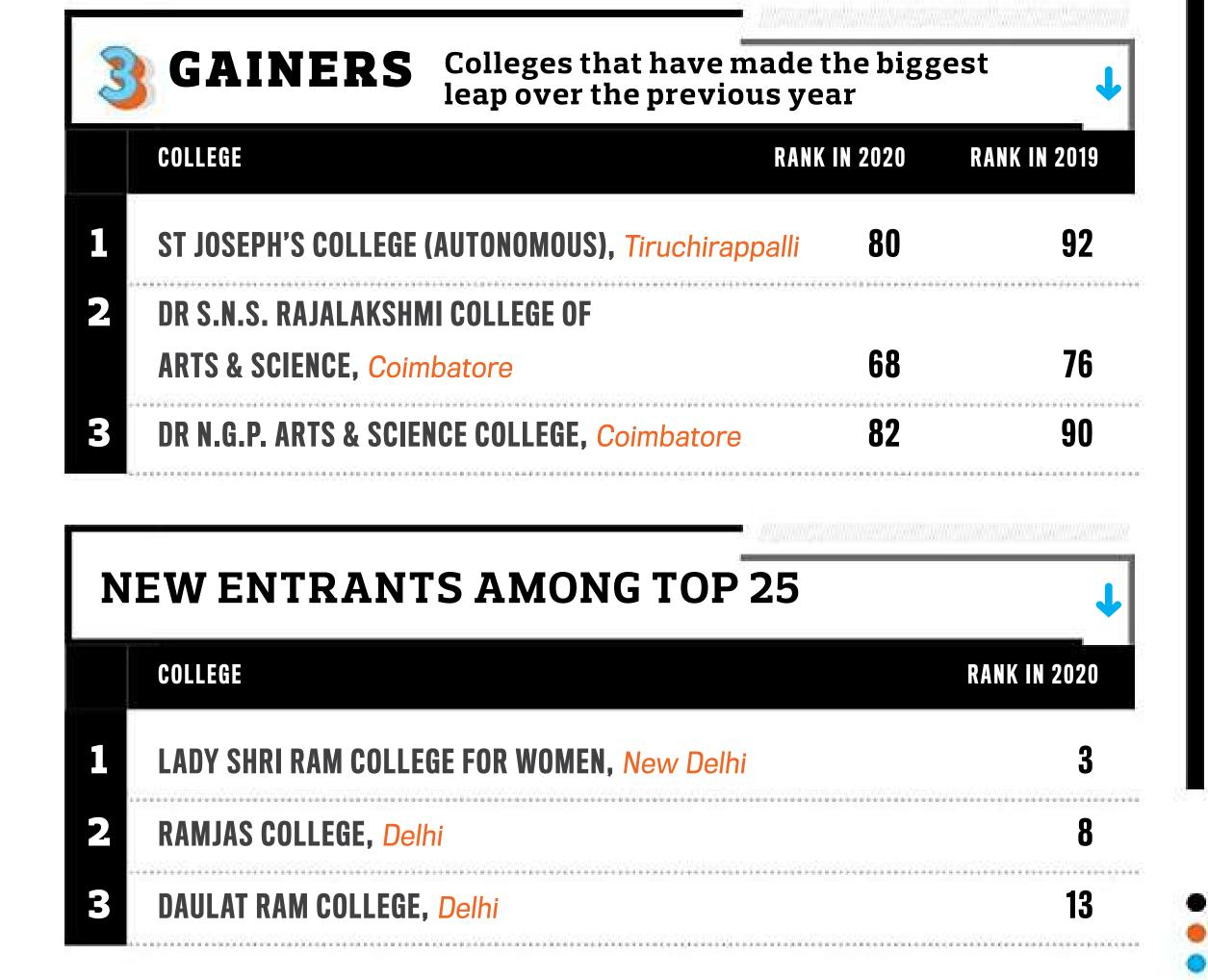
	OVER- ALL RANK 2020	OVERALL Rank 2019	COLLEGE AND CITY	INTAKE QUALITY & GOVERNANCE	ACADEMIC Excellence	INFRASTRUC- TURE & LIVING EXPERIENCE	PERSONALITY & LEADERSHIP DEVELOPMENT	CAREER PROGRESSION & PLACEMENT	OBJECTIVE SCORE	PERCEPTUAL SCORE	OVERALL SCORE
	2020			250	250	175	175	150	1,000	1,000	2,000
	45	NP	LAKSHMIBAI COLLEGE, NEW DELHI	151.8	147.8	114.8	72.7	118.3	605.4	697.1	1302.5
	46	44	ST JOSEPH'S COLLEGE (AUTONOMOUS), TIRUCHIRAPPALLI, TN	183.4	158.1	98.9	78.6	92.3	611.3	690.3	1301.6
	47	41	FACULTY OF LIFE SCIENCES, ALIGARH MUSLIM UNIVERSITY, ALIGARH	126.3	185.0	126.8	57.4	71.4	566.9	723.3	1290.2
	48	NP	S.S. JAIN SUBODH PG COLLEGE (AUTONOMOUS), JAIPUR	182.3	152.9	81.2	60.8	109.2	586.4	701.0	1287.4
	49	39	S.K. SOMAIYA COLLEGE OF ARTS, SCIENCE AND COMMERCE, MUMBAI	156.9	137.6	106.8	96.7	94.8	592.8	693.1	1285.9
	50	36	SCHOOL OF SCIENCES, JAIN (DEEMED TO BE UNIVERSITY), BENGALURU	130.4	154.2	85.9	91.6	106.7	568.8	714.8	1283.
	51	50	SRI RAMAKRISHNA COLLEGE OF ARTS & SCIENCE, COIMBATORE	156.5	161.9	117.2	102.3	42.5	580.4	696.3	1276.
	52	NP	SRI RAMAKRISHNA MISSION VIDYALAYA COLLEGE OF ARTS AND SCIENCE, COIMBATORE	139.9	174.0	118.3	126.4	66.7	625.3	651.3	1276.
Ī	53	42	THE OXFORD COLLEGE OF SCIENCE, BENGALURU	120.5	135.3	111.9	108.1	84.9	560.7	715.2	1275.
	54	43	ST ANN'S COLLEGE FOR WOMEN, HYDERABAD	173.6	136.5	83.5	101.7	91.7	587.0	684.9	1271.
	55	46	ST ALOYSIUS COLLEGE (AUTONOMOUS), MANGALURU	172.2	145.1	122.3	73.1	79.9	592.6	662.5	1255
I	56	NP	LADY IRWIN COLLEGE, NEW DELHI	180.8	174.6	94.9	113.0	108.2	671.5	574.1	1245.
	<b>57</b>	48	VIVEKANANDA COLLEGE, MADHYAMGRAM, KOLKATA	149.1	143.7	100.6	69.0	106.1	568.5	609.6	1178
	58	NP	K.J. SOMAIYA COLLEGE OF SCIENCE AND COMMERCE (AUTONOMOUS), MUMBAI	161.4	93.7	77.4	64.4	79.6	476.5	696.1	1172.
	59	45	BISHOP HEBER COLL. (AUTONOMOUS), TIRUCHIRAPPALLI, TN	176.5	143.0	99.4	79.4	74.9	573.2	599.0	1172
	60	NP	MOP VAISHNAV COLLEGE FOR WOMEN (AUTONOMOUS), CHENNAI	150.6	73.5	116.5	113.0	116.7	570.3	599.3	1169
	61	40	MAHARANI LAKSHMI AMMANNI COLLEGE FOR WOMEN (AUTONOMOUS), BENGALURU	152.4	126.3	87.9	103.6	83.2	553.4	611.0	1164
	62	54	SRI KRISHNA ARTS AND SCIENCE COLLEGE (AUTONOMOUS), COIMBATORE	125.9	136.3	106.2	99.2	100.3	567.9	590.2	1158
	63	NP	J.D. BIRLA INSTITUTE, KOLKATA	141.8	126.2	89.9	75.3	71.8	505.0	651.9	1156
	64	57	DR N.G.P. ARTS AND SCIENCE COLLEGE, COIMBATORE	125.6	145.4	103.0	87.7	102.8	564.5	588.9	1153
	65	52	M.G. SCIENCE INSTITUTE, AHMEDABAD	173.3	142.3	82.0	57.0	91.0	545.6	601.0	1146
	66	55	RAMNIRANJAN JHUNJHUNWALA COLLEGE OF ARTS, SCIENCE & COMMERCE, MUMBAI	178.9	97.9	59.5	83.8	86.0	506.1	636.5	1142
	67	NP	V.O. CHIDAMBARAM COLLEGE, THOOTHUKKUDI, TAMIL NADU	187.4	166.4	126.5	96.7	59.5	636.5	497.3	1133
	68	53	ST JOSEPH'S DEGREE & PG COLLEGE, HYDERABAD	145.8	106.7	107.2	118.9	81.4	560.0	572.6	1132
	69	NP	ST MIRA'S COLLEGE FOR GIRLS, PUNE	134.2	96.0	93.5	79.4	85.3	488.4	642.1	1130
	70	60	SRI DHARMASTHALA MANJUNATHESHWARA COLLEGE (AUTONOMOUS), UJIRE, KARNATAKA	159.2	109.5	125.1	72.2	89.5	555.5	573.1	1128
	71	63	DEV SAMAJ COLLEGE FOR WOMEN, FEROZEPUR	162.7	141.1	89.6	84.1	112.2	589.7	535.3	1125
	72	51	SRI RAMAKRISHNA COLLEGE OF ARTS AND SCIENCE FOR WOMEN, COIMBATORE	122.7	155.6	107.6	81.8	95.0	562.7	562.1	1124
	73	56	PODDAR INTERNATIONAL COLLEGE, JAIPUR	115.8	156.1	109.5	95.4	74.9	551.7	525.8	1077
	74	61	GURU NANAK COLLEGE (AUTONOMOUS), CHENNAI	143.1	124.4	112.8	73.0	89.0	542.3	531.7	1074
	75	NP	AMITY INSTITUTE OF APPLIED SCIENCES, NOIDA	115.3	160.8	137.1	85.3	96.9	595.4	472.5	1067
	76	64	BHARATA MATA COLLEGE, KOCHI	180.1	132.5	100.8	71.5	57.0	541.9	521.1	1063
	77	58	SCIENCE & LABORATORY EDUCATION & LIBRARY SCIENCE, IPS ACADEMY, INDORE	102.5	148.9	111.0	72.9	99.2	534.5	439.6	974
	78	66	BAJAJ COLLEGE OF SCIENCE, WARDHA, MAHARASHTRA	137.0	131.8	83.9	82.6	80.7	516.0	383.2	899
	79	70	ST XAVIER'S COLLEGE, MAPUSA, GOA	151.3	108.3	53.9	98.2	56.4	468.1	424.3	892
	80	NP	DCT'S DHEMPE COLLEGE OF ARTS & SCIENCE, PANAJI	180.4	138.0	48.7	64.4	54.5	486.0	404.2	890
	81	106	KANYA MAHA VIDYALAYA (AUTONOMOUS), JALANDHAR	174.4	156.0	110.1	97.1	63.5	601.1	284.2	885
	82	62	DAV COLLEGE, ABOHAR, PUNJAB	150.7	163.4	108.8	70.4	78.3	571.6	310.2	881
	83	NP	BETHUNE COLLEGE, KOLKATA	188.9	130.0	71.3	71.9	101.1	563.2	305.4	868
	84	67	GOVERNMENT SCIENCE COLLEGE, AHMEDABAD	98.9	133.0	64.0	49.7	77.9	423.5	443.0	866

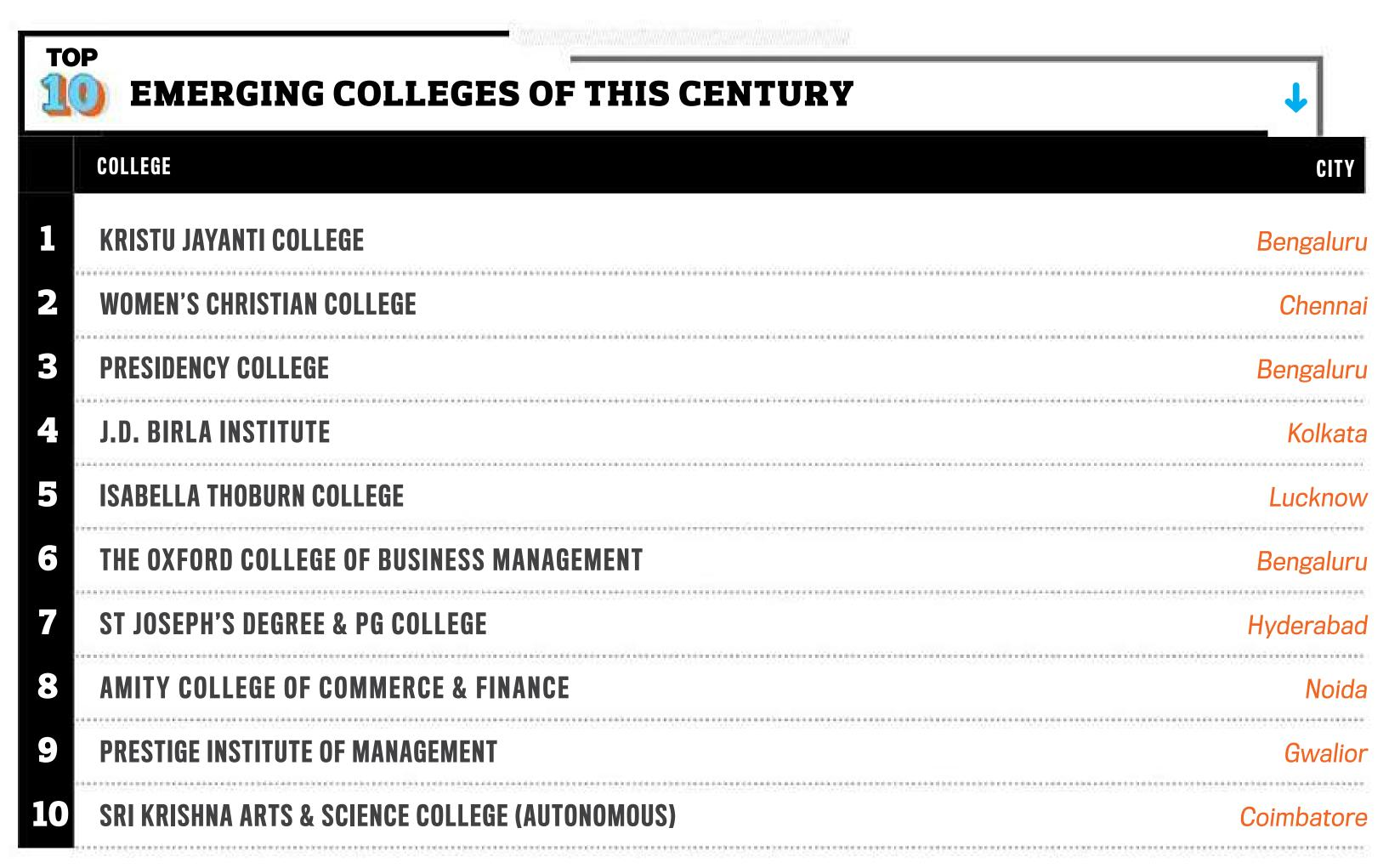


#### **→ COMMERCE**



students to interact and engage with the finest practitioners in the field of academics, the corporate world, politics, sports and arts, among other disciplines. Simultaneously, the college is also focused on instilling value systems in students by educating them about social issues such as gender sensitisation and cultural binaries. Students pursuing commerce in the college are placed in diversified fields such as consulting, finance, marketing, research and analysis, human resources and project management in renowned corporate organisations and start-ups. The learning process at SRCC is all about transformation, through didactic and autodidactic methods.





Colleges whose first batch graduated in or after 2000 were considered

#### **TOP**



#### **CITY-WISE COLLEGES**



#### DELHI

- 1. SHRI RAM COLLEGE OF COMMERCE
- 2. HINDU COLLEGE
- 3. LADY SHRI RAM COLLEGE FOR WOMEN

#### **MUMBAI**

- 1. SHRI VILE PARLE KELAVANI MANDAL'S NARSEE MONJEE COLLEGE OF COMMERCE & ECONOMICS
- 2. SVKM'S MITHIBAI COLLEGE OF ARTS, CHAUHAN INSTITUTE OF SCIENCE & AMRUTBEN JIVANLAL COLLEGE OF COMMERCE & ECONOMICS (AUTONOMOUS)
- 3. K.J. SOMAIYA COLLEGE OF ARTS & COMMERCE (AUTONOMOUS)

#### **CHENNAI**

- 1. LOYOLA COLLEGE (AUTONOMOUS)
- 2. MADRAS CHRISTIAN COLLEGE
- 3. STELLA MARIS COLLEGE (AUTONOMOUS)

#### BENGALURU

1. DEPARTMENT OF COMMERCE,

#### CHRIST (DEEMED TO BE UNIVERSITY)

- 2. ST JOSEPH'S COLLEGE OF COMMERCE (AUTONOMOUS)
- 3. KRISTU JAYANTI COLLEGE

#### PUNE

- 1. SYMBIOSIS COLLEGE OF ARTS AND COMMERCE
- 2. NESS WADIA COLLEGE OF COMMERCE
- 3. ST MIRA'S COLLEGE FOR GIRLS

#### **HYDERABAD**

- 1. ST FRANCIS COLLEGE FOR WOMEN
- 2. ST ANN'S COLLEGE FOR WOMEN
- 3. ST JOSEPH'S DEGREE & PG COLLEGE

#### **AHMEDABAD**

- 1. H.L. COLLEGE OF COMMERCE
- 2. H.A. COLLEGE OF COMMERCE
- 3. SHREE MEGHMANI PARIVAR & SHREE BHAILALBHAI A. PATEL UMIYA ARTS & COMMERCE COLLEGE FOR GIRLS

#### **JAIPUR**

- 1. S.S. JAIN SUBODH PG (AUTONOMOUS) COLLEGE
- 2. SCHOOL OF BUSINESS & MANAGEMENT, JAIPUR NATIONAL UNIVERSITY
- 3. PODDAR INTERNATIONAL COLLEGE

#### **COIMBATORE**

- 1. SRI KRISHNA ARTS & SCIENCE COLLEGE (AUTONOMOUS)
- 2. DR S.N.S. RAJALAKSHMI COLLEGE OF ARTS & SCIENCE
- 3. SRI RAMAKRISHNA COLLEGE OF ARTS & SCIENCE

#### KOCHI

- 1. SACRED HEART COLLEGE (AUTONOMOUS), THEVARA
- 2. BHARATA MATA COLLEGE
- 3. ST XAVIER'S COLLEGE FOR WOMEN, ALUVA

# JAIPUR NATIONAL UNIVERSITY

FOCUS EDUCATION

"Excellence is not an exception; it is a prevailing attitude."

- Colin Powell



Dr. Sandeep Bakshi - Chancellor JAIPUR NATIONAL UNIVERSITY

nsuring quality education is one of the most important things we can do for future generations. The discipline of education particularly in our Universities urgently needs to find a voice, to set out a vision for itself and to state what its purpose should be in the modern world. The need today is to have institutions that are exemplars of excellence at par with the best in the world. Driven, Competitive, Aspirational Just like Jaipur National University which has proved beyond doubt that it is possible for private players in higher education to remain committed to their noble ideas and vision and usher in positive change. The University, ranked among the top 30 in the country by India Today, aims at being a public intellectual platform and a venue for creating research knowledge through active overall engagement with the student community, course content, pedagogy and assessment.

JNU Medical College provides quality education and clinical experience to medical students in a challenging and invigorating environment. The hospital has been a major player during the Covid pandemic, partnering with the state government in offering testing facilities and other medical care, to flatten the Corona .The programmes of the University are duly recognized and approved by national regulatory bodies like UGC, NCTE, MCI, BCI, PCI, NCI and NAAC.

Chancellor Dr. Sandeep Bakshi strongly advocates teamwork, collaborative problem solving and a sense of purpose combined with unyielding passion.

Resonating the words of the great Brain Tracy, Dr. Bakshi strongly reiterates that one must aspire for greatness because anything less than a commitment to excellence becomes an acceptance of mediocrity.



	OVER- ALL RANK 2020	OVERALL Rank 2019	COLLEGE & CITY	INTAKE QUALITY & GOVERNANCE	ACADEMIC EXCELLENCE	INFRASTRUC- TURE & LIVING EXPERIENCE	PERSONALITY & LEADERSHIP DEVELOPMENT	CAREER PROGRESSION & PLACEMENT	OBJECTIVE SCORE	PERCEPTUAL SCORE	OVERAL SCORE
	2020			225	250	150	175	200	1,000	1,000	2,000
->	43	43	LAKSHMIBAI COLLEGE, NEW DELHI	149.2	152.3	83.8	105.5	115.5	606.3	720.9	1,327.2
<b>↓</b>	44	40	BHARATI COLLEGE, NEW DELHI	169.0	118.6	77.9	109.1	131.5	606.1	719.1	1,325.
<b>→</b>	45	45	MEHR CHAND MAHAJAN DAV COLLEGE FOR WOMEN, CHANDIGARH	148.0	99.8	77.3	107.9	120.6	553.6	692.1	1,245.
<b>↓</b>	46	42	POST GRADUATE GOVERNMENT COLLEGE FOR GIRLS, CHANDIGARH	150.7	133.2	89.6	59.5	113.0	546.0	662.6	1,208.
V	47	44	DAV COLLEGE CHANDIGARH, CHANDIGARH	154.4	117.6	90.4	54.6	122.2	539.2	663.9	1,203
-	48	NP	S.S. JAIN SUBODH PG COLLEGE (AUTONOMOUS), JAIPUR	157.1	146.9	89.9	79.1	150.1	623.1	579.3	1,202
	49	48	ST MIRA'S COLLEGE FOR GIRLS, PUNE	153.5	112.6	67.7	81.6	113.7	529.1	663.4	1,192
	50	46	ST ANN'S COLLEGE FOR WOMEN, HYDERABAD	168.3	144.2	85.5	106.1	127.0	631.1	551.0	1,182
₽ P	51	47	THE OXFORD COLLEGE OF BUSINESS MANAGEMENT, BENGALURU	118.9	123.5	107.6	106.8	112.9	569.7	611.3	1,181
<del>&gt;</del>	52	52	ST JOSEPH'S DEGREE & PG COLLEGE, HYDERABAD	120.7	95.6	75.0	119.7	131.3	542.3	638.1	1,180
	53	NP	AMITY COLLEGE OF COMMERCE & FINANCE, NOIDA	95.5	146.6	92.3	82.8	125.6	542.8	633.5	1,176
	54	55	RAMAIAH COLLEGE OF ARTS, SCIENCE & COMMERCE, BENGALURU	132.0	120.7	102.1	81.0	105.1	540.9	633.7	1,174
V	55	53	BADRUKA COLLEGE OF COMMERCE & ARTS, HYDERABAD	121.5	136.6	65.1	84.8	136.1	544.1	602.4	1,146
	56	57	INDIAN INSTITUTE OF MANAGEMENT & COMMERCE (IIMC), HYDERABAD	125.1	129.9	65.3	93.0	112.1	525.4	601.6	1,127
	57	53	H.L. COLLEGE OF COMMERCE, AHMEDABAD	171.5	124.1	71.1	81.6	87.2	535.5	577.9	1,113
	58	50	PRESTIGE INSTITUTE OF MANAGEMENT, GWALIOR	124.9	142.9	108.0	96.5	125.1	597.4	512.3	1,10
>	59	59	BISHOP HEBER COLLEGE (AUTONOMOUS), TIRUCHIRAPPALLI	153.5	117.3	96.1	43.1	79.8	489.8	605.3	1,09
>	60	60	S.K. SOMAIYA COLLEGE OF ARTS, SCIENCE & COMMERCE, MUMBAI	143.9	129.3	80.2	64.1	96.2	513.7	558.6	1,07
<b>&gt;</b>	61	61	SRI KRISHNA ARTS & SCIENCE COLLEGE (AUTONOMOUS), COIMBATORE	110.3	139.2	87.8	97.4	111.1	545.8	501.6	1,04
<b>→</b>	62	62	DEV SAMAJ COLLEGE FOR WOMEN, FEROZEPUR, PUNJAB	147.4	127.5	87.4	74.7	111.6	548.6	492.5	1,04
	63	66	ANNA ADARSH COLLEGE FOR WOMEN, CHENNAI	153.3	122.2	78.0	103.1	94.4	551.0	489.9	1,04
	64	65	ST ALOYSIUS COLLEGE (AUTONOMOUS), MANGALURU	148.8	136.6	105.2	97.4	117.1	605.1	415.1	1,02
	65	64	MAHARANI LAKSHMI AMMANNI COLLEGE FOR WOMEN, BENGALURU	124.1	125.4	77.6	86.4	106.0	519.5	452.2	971
	66	69	H.A. COLLEGE OF COMMERCE, AHMEDABAD	135.9	83.4	35.7	70.1	78.2	403.3	550.0	953
<b>&gt;</b>	67	67	ST XAVIER'S COLLEGE, MAPUSA, GOA	149.6	106.3	80.9	46.7	94.6	478.1	464.9	943
	68	76	DR S.N.S. RAJALAKSHMI COLLEGE OF ARTS & SCIENCE, COIMBATORE	128.4	137.6	105.4	100.1	106.5	578.0	334.4	912
	69	71	B.B.K. DAV COLLEGE FOR WOMEN, AMRITSAR	131.8	76.7	71.8	90.3	88.9	459.5	449.5	909
	70	74	KANYA MAHA VIDYALAYA (AUTONOMOUS), JALANDHAR	139.6	116.4	89.1	105.6	102.8	553.5	355.3	908
	71	70	DAV COLLEGE ABOHAR, ABOHAR, PUNJAB	140.7	140.8	99.7	94.2	96.7	572.1	335.0	907
	72	NP	LOYOLA ACADEMY, SECUNDERABAD	136.3	83.8	95.2	85.5	127.8	528.6	329.6	858
	73	80	GURU NANAK COLLEGE, CHENNAI	162.7	98.9	73.4	66.3	114.2	515.5	331.5	847
	74	75	ROSARY COLLEGE OF COMMERCE & ARTS, SALCETE, GOA	136.5	117.7	56.0	66.3	103.2	479.7	352.7	832
	75	81	SRI RAMAKRISHNA COLLEGE OF ARTS & SCIENCE, COIMBATORE	133.4	154.3	102.9	117.8	106.8	615.2	214.9	830
	76	78	DAV COLLEGE HOSHIARPUR, HOSHIARPUR, PUNJAB	141.8	150.3	88.7	93.1	120.6	594.5	209.2	803
	77	73	INDIRA COLLEGE OF COMMERCE & SCIENCE, PUNE	136.6	118.7	77.8	67.3	93.1	493.5	307.9	801
	78	77	GOVERNMENT COLLEGE (AUTONOMOUS), ANANTAPUR, AP	153.1	148.5	90.1	83.1	124.2	599.0	175.4	774
	79	84	KONGU ARTS & SCIENCE COLLEGE (AUTONOMOUS), ERODE, TN	135.1	136.6	106.7	77.0	79.1	534.5	224.5	759
	80	92	ST JOSEPH'S COLLEGE (AUTONOMOUS), TIRUCHIRAPPALLI, TN	166.0	124.4	102.9	112.7	88.5	594.5	151.7	746
	81	88	SRI RAMAKRISHNA COLLEGE OF ARTS & SCIENCE FOR WOMEN, COIMBATORE	123.2	129.8	89.0	124.0	80.4	546.4	191.1	737
N	82	90	DR N.G.P. ARTS & SCIENCE COLLEGE, COIMBATORE	122.5	128.8	81.3	93.1	114.3	540.0	184.8	724



## **100** GOVERNMENT COLLEGES WITH BEST VALUE FOR MONEY



RANK	COLLEGE	CITY	Rol*
1	UNIVERSITY COLLEGE OF ENGINEERING, OSMANIA UNIVERSITY	Hyderabad	7.83
2	ZAKIR HUSAIN COLLEGE OF ENGINEERING & TECHNOLOGY	Aligarh	7.59
3	ANDHRA UNIVERSITY COLLEGE OF ENGINEERING	Visakhapatnam	7.46
4	INDIAN INSTITUTE OF INFORMATION TECHNOLOGY (IIIT ALLAHABAD)	Allahabad	3.95
5	GOVERNMENT ENGINEERING COLLEGE	Jagdalpur	2.71
6	DELHI TECHNOLOGICAL UNIVERSITY (DTU)	Delhi	2.36
7	INDIAN INSTITUTE OF TECHNOLOGY (IIT), KANPUR	Kanpur	2.23
8	INDIAN INSTITUTE OF TECHNOLOGY (IIT), BOMBAY	Mumbai	2.07
8	INDIRA GANDHI DELHI TECHNICAL UNIVERSITY FOR WOMEN (IGDTUW)	New Delhi	2.07
9	NATIONAL INSTITUTE OF TECHNOLOGY, TIRUCHIRAPPALLI	Tiruchirappalli	2.06
	жына урын жырырын карил арда арда кыргызда үйтүнү жарын жарын жана машарын жырында жырын жырын жырын жарын жары	alada ay ga na ngayana na garaga ga na sa sa ga ga ga ga ƙalla ƙara	Concentration of the Concentra

<sup>\*</sup>Rol (return on investment) is calculated based on average annual placement salary/ fee for the entire course

### PRIVATE COLLEGES WITH BEST VALUE FOR MONEY RANK COLLEGE CITY **B.M.S. COLLEGE OF ENGINEERING** Bengaluru BHARATI VIDYAPEETH (DEEMED TO BE UNIVERSITY) **COLLEGE OF ENGINEERING** RAMAIAH INSTITUTE OF TECHNOLOGY Bengaluru MAHARAJA SURAJMAL INSTITUTE OF TECHNOLOGY New Delhi VEL TECH RANGARAJAN DR SAGUNTHALA R&D INSTITUTE **OF SCIENCE & TECHNOLOGY SRI KRISHNA COLLEGE OF ENGINEERING & TECHNOLOGY** Coimbatore DAYANANDA SAGAR COLLEGE OF ENGINEERING Bengaluru THIAGARAJAR COLLEGE OF ENGINEERING Madurai P.A. COLLEGE OF ENGINEERING Mangaluru

<sup>\*</sup>Rol (return on investment) is calculated based on average annual placement salary/ fees for the entire course

# WHAT I LEARNED IN COLLEGE



**CHEF MANJIT SINGH GILL** 

Corporate chef, ITC Hotels, 1974 batch

"My alma mater may have the advantage of location and patronage of the government, but the real differentiator is the magic that happens at the ground level, where the vision and directions transform into reality. Each member of the IHM Pusa team is motivated, courageous, and empowered"



CATERING SCIENCE & HOTEL MANAGEMENT DEPARTMENT, BISHOP APPASAMY COLLEGE OF ARTS & SCIENCE,

Coimbatore

2 SRI RAMAKRISHNA COLLEGE OF ARTS & SCIENCE,

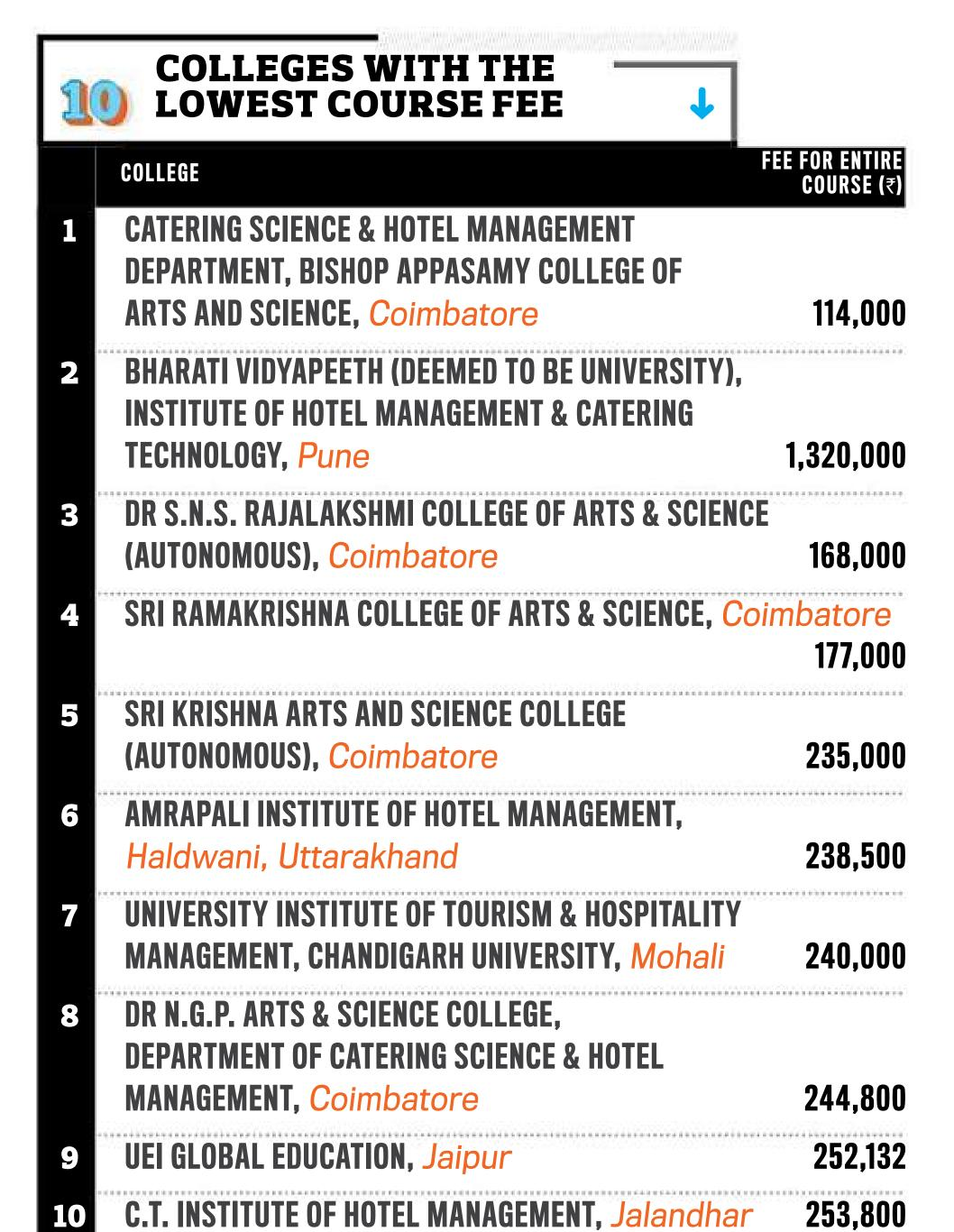
Coimbatore

ORIENTAL SCHOOL OF HOTEL MANAGEMENT, Wayanad

DEPARTMENT OF HOTEL MANAGEMENT, T. JOHN COLLEGE, Bengaluru

AMRAPALI INSTITUTE OF HOTEL MANAGEMENT,

Haldwani, Uttarakhand



Note: Course fees include tuition and other fees

MoU with KFPI under which a KFPI-sponsored Korean cuisine chef will take sessions for two months at IHM Pusa on various main courses, snacks and bakery items," says Pant. The institute, in fact, lays a lot of emphasis on its students participating in culinary competitions, both national and international, and the faculty and students work as a team to prepare for such challenges. For instance, IHM Pusa students frequently participate in World Skills Competition in categories such as food production, food and beverage, and landscaping. One of the students won a medallion at the

World Skills Competition held in Abu Dhabi, UAE, in Restaurant Skills in 2018. Closer home, this year, students participated in the inter-IHMs Bakery Skill Competition at CIHM, Chandigarh, and an IHM Pusa student won the top prize. Another IHM Pusa student won the Swachhata Action Plan 2019 organised by the institute.

When it comes to placements, the top campus recruiters are The Oberoi Group, Taj Hotels, ITC, Marriott Hotels, Hilton Hotels & Resorts, Lemon Tree Hotels, Shopper's Stop and Jubilant Foodworks, to name a few. The average

## → HOTEL MANAGEMENT

<b></b>	OVER- ALL RANK 2020	OVERALL Rank 2019	COLLEGE AND CITY	INTAKE QUALITY & GOVERNANCE	ACADEMIC EXCELLENCE	INFRASTRUC- TURE & LIVING EXPERIENCE	PERSONALITY & LEADERSHIP DEVELOPMENT	CAREER PROGRESSION & PLACEMENT	OBJECTIVE SCORE	PERCEPTUAL SCORE	OVERALL SCORE
	2020			180	270	240	210	300	1,200	800	2,000
$\leftrightarrow$	1	1	INST. OF HOTEL MGMT, CATERING & NUTRITION, PUSA, DELHI	148.4	218.1	179.4	166.4	268.1	980.4	794.6	1,775.0
$\leftrightarrow$	2	2	WELCOMGROUP GRAD. SCHOOL OF HOTEL ADMIN, MANIPAL	122.7	196.6	171.9	150.9	279.6	921.7	771.7	1,693.4
$\leftrightarrow$	3	3	IHM, MUMBAI	131.8	188.3	157.0	155.4	243.7	876.2	793.8	1,670.0
$\leftrightarrow$	4	4	IHM, BENGALURU	126.9	159.7	170.9	141.0	238.7	837.2	764.9	1,602.1
$\leftrightarrow$	5	5	IHM, HYDERABAD	140.7	177.5	176.0	149.9	200.8	844.9	734.4	1,579.3
+	6	6	BANARASIDAS CHANDIWALA INST. OF HOTEL MGMT & CATERING TECH, NEW DELHI	124.8	184.7	173.2	129.7	208.9	821.3	705.3	1,526.6
$\leftrightarrow$	7	7	IHM, CHENNAI	124.7	176.0	137.4	143.9	209.0	791.0	733.5	1,524.5
$\leftrightarrow$	8	8	IHM, LUCKNOW	116.1	167.2	144.1	129.3	191.1	747.8	714.9	1,462.7
$\leftrightarrow$	9	9	ARMY INST OF HOTEL MGMT & CATERING TECH., BENGALURU	101.3	179.3	180.6	128.7	227.2	817.1	600.5	1,417.6
$\leftrightarrow$	10	10	IHM, KOLKATA	136.4	107.2	114.8	131.2	193.7	683.3	727.5	1,410.8
$\leftrightarrow$	11	11	DEPT OF HOTEL MGMT, CHRIST UNI, BENGALURU	94.2	176.3	180.8	168.0	188.9	808.2	574.8	1,383.0
$\leftrightarrow$	12	12	INSTITUTE OF HOTEL MANAGEMENT, GWALIOR	111.3	111.4	137.5	127.8	173.8	661.8	683.4	1,345.2
$\leftrightarrow$	13	13	IHM, BHOPAL	120.3	155.7	94.2	116.2	204.3	690.7	647.7	1,338.4
$\leftrightarrow$	14	14	SCHOOL OF HOSPITALITY & TOURISM STUDIES, D. Y. PATIL UNIVERSITY, NAVI MUMBAI	100.9	150.8	170.1	115.9	188.9	726.6	540.4	1,267.0
$\leftrightarrow$	15	15	IHM, GURDASPUR	129.1	141.3	171.6	96.0	186.5	724.5	542.1	1,266.6
_	16	NP	AMITY SCHOOL OF HOSPITALITY, NOIDA	67.9	183.1	202.9	101.1	230.7	785.7	474.7	1,260.4
<b>^</b>	17	19	CHITKARA SCHOOL OF HOSPITALITY, RAJPURA	109.9	142.4	157.8	131.6	161.8	703.5	431.1	1,134.6
$\leftrightarrow$	18	18	BHARATI VIDYAPEETH, INST. OF HOTEL MGMT & CATERING TECH., PUNE	141.9	173.4	188.0	109.4	141.1	753.8	378.0	1,131.8
Ψ	19	17	SRM INSTITUTE OF HOTEL MANAGEMENT, CHENNAI	112.8	118.9	168.0	116.2	160.6	676.5	452.9	1,129.4
<b>^</b>	20	21	AIMS SCHOOL OF HOSPITALITY AND TOURISM, BENGALURU	103.7	139.2	164.1	134.9	192.3	734.2	332.5	1,066.7
<b>ψ</b>	21	20	BHARATI VIDYAPEETH, INST. OF HOTEL MGMT & CATERING TECH., NAVI MUMBAI	109.1	96.2	97.2	94.0	157.7	554.2	511.9	1,066.1
<b>^</b>	22	23	SRI RAMAKRISHNA COLLEGE OF ARTS & SCIENCE COIMBATORE	114.6	164.8	181.3	149.5	152.4	762.6	299.1	1,061.7
<b>Ψ</b>	23	22	AMITY SCHOOL OF HOSPITALITY, AMITY UNI, LUCKNOW	97.5	143.0	164.1	140.3	184.3	729.2	315.0	1,044.2
_	24	NP	IHM, KURUKSHETRA	96.8	80.4	121.1	109.0	164.0	571.3	459.4	1,030.7
_	25	NP	UNI. INST. OF TOURISM AND HOSPITALITY MGMT, MOHALI	94.6	148.5	155.2	127.3	204.7	730.3	282.2	1,012.5
1	26	27	INTL. INST. OF HOTEL MANAGEMENT, NEW DELHI	101.1	145.8	125.5	133.8	204.2	710.4	299.7	1,010.1
<b>↑</b>	27	28	FACULTY OF HOSPITALITY & TOURISM MGMT, ICFAI UNI SIKKIM GANGTOK	113.7	124.2	134.3	139.3	138.9	650.4	343.3	993.7
Ψ	28	25	SCHOOL OF HOTEL MGMT, JAIPUR NATIONAL UNI., JAIPUR	87.5	126.9	167.1	118.3	192.6	692.4	290.3	982.7
Ψ	29	24	CHANDIGARH INST. OF HOTEL MGMT & CATERING TECH. CHANDIGARH	70.5	100.8	152.8	62.7	156.8	543.6	418.7	962.3
Ψ	30	26	GURU NANAK INSTITUTE OF HOTEL MANAGEMENT, KOLKATA	101.0	110.9	155.1	123.3	172.9	663.2	253.0	916.2
Ψ	31	29	DEPT OF HOTEL MGMT, T. JOHN COLLEGE, BENGALURU	105.7	140.5	134.3	91.9	178.6	651.0	186.2	837.2
¥	32	30	SRI KRISHNA ARTS AND SCIENCE COLLEGE, COIMBATORE	112.5	99.3	158.1	137.6	185.3	692.8	142.9	835.7
$\leftrightarrow$	33	33	KLE SOCIETY'S INSTITUTE OF HOTEL MANAGEMENT BENGALURU	106.7	97.7	75.2	97.4	145.2	522.2	293.1	815.3
-	34	NP	INTL. INSTITUTE OF HOTEL MANAGEMENT, HYDERABAD	100.5	113.4	104.3	121.7	198.9	638.8	173.0	811.8
Ψ	35	34	AISSMS COLLEGE OF HOTEL MGMT & CATERING TECH, PUNE	94.0	152.1	143.5	135.1	148.4	673.1	136.9	810.0



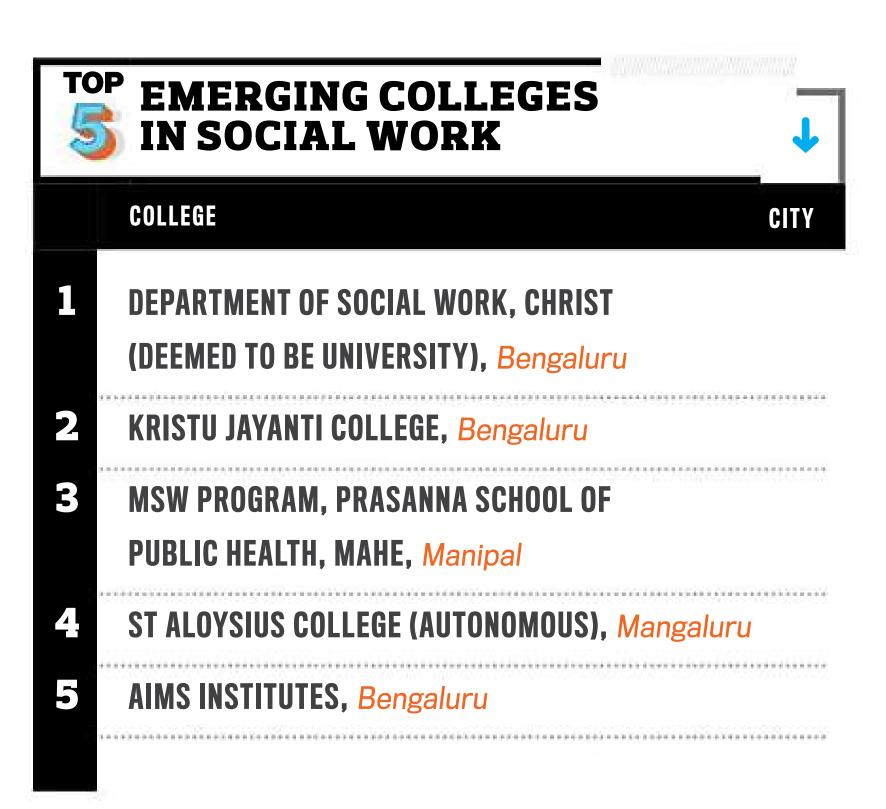


→ BBA

- Alabaman	OVER- ALL RANK 2020	OVERALL RANK 2019	COLLEGE AND CITY	INTAKE QUALITY & GOVERNANCE	ACADEMIC EXCELLENCE	INFRASTRUC- TURE & LIVING EXPERIENCE	PERSONALITY & LEADERSHIP DEVELOPMENT	CAREER PROGRESSION & PLACEMENT	OBJECTIVE SCORE	PERCEPTUAL SCORE	OVERALL'SCORE
	2020			240	270	180	210	300	1,200	800	2,000
<b>V</b>	81	75	KOVAI KALAIMAGAL COLLEGE OF ARTS & SCIENCE, COIMBATORE	163.7	116.2	145.6	114.7	169.5	709.7	198.6	908.3
1	82	92	SCHOOL OF BUSINESS, GALGOTIAS UNIVERSITY, GREATER NOIDA	71.5	141.5	102.6	88.1	179.1	582.8	325.0	907.8
<b>•</b>	83	80	SRI KANYAKA PARAMESHWARI ARTS & SCIENCE COLLEGE FOR WOMEN, CHENNAI	145.5	114.3	111.5	146.9	186.8	705.0	202.3	907.3
<b>1</b>	84	89	AMITY BUSINESS SCHOOL, GWALIOR	105.8	103.3	131.2	139.6	180.1	660.0	246.5	906.5
Ψ	85	77	DAV COLLEGE, ABOHAR, PUNJAB	170.3	155.2	135.6	123.0	95.0	679.1	226.3	905.4
<b>^</b>	86	90	AXIS INSTITUTE OF HIGHER EDUCATION, KANPUR	114.1	117.9	122.9	119.0	199.2	673.1	224.4	897.5
<b>↑</b>	87	88	NALLAMUTHU GOUNDER MAHALINGAM COLLEGE, COIMBATORE	181.0	118.0	123.0	79.1	198.6	699.7	196.7	896.4
Ψ .	88	84	UTTARANCHAL INSTITUTE OF MANAGEMENT, DEHRADUN	111.5	110.8	121.3	98.1	175.0	616.7	272.1	8.888
-	89	NP	V.O. CHIDAMBARAM COLLEGE, THOOTHUKUDI, TAMIL NADU	200.3	118.2	132.6	133.1	150.0	734.2	142.9	877.1
Ψ	90	83	DON BOSCO COLLEGE, PANJIM	150.7	106.8	100.9	93.7	146.5	598.6	274.4	873.0
1	91	100	RATHINAM COLLEGE OF ARTS & SCIENCE, COIMBATORE	136.4	183.9	142.1	152.8	198.4	813.6	49.8	863.4
-	92	NP	SCHOOL OF MANAGEMENT STUDIES, REVA UNIVERSITY, BENGALURU	101.1	200.2	130.7	105.1	156.4	693.5	165.2	858.7
<b>↑</b>	93	94	INDIRA COLLEGE OF COMMERCE & SCIENCE, PUNE	158.7	117.3	63.7	70.1	149.1	558.9	285.6	844.5
-	94	NP	AMITY BUSINESS SCHOOL, AMITY UNIVERSITY, LUCKNOW	138.3	211.7	125.5	61.8	4.0	541.3	302.6	843.9
<b>↑</b>	95	97	DEVKI DEVI JAIN MEMORIAL COLLEGE FOR WOMEN, LUDHIANA	159.8	57.2	88.3	114.3	91.1	510.7	327.5	838.2
<b>↑</b>	96	118	DG VAISHNAV COLLEGE, CHENNAI	123.6	100.0	100.2	74.3	196.0	594.1	241.5	835.6
-	97	NP	INDIAN ACADEMY DEGREE COLLEGE (AUTONOMOUS), BENGALURU	170.1	114.8	110.3	78.0	126.2	599.4	234.7	834.1
Ψ	98	95	MMK AND SDM MAHILA MAHA VIDYALAYA, MYSURU	134.9	111.5	99.5	100.1	172.6	618.6	194.9	813.5
<b>↑</b>	99	102	SCHOOL OF MANAGEMENT & COMMERCE, SANSKRITI UNIVERSITY, MATHURA	120.1	185.8	142.9	141.4	190.5	780.7	28.2	808.9
Ψ	100	98	HINDUSTAN COLLEGE OF ARTS & SCIENCE, CHENNAI	146.5	115.6	107.2	98.5	147.5	615.3	191.2	806.5
1	101	110	ICFAI UNIVERSITY MEGHALAYA, TURA	109.6	75.8	90.8	93.9	164.7	534.8	268.1	802.9
-	102	NP	ICFAI UNIVERSITY, NAGALAND, DIMAPUR	99.3	118.7	123.7	181.6	103.5	626.8	174.5	801.3
<b>•</b> ]	103	101	CAUVERY COLLEGE, VIRAJPET, KARNATAKA	150.0	92.3	124.2	86.9	146.7	600.1	187.5	787.6
-	104	NP	SCHOOL OF MANAGEMENT & COMMERCE, POORNIMA UNIVERSITY, JAIPUR	98.5	109.9	116.3	88.6	122.2	535.5	245.0	780.5
-	105	NP	SIR PARASHURAMBHAU COLLEGE, PUNE	149.7	57.4	103.3	69.4	200.2	580.0	200.2	780.2
-	106	NP	BHAKTAVATSALAM MEMORIAL COLLEGE FOR WOMEN, CHENNAI	145.2	118.7	86.0	60.7	173.1	583.7	193.1	776.8
Ψ	107	103	MM INSTITUTE OF MANAGEMENT, AMBALA	138.0	92.6	125.0	82.1	130.6	568.3	206.7	775.0
-	108	111	IBMR BUSINESS SCHOOL, GURUGRAM	88.6	128.1	99.1	156.3	150.6	622.7	145.5	768.2
-	109	NP	BARODA INSTITUTE OF MANAGEMENT STUDIES, VADODARA	88.7	78.7	92.2	114.3	152.9	526.8	228.6	755.4
<b>V</b>	110	106	SRI KRISHNA ARTS & SCIENCE COLLEGE, COIMBATORE	138.2	123.3	118.8	90.5	144.3	615.1	136.0	751.1
-	111	NP	DELHI METROPOLITAN EDUCATION, NOIDA	111.5	140.6	68.8	131.2	196.1	648.2	96.7	744.9
-	112	NP	ACHARYA INSTITUTE OF GRADUATE STUDIES, BENGALURU	144.9	92.2	82.6	86.9	193.1	599.7	145.0	744.7
<b>4</b>	113	104	PARUL INSTITUTE OF BUSINESS ADMINISTRATION, VADODARA	85.8	93.2	97.1	70.5	134.7	481.3	254.5	735.8
<b>Ψ</b>	114	107	BISHOP HEBER COLLEGE, TIRUCHIRAPPALLI, TAMIL NADU	144.4	109.3	100.2	63.2	99.1	516.2	218.2	734.4
-	115	NP	JIS COLLEGE OF ENGINEERING, KALYANI, WEST BENGAL	170.7	112.0	143.8	169.8	137.8	734.1	0.0	734.1
-	116	NP	BHARATA MATA COLLEGE, ERNAKULAM	139.4	85.8	92.2	61.4	136.7	515.5	207.4	722.9
-	117	NP	ROYAL SCHOOL OF BUSINESS, GUWAHATI	99.7	143.6	137.2	88.0	127.1	595.6	118.8	714.4
-	118	NP	LOYOLA ACADEMY, SECUNDERABAD	177.5	31.0	126.7	19.1	157.8	512.1	199.7	711.8
-	119	NP	MAHESHWARI COLLEGE OF COMMERCE & ARTS, JAIPUR	121.7	167.5	72.8	157.6	192.1	711.7	0.0	711.7
-	120	NP	DEPARTMENT OF MANAGEMENT STUDIES, MAHARISHI MARKANDESHWAR UNIVERSITY, AMBALA	129.6	67.6	148.9	131.4	103.1	580.6	130.0	710.6



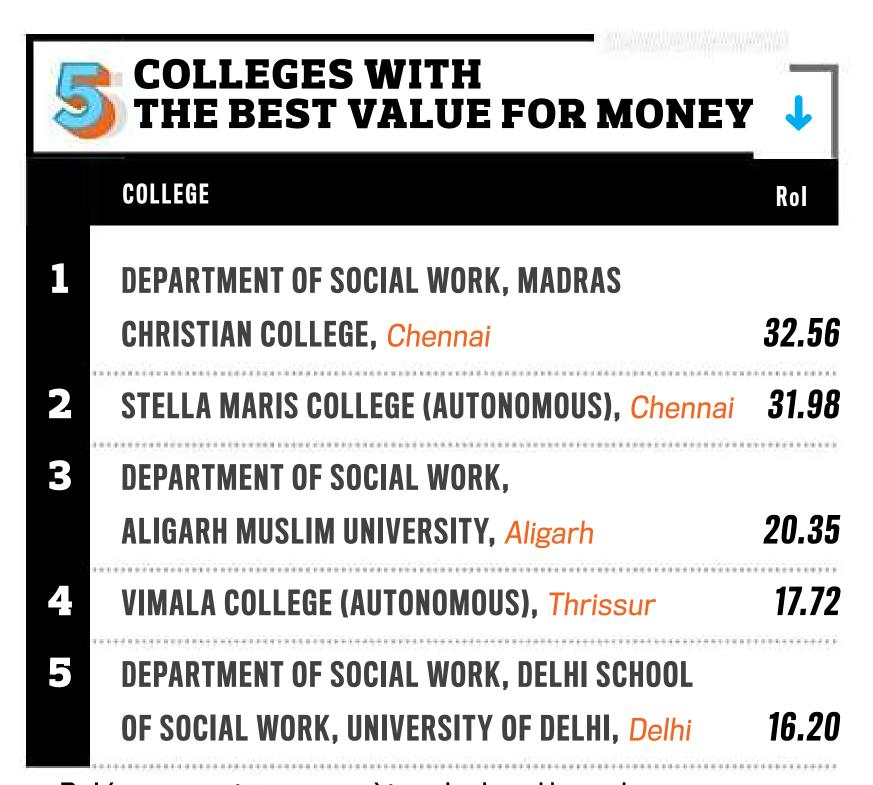
OVED	OVEDALI	OOLLEGE AND OLLY	INTAKE	ACADEMIO	INFRASTRUC-	DEDCOMALITY	CADEED	UD IEUTIVE	DEDOCUTIVAL	OVEDAL
OVER- ALL RANK 2020	OVERALL Rank 2019	COLLEGE AND CITY	QUALITY & GOVERNANCE	ACADEMIC EXCELLENCE	TURE & LIVING EXPERIENCE	PERSONALITY & LEADERSHIP DEVELOPMENT	CAREER PROGRESSION & PLACEMENT	OBJECTIVE SCORE	PERCEPTUAL SCORE	OVERALI SCORE
2020			210	270	240	180	300	1,200	800	2,000
41	38	PARUL INSTITUTE OF COMPUTER APPLICATION, VADODARA	102.2	161.5	155.1	129.5	184.7	733.0	417.2	1,150.2
42	39	PRESTIGE INSTITUTE OF MANAGEMENT, DEWAS, MP	137.8	183.3	172.6	141.2	201.3	836.2	311.3	1,147.
43	40	SCHOOL OF COMPUTER & SYSTEMS SCIENCES, JAIPUR NATIONAL UNIVERSITY, JAIPUR	122.4	179.6	189.1	134.3	220.0	845.4	301.5	1,146.
44	43	POST GRADUATE GOVT COLLEGE FOR GIRLS, CHANDIGARH	130.4	155.4	156.9	117.3	195.8	755.8	382.6	1,138.
45	NP	MOP VAISHNAV COLL. FOR WOMEN (AUTONOMOUS), CHENNAI	152.3	138.1	136.0	147.8	207.3	781.5	334.0	1,115.
46	44	DR S.N.S. RAJALAKSHMI COLL. OF ARTS & SCIENCE, COIMBATORE	147.7	178.6	182.6	121.8	147.4	778.1	322.4	1,100.
47	45	SRI KRISHNA ARTS & SCIENCE COLLEGE, COIMBATORE	144.9	178.4	202.3	134.6	195.5	855.7	225.4	1,081
48	42	BISHOP HEBER COLL. (AUTONOMOUS), TIRUCHIRAPPALLI, TN	133.2	133.3	139.6	53.7	141.7	601.5	459.3	1,060
49	50	INSTITUTE OF ENGINEERING & TECHNOLOGY, GLAUNIVERSITY, MATHURA	120.8	168.9	200.5	106.2	187.3	783.7	270.6	1,054
50	NP	CHANDIGARH UNIVERSITY-UNIVERSITY INSTITUTE OF COMPUTING, MOHALI	135.3	189.3	183.4	140.4	210.9	859.3	193.9	1,053.
51	46	SACRED HEART COLLEGE (AUTONOMOUS), TIRUPATTUR, TN	148.6	151.0	180.2	105.1	187.7	772.6	279.7	1,052.
52	47	GURU NANAK COLLEGE (AUTONOMOUS), CHENNAI	148.9	168.2	164.1	104.9	204.8	790.9	255.4	1,046
53	49	B.B.K. DAV COLLEGE FOR WOMEN, AMRITSAR	142.3	142.8	105.6	80.1	205.7	676.5	368.8	1,045
54	NP	STANI MEMORIAL PG COLLEGE, JAIPUR	133.0	171.1	176.1	127.6	209.1	816.9	220.8	1,037
55	48	CHITKARA UNIV. INST. OF ENGINEERING & TECH, PATIALA	101.5	215.8	200.1	136.2	135.2	788.8	244.4	1,033
56	51	DAV COLLEGE, ABOHAR, PUNJAB	141.2	197.1	163.6	126.7	150.0	778.6	247.1	1,025
57	53	ST WILFREDS PG COLLEGE, JAIPUR	116.8	192.4	173.2	130.9	201.3	814.6	206.7	1,021
58	52	KOVAI KALAIMAGAL COLL. OF ARTS & SCIENCE, COIMBATORE	140.4	156.6	193.6	152.5	190.3	833.4	187.3	1,020
59	NP	PUNJAB COLLEGE OF TECHNICAL EDUCATION, LUDHIANA	116.3	155.2	166.4	135.2	177.8	750.9	265.8	1,016
60	59	DEPT OF COMPUTER APPL., ICFAI UNIV. SIKKIM, GANGTOK	130.4	167.0	166.7	138.1	181.0	783.2	147.5	930.
61	NP	THE BHOPAL SCHOOL OF SOCIAL SCIENCES, BHOPAL	149.8	148.7	132.8	79.6	176.7	687.6	241.5	929.
62	66	SURANA COLLEGE, BENGALURU	139.6	155.6	125.5	91.3	192.1	704.1	224.9	929.
63	NP	SCHOOL OF COMPUTER SCIENCE & ENGINEERING, POORNIMA UNIVERSITY, JAIPUR	118.7	202.8	176.8	101.1	193.3	792.7	125.3	918.
64	61	N.V. PATEL COLL. OF PURE & APPLIED SCIENCES, VALLABH VIDYANAGAR, GUJARAT	152.0	158.3	182.9	130.2	146.8	770.2	146.8	917.
65	57	SRI KANYAKA PARAMESWARI ARTS & SCIENCE COLLEGE FOR WOMEN, CHENNAI	136.9	160.8	129.6	151.2	192.8	771.3	139.6	910.
66	56	UTTARANCHAL INSTITUTE OF MANAGEMENT, DEHRADUN	96.1	152.7	176.7	121.8	224.8	772.1	137.8	909.
67	55	KONGU ARTS & SCIENCE COLLEGE (AUTONOMOUS), ERODE	132.6	151.0	174.0	126.3	172.4	756.3	141.7	898.
68	62	ST XAVIER'S COLLEGE, MAPUSA	111.5	123.4	116.3	92.0	201.0	644.2	245.2	889.
69	74	RATHINAM COLLEGE OF ARTS & SCIENCE, COIMBATORE	102.3	180.1	178.1	138.6	187.5	786.6	102.0	888.
70	60	MUTHAYAMMAL COLL. OF ARTS & SCIENCE, NAMAKKAL, TN	136.3	179.7	162.5	95.4	179.4	753.3	132.5	885.
71	58	T. JOHN COLLEGE, BENGALURU	118.2	174.5	191.3	131.4	164.5	779.9	101.2	881.
72	64	NALLAMUTHU GOUNDER MAHALINGAM COLL., COIMBATORE	157.1	166.0	153.0	99.5	197.3	772.9	99.1	872.
73	65	INDIRA COLLEGE OF COMMERCE & SCIENCE, PUNE	103.7	158.1	77.9	58.9	173.2	571.8	286.8	858.
74	76	ROSARY COLLEGE OF ARTS & SCIENCE, SALCETE, GOA	143.0	145.5	126.9	127.8	179.6	722.8	115.8	838.
75	68	DAV COLLEGE FOR WOMEN, FEROZEPUR	118.3	146.8	124.8	73.5	177.4	640.8	189.3	830
76	67	GOBI ARTS & SCIENCE COLLEGE (AUTONOMOUS), ERODE, TN	146.0	185.1	163.1	86.7	182.6	763.5	56.5	820.
77	84	PODDAR INTERNATIONAL COLLEGE, JAIPUR	124.0	183.8	168.7	146.4	154.3	777.2	41.6	818.
78	NP	AXIS INSTITUTE OF HIGHER EDUCATION, KANPUR	101.9	116.8	160.8	83.2	193.8	656.5	160.2	816.
79	77	DAV CENTENARY COLLEGE, FARIDABAD	129.6	144.0	45.0	57.8	187.3	563.7	251.3	815.
80	83	SHRIMATHI DEVKUNVAR NANALAL BHATT VAISHNAV	160.6	143.4	141.0	135.6	198.7	779.3	31.8	811.
00	UU	COLLEGE FOR WOMEN, CHENNAL	100.0	170.4	141.0	เกฎเป	130.7	113.0	31.0	U11.



Colleges whose first batch graduated out in or after 2000 were considered

	COLLEGE ENTIRE	EE FOR THE COURSE (₹)
1	TIRPUDE COLLEGE OF SOCIAL WORK, Nagpur	9,390
2	VIMALA COLLEGE (AUTONOMOUS), Thrissur	9,600
3	STELLA MARIS COLLEGE (AUTONOMOUS), Chennai	10,320
4	DEPARTMENT OF SOCIAL WORK, MADRAS CHRISTIAN COLLEGE, Chennai	10,751
5	DEPARTMENT OF SOCIAL WORK, DELHI SCHOOL OF SOCIAL WORK, UNIVERSITY OF	*************
	DELHI, New Delhi	27,78

Note: Course fees include tuition and other fees

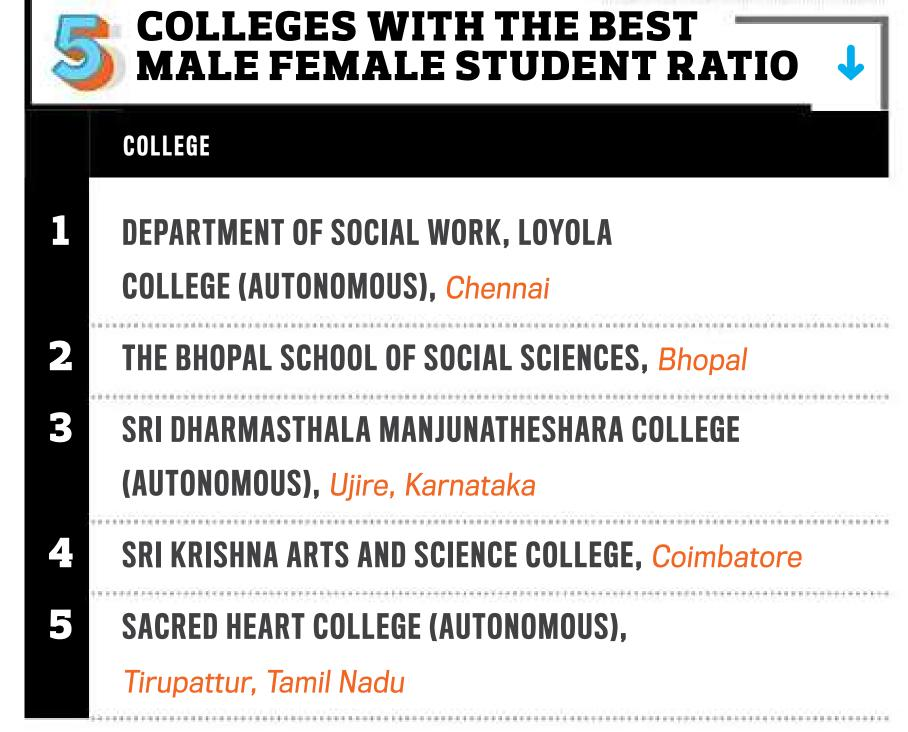


Rol (return on investment) is calculated based on the average annual placement salary/ fee for entire course

> **Average** course fee of the top 10 colleges

Average annual starting salary of students graduating from the top 10

**₹54,266** 



does is help overcome the drudgery of a classroom. It helps that 24 credits across two years are devoted to field work, with each student putting in 900 hours.

TISS is adapting to the changes that COVID-19 has brought to education worldwide. Apart from online teaching and admissions, Shubhada Maitra, the dean of School of Social Work, said that there will be "a reorganisation of fieldwork and research" and also "engagement with socioeconomic issues related to COVID-19".





→ SOCIAL WORK

, addition	OVER- ALL RANK 2020	OVERALL RANK 2019	COLLEGE AND CITY	INTAKE QUALITY & Governance	ACADEMIC EXCELLENCE	INFRASTRUC- TURE & LIVING EXPERIENCE	PERSONALITY & LEADERSHIP DEVELOPMENT	CAREER PROGRESSION & PLACEMENT	OBJECTIVE SCORE	PERCEPTUAL SCORE	OVERALL SCORE
	2020			180	270	210	240	300	1,200	800	2,000
$\leftrightarrow$	1	1	TATA INSTITUTE OF SOCIAL SCIENCES, MUMBAI	152.0	223.2	161.8	198.8	247.3	983.1	793.9	1,777.0
1	2	3	RAJAGIRI COLLEGE OF SOCIAL SCIENCES (AUTONOMOUS), KOCHI	138.4	198.1	174.7	174.3	251.1	936.6	776.3	1,712.9
Ψ	3	2	DEPARTMENT OF SOCIAL WORK, DELHI SCHOOL OF SOCIAL WORK, UNIVERSITY OF DELHI, DELHI	154.0	196.8	158.1	174.6	220.3	903.8	791.5	1,695.3
$\leftrightarrow$	4	4	MADRAS SCHOOL OF SOCIAL WORK, CHENNAI	111.7	164.1	134.2	188.7	226.7	825.4	744.6	1,570.0
$\leftrightarrow$	5	5	LOYOLA COLLEGE OF SOCIAL SCIENCES, THIRUVANANTHAPURAM	131.0	182.9	163.0	172.5	184.4	833.8	683.3	1,517.1
1	6	7	DEPARTMENT OF SOCIAL WORK, CHRIST (DEEMED TO BE UNIVERSITY), BENGALURU	115.1	155.5	172.4	143.8	201.4	788.2	624.2	1,412.4
<b>^</b>	7	8	DEPARTMENT OF SOCIAL WORK, MADRAS CHRISTIAN COLLEGE, CHENNAI	143.1	172.2	158.6	197.6	223.1	894.6	505.1	1,399.7
<b>^</b>	8	10	DEPARTMENT OF SOCIAL WORK, LOYOLA COLLEGE (AUTONOMOUS), CHENNAI	132.1	161.7	157.0	150.4	172.8	774.0	508.7	1,282.7
<b>^</b>	9	13	STELLA MARIS COLLEGE (AUTONOMOUS), CHENNAI	111.1	139.1	147.5	127.6	141.1	666.4	506.9	1,173.3
1	10	11	DEPARTMENT OF SOCIAL WORK, ALIGARH MUSLIM UNIVERSITY, ALIGARH	133.7	154.4	148.2	142.3	256.3	834.9	329.7	1,164.6
1	11	12	KRISTU JAYANTI COLLEGE, BENGALURU	107.2	176.5	186.9	172.1	241.4	884.1	279.6	1,163.7
<b>^</b>	12	16	SCHOOL OF SOCIAL WORK, ROSHNI NILAYA (AUTONOMOUS), MANGALURU	95.9	146.1	131.4	129.3	177.1	679.8	482.6	1,162.4
<b>^</b>	13	14	DEPARTMENT OF SOCIAL WORK, SCHOOL OF SOCIAL SCIENCES, CENTRAL UNIVERSITY OF RAJASTHAN, AJMER	98.2	178.1	156.8	94.7	141.8	669.6	465.2	1,134.8
1	14	15	UDAIPUR SCHOOL OF SOCIAL WORK, UDAIPUR	106.8	132.7	111.4	115.5	169.4	635.8	474.2	1,110.0
<b>^</b>	15	17	SACRED HEART COLLEGE (AUTONOMOUS), TIRUPATTUR, TAMIL NADU	116.1	156.3	154.7	150.4	169.9	747.4	339.8	1,087.2
1	16	20	MSW PROGRAM, PRASANNA SCHOOL OF PUBLIC HEALTH, MAHE, MANIPAL	114.5	194.7	169.1	148.5	112.7	739.5	319.2	1,058.7
1	17	19	ST ALOYSIUS COLLEGE (AUTONOMOUS), MANGALURU	95.5	139.5	148.7	116.9	115.0	615.6	345.9	961.5
-	18	NP	SRI RAMAKRISHNA MISSION VIDYALAYA COLLEGE OF ARTS & SCIENCE, COIMBATORE	74.7	135.2	122.6	133.5	89.2	555.2	403.4	958.6
<b>1</b>	19	21	AIMS INSTITUTES, BENGALURU	99.0	146.8	146.0	154.1	160.4	706.3	247.8	954.1
1	20	22	ST JOSEPH'S COLLEGE (AUTONOMOUS), BENGALURU	101.0	134.6	135.6	159.9	144.9	676.0	252.9	928.9
-	21	NP	THE BHOPAL SCHOOL OF SOCIAL SCIENCES, BHOPAL	79.6	142.7	156.5	116.2	107.3	602.3	274.8	877.1
<b>↑</b>	22	23	VIMALA COLLEGE (AUTONOMOUS), THRISSUR	111.4	140.2	133.1	111.4	144.1	640.2	219.7	859.9
-	23	NP	SRI RAMAKRISHNA COLLEGE OF ARTS & SCIENCE, COIMBATORE	99.6	153.7	156.4	136.7	128.7	675.1	180.5	855.6
$\leftrightarrow$	24	24	SRI DHARMASTHALA MANJUNATHESHWARA COLLEGE (AUTONOMOUS), UJIRE, KARNATAKA	98.3	118.6	157.8	113.0	115.2	602.9	198.3	801.2
1	25	30	SRI KRISHNA ARTS & SCIENCE COLLEGE, COIMBATORE	85.5	111.0	142.9	111.2	143.2	593.8	155.3	749.1
•	26	25	BHARATA MATA COLLEGE, KOCHI	84.3	141.5	131.4	119.5	166.9	643.6	103.8	747.4
<b>↑</b>	27	31	SHRIMATHI DEVKUNVAR NANALAL BHATT VAISHNAV COLLEGE FOR WOMEN, CHENNAI	97.3	99.5	131.1	93.6	114.0	535.5	131.9	667.4
Ψ	28	26	THE OXFORD COLLEGE OF ARTS, BENGALURU	83.5	139.1	128.3	141.0	114.3	606.2	54.1	660.3
-	29	NP	BISHOP HEBER COLLEGE (AUTONOMOUS), TIRUCHIRAPPALLI	82.9	140.2	149.1	119.2	109.4	600.8	55.3	656.1
•	30	28	HINDUSTAN COLLEGE OF ARTS & SCIENCE, CHENNAI	86.7	93.0	133.4	144.5	109.3	566.9	88.0	654.9
<b>y</b>	31	29	NALLAMUTHU GOUNDER MAHALINGAM COLLEGE, COIMBATORE	98.6	119.6	142.9	103.5	139.9	604.5	49.3	653.8
Ψ	32	27	PATRICIAN COLLEGE OF ARTS & SCIENCE, CHENNAI	81.1	111.5	122.8	120.5	146.7	582.6	69.9	652.5
-	33	NP	DON BOSCO COLLEGE, PANAJI	43.1	65.5	99.7	101.3	95.1	404.7	173.4	578.1
<b>4</b>	34	33	NAZARETH COLLEGE OF ARTS & SCIENCE, CHENNAI	80.6	107.1	119.8	128.3	113.6	549.4	0.0	549.4
	35	32	SHREE NARAYANA GURU COLLEGE, COIMBATORE	83.8	125.1	130.6	64.8	109.4	513.7	0.0	513.7





#### → FASHION DESIGN

A STATE OF THE PARTY OF	OVER- ALL RANK 2019	OVERALL Rank 2018	COLLEGE AND CITY	INTAKE QUALITY & GOVERNANCE	ACADEMIC EXCELLENCE	INFRASTRUC- TURE & LIVING EXPERIENCE	PERSONALITY & LEADERSHIP DEVELOPMENT	CAREER PROGRESSION & PLACEMENT	OBJECTIVE SCORE	PERCEPTUAL SCORE	OVERALL SCORE
	2013			180	300	180	240	300	1,200	800	2,000
$\leftrightarrow$	1	1	NATIONAL INSTITUTE OF FASHION TECHNOLOGY (NIFT), NEW DELHI	146.0	268.5	132.0	209.9	275.6	1,032.0	800.0	1,832.0
<b>^</b>	2	3	NATIONAL INSTITUTE OF FASHION TECHNOLOGY, BENGALURU	134.3	257.7	127.0	183.8	233.2	936.0	772.1	1,708.1
<b>↑</b>	3	4	NATIONAL INSTITUTE OF FASHION TECHNOLOGY, CHENNAI	120.3	220.7	131.1	162.0	217.2	851.3	725.2	1,576.5
<b>^</b>	4	6	NATIONAL INSTITUTE OF FASHION TECHNOLOGY, PATNA	126.5	222.0	147.8	164.5	262.3	923.1	649.0	1,572.1
<b>^</b>	5	9	NATIONAL INSTITUTE OF FASHION TECHNOLOGY, GANDHINAGAR	134.3	248.1	122.3	174.4	212.5	891.6	671.1	1,562.7
Ψ	6	5	NATIONAL INSTITUTE OF FASHION TECHNOLOGY, HYDERABAD	120.1	182.4	132.6	161.1	218.2	814.4	725.6	1,540.0
$\leftrightarrow$	7	7	PEARL ACADEMY, NEW DELHI	124.9	226.5	102.6	156.4	203.6	814.0	697.9	1,511.9
$\leftrightarrow$	8	8	NATIONAL INSTITUTE OF FASHION TECHNOLOGY, KOLKATA	122.5	223.7	99.7	153.9	202.6	802.4	694.1	1,496.5
<b>↑</b>	9	14	SYMBIOSIS INSTITUTE OF DESIGN, PUNE	114.1	195.9	118.2	177.4	213.8	819.4	631.0	1,450.4
<b>^</b>	10	11	PEARL ACADEMY, JAIPUR	107.8	217.0	118.0	153.3	210.7	806.8	625.3	1,432.1
<b>^</b>	11	12	AMITY SCHOOL OF FASHION TECHNOLOGY, NOIDA	101.6	168.6	109.3	132.3	232.6	744.4	545.3	1,289.7
<b>↑</b>	12	13	JD INSTITUTE OF FASHION TECHNOLOGY, BENGALURU	115.5	163.6	93.1	156.1	171.1	699.4	505.2	1,204.6
<b>^</b>	13	15	ARMY INSTITUTE OF FASHION & DESIGN, BENGALURU	112.4	144.4	112.4	120.9	216.3	706.4	497.7	1,204.1
<b>^</b>	14	16	PEARL ACADEMY, NOIDA	94.7	155.6	85.0	111.8	180.6	627.7	484.0	1,111.7
-	15	NP	MAHARSHI KARVE STREE SHIKSHAN SAMSTHA'S SCHOOL OF FASHION TECHNOLOGY, PUNE	107.7	156.1	112.6	135.7	188.1	700.2	289.0	989.2
-	16	NP	DEPARTMENT OF DESIGN, MANIPAL SCHOOL OF ARCHITECTURE & PLANNING, UDUP!	98.0	192.4	135.1	108.1	137.2	670.8	301.0	971.8
<b>^</b>	17	18	IMS DESIGN & INNOVATION ACADEMY, NOIDA	95.7	143.6	108.1	164.3	150.0	661.7	295.6	957.3
-	18	NP	ITM INSTITUTE OF DESIGN & MEDIA, MUMBAI	85.2	113.5	81.2	75.9	183.5	539.3	414.2	953.5
<b>↑</b>	19	21	NORTHERN INDIA INSTITUTE OF FASHION TECHNOLOGY, MOHALI	101.8	156.5	80.2	145.4	171.3	655.2	217.4	872.6
$\leftrightarrow$	20	20	FASHION & APPAREL DESIGN, T. JOHN COLLEGE, BENGALURU	109.0	127.7	99.1	153.6	167.7	657.1	207.8	864.9
1	21	22	AMITY SCHOOL OF FASHION TECHNOLOGY, LUCKNOW	101.5	145.8	122.6	97.7	155.0	622.6	196.7	819.3
<b>↑</b>	22	24	AXIS INSTITUTE OF FASHION TECHNOLOGY, KANPUR	79.1	152.9	118.7	118.2	145.2	614.1	204.9	819.0
<b>1</b>	23	25	THE OXFORD COLLEGE OF SCIENCE, BENGALURU	105.7	151.6	120.2	134.9	156.2	668.6	143.6	812.2
-	24	NP	VOGUE INSTITUTE OF ART & DESIGN, BENGALURU	75.8	163.7	129.8	124.1	128.2	621.6	189.2	810.8
Ψ	25	23	BBK DAV COLLEGE FOR WOMEN, AMRITSAR	104.1	107.1	102.3	153.5	135.6	602.6	187.3	789.9
•	26	19	NEHRU ARTS & SCIENCE COLLEGE, COIMBATORE	101.3	121.8	115.4	133.6	168.7	640.8	145.7	786.5
-	27	NP	WHISTLING WOODS INTERNATIONAL, MUMBAI	75.0	115.0	84.7	81.3	196.8	552.8	231.0	783.8
-	28	NP	RATHINAM COLLEGE OF ARTS & SCIENCE, COIMBATORE	104.6	127.6	115.8	151.5	216.3	715.8	65.8	781.6
$\leftrightarrow$	29	29	DR N.G.P. ARTS AND SCIENCE COLLEGE (AUTONOMOUS), COIMBATORE	102.0	102.3	100.0	80.1	176.8	561.2	214.2	775.4
Ψ	30	28	KANYA MAHA VIDYALAYA (AUTONOMOUS), JALANDHAR	106.0	118.5	101.3	147.0	126.9	599.7	174.2	773.9
•	31	27	DR S.N.S. RAJALAKSHMI COLLEGE OF ARTS & SCIENCE (AUTONOMOUS), COIMBATORE	104.9	120.7	120.9	113.1	158.0	617.6	145.0	762.6
•	32	26	SRI KRISHNA ARTS & SCIENCE COLLEGE (AUTONOMOUS), COIMBATORE	106.1	110.1	109.9	149.6	128.3	604.0	157.1	761.1
•	33	31	ACHARYA INSTITUTE OF GRADUATE STUDIES, BENGALURU	110.1	73.8	117.3	89.7	116.6	507.5	181.6	689.1
•	34	30	BISHOP APPASAMY COLLEGE OF ARTS & SCIENCE, COIMBATORE	85.5	127.9	79.4	95.7	120.0	508.5	0.0	508.5
<b>V</b>	35	32	SARDAR PATEL MAHAVIDYALAYA, CHANDRAPUR, MAHARASHTRA	90.3	71.3	56.3	13.3	118.9	350.1	0.0	350.1