1st Rank in MHRD Swachh Ranking 2019



Pherliphaleiti

4th Rank in MHRD Swachh Ranking 2018

| SWACHHATA BISEVA BUB BUB BUB BUB BUB BUB BUB BUB BUB BU |
|--|
| SWACHH CAMPUS RANKING 2018 |
| OF HIGHER EDUCATIONAL INSTITUTIONS |
| The Sri Krishna Arts & Science College, Coimbatore has been ranked |
| Fourth amongst the cleanest Higher Educational Institutions in the |
| Country in the category <u>College (Residential)</u> and was |
| awarded on 1st October, 2018 at Hotel The Ashok, New Delhi. |
| Shri R. Subrahmanyam Secretary (Higher Education, MHRD) Secretary (Higher Education, MHRD) |
| एक कदम खच्छता की ओर |

Pherluphaleiti

22nd Rank in NIRF 2017



Pherliphalail

Dr. P. Baby Shakila, M.Sc., M.Phil., Ph.D., M.Ed., MBA. Principal, Sri Krishna Arts and Science College. Autonomous Kuniamuthur, Colmbatore - 641 008.

64th Rank in NIRF 2018



lighalit

Dr. P. Baby Shakila, M.Sc., M.Phil., Ph.D., M.Ed., MBA. Principal, Sri Krishna Arts and Science College. Autonomous Kuniamuthur, Coimbatore - 641 008.



Pherliphaluti

Dr. P. Baby Shakila, M.Sc., M.Phil., Ph.D., M.Ed., M6A. Principal, Sri Krishna Arts and Science College. Autonomous Kunlamuthur, Colmbatore - 641 008.

29th Rank in NIRF 2020



Pherleyshaleiti

Dr. P. Baby Shakila, M.Sc., M.Phil., Ph.D., M.Ed., MBA. Principal, Sri Krishna Arts and Science College. Autonomous Kuniamuthur, Colmbatore - 641 008.

Green Institutional Mentor Award 2020



Pherliphaleiti




Pherliphaleiti

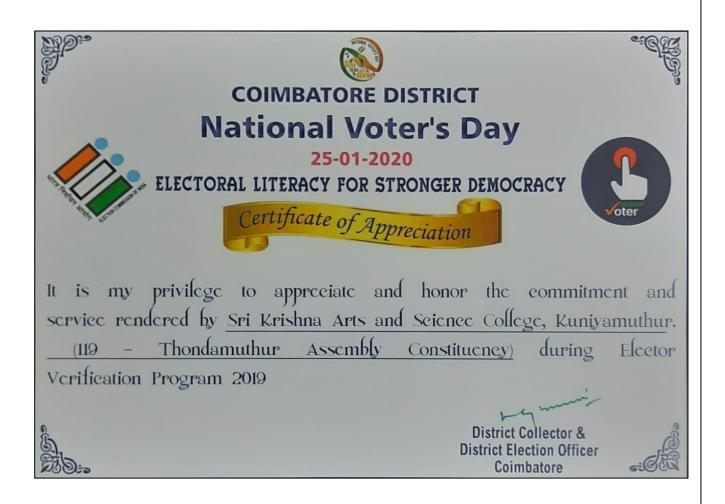
Best college Award in Tamil Nadu for Scientific Research Association for Economic and Finance (SRAEF) 2019



National Human Rights 2019 Commission, INDIA



Appreciation Certificate for the commitment and service by SKASC during Elector Verification Program 2019



herlighalus

Dr. P. Baby Shakila, M.Sc., M.Phil., Ph.D., M.Ed., MBA. Principal, Sri Krishna Arts and Science College. Autonomous Kuniamuthur, Coimbatore - 641 008.

Certificate of Social Entrepreneurship, Swachhta and Rural Engagement Cell (SES REC 2020)



ellephalech

Certificate of Swachhta Action Plan Institution (SAP) 2019



Pherliphaleiti

Dr. P. Baby Shakila, M.Sc., M.Phil., Ph.D., M.Ed., MBA. Principal, Sri Krishna Arts and Science College. Autonomous Kunlamuthur, Colmbatore - 641 008.

Certificate of Member of National Rural Entrepreneurship Mission 2020



Certificate



This is to recognise Sri Krishna Arts and Science College, Coimbatore, Tamil Nadu as a Member of National Rural Entrepreneurship Mission. The Institution has constituted Rural Entrepreneurship Development Cell in their campus. This Institution has formed a Team consisting of Faculty Leaders for handling wings of 1.Training and Placement 2.Personality Development 3.Technology 4.Entrepreneurship and 5.Rural Engagement with the Mission of inculcating entrepreneurship among students.

> Dr. W G Prasanna Kumar Chairman Department of Higher Education, Ministry of Education Government of India

> > MoE/REDC/Tamil Nadu/Coimbatore/219

ellephalah

Certificate of Recognition for organizing FIT INDIA PRABHATPHERI 2020



herlighaleit





Helephaluti

Dr. P. Baby Shakila, M.Sc., M.Phil., Ph.D., M.Ed., MBA. Principal, Sri Krishna Arts and Science College. Autonomous Kuniamuthur, Coimbatore - 641 008.

Dr. K. Sambath Appreciation Certificate of SKASC for instrumental role as SPOC for the SWAYAM -NPTEL Local Chapter 2019



elephaleiti

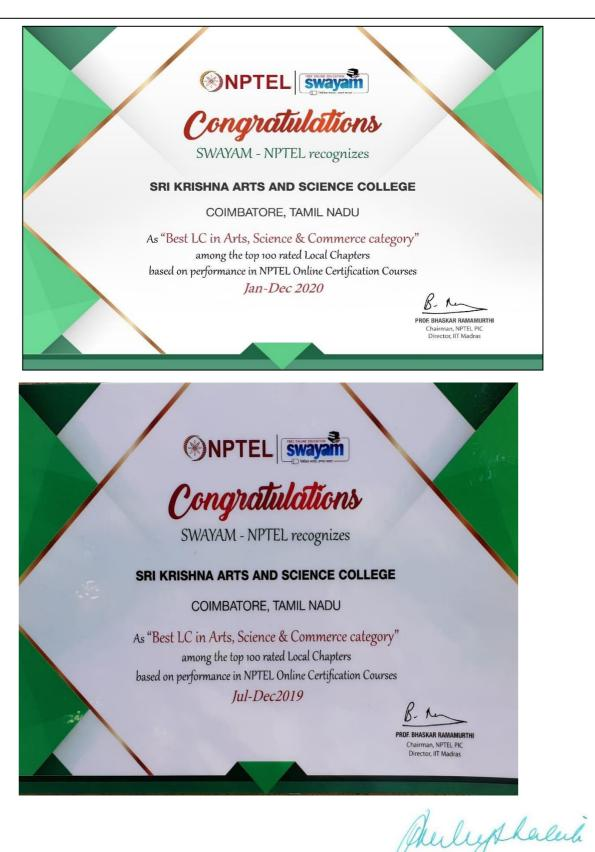
Dr. P. Baby Shakila, M.Sc., M.Phil., Ph.D., M.Ed., MBA. Principal, Sri Krishna Arts and Science College. Autonomous Kuniamuthur, Coimbatore - 641 008.



Le liethalech

Dr. P. Baby Shakila, M.Sc., M.Phil., Ph.D., M.Ed., MBA. Principal, Sri Krishna Arts and Science College. Autonomous Kuniamuthur, Coimbatore - 641 008.

Best LC in Arts, Science and Commerce Category among the top 100 rated Local Chapters 2020




Dr. P. Baby Shakila, M.Sc., M.Phil., Ph.D., M.Ed., MBA. Principal, Sri Krishna Arts and Science College.

Autonomous Kuniamuthur, Coimbatore - 641 008.



Pherleyshalui

Dr. P. Baby Shakila, M.Sc., M.Phil., Ph.D., M.Ed., MBA. Principal, Sri Krishna Arts and Science College. Autonomous Kuniamuthur, Coimbatore - 641 008.



Pherliphaleiti



Pherliphaleiti



Herlighalut



Certificate of Appreciation to Dr.K. Sambath in appreciation for fostering the ecosystem bridging government, Academia and Industry

Ruliphaleili

Dr. P. Baby Shakila, M.Sc., M. Phill, Ph.D., M.Ed., MBA. Principal, Sri Krishna Arts and Science College. Autonomous Kuniamuthur, Coimbatore - 641 008.

Certificate of Appreciation to Dr.S. Swarnalatha- BEST Service rendered for YRC Program Officer-SKASC 2019 - 2020

Indian Red Cross Society COIMBATORE DISTRICT BRANCH Certificate of Appreciation This is to acknowledge and recognize the service rendered by Dr. S. Swarnalatha, Youth Red Cross Program Officer, Sri Krishna Arts and Science College, Coimbatore for the active participation in Youth Red Cross Activities for the year 2019-2020. Third. K. RAJAMANI LA.S. Dr. NANDINI RANGASWAMY 7th March 2020 President / District Colle Chairperson

Pherliphaleiti

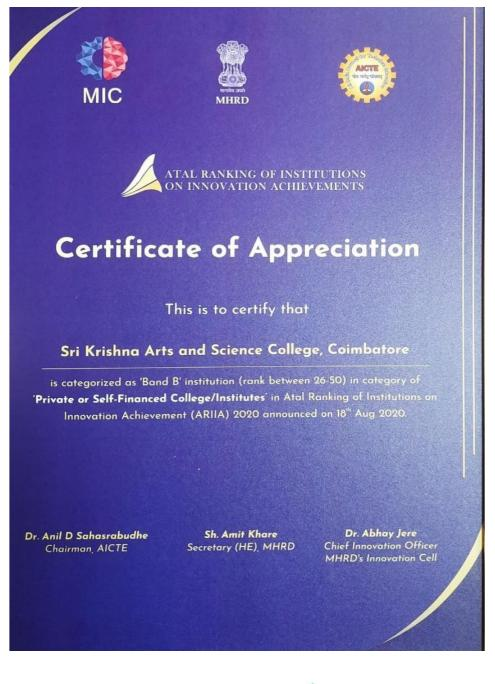
Certificate of IIC from MHRD 2018



Secretary, MHRD

thelighaleit

Certificate of Appreciation ATAL Ranking of Institutions on Innovation Achievements 2020



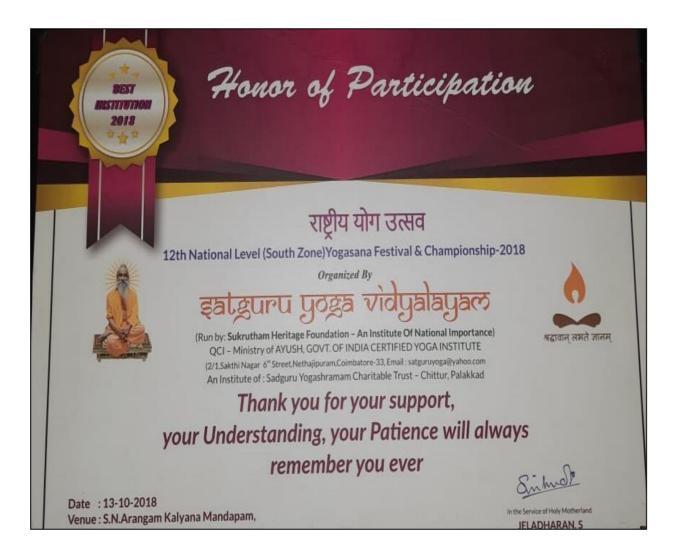
Pherliphaleiti

Certificate of appreciation from ITC Ltd. Paper Board and speciality paper division for WOW (Wellbeing out of Waste) 2014-2015



Herlighaleit

Certificate of Honour of Participation towards 12th National Level (South zone) Yoga Sana Festival and Championship 2018



Pherliphaleiti

Dr. P. Baby Shakila, M.Sc., M.Phil., Ph.D., M.Ed., MBA. Principal, Sri Krishna Arts and Science College. Autonomous Kuniamuthur, Coimbatore - 641 008.



Appreciation certificate for co-ordination for the elector verification programme. Electoral Literacy for stronger Democracy (2019)

Herlighalit

Dr. P. Baby Shakila, M.Sc., M.Phill, Ph.D., M.Ed., MBA. Principal, Sri Krishna Arts and Science College. Autonomous Kuniamuthur, Coimbatore - 641 008.



Ruliphaluti

Dr. P. Baby Shakila, M.Sc., M.Phil., Ph.D., M.Ed., MBA. Principal, Sri Krishna Arts and Science College. Autonomous Kuniamuthur, Coimbatore - 641 008.



Pherliphaluk

Dr. P. Baby Shakila, M.Sc., M.Phil., Ph.D., M.Ed., MBA. Principal, Sri Krishna Arts and Science College. Autonomous Kuniamuthur, Colmbatore - 641 008.



Relighalit

Dr. P. Baby Shakila, M.Sc., M.Phil., Ph.D., M.Ed., MBA. Principal, Sri Krishna Arts and Science College. Autonomous Kuniamuthur, Colmbatore - 641 008.



Pherleykaluk

Pride Certification -Certification of Appreciation, Rotaract club of Coimbatore 2015-2016

Be a gift to the world Rotaract DISTRICT ROTARACT COUNCIL 2015-16 ROTARY INTERNATIONAL DISTRICT 3230 ered by Certification of Appreciation This is to certify that you has been a part of the organising committee of "PRIDE" – ANNUAL DISTRICT ROTARACT CONFERENCE 15-16. The District Rotaract Council 15-16 would like to thank you for your support towards "PRIDE" as the member of organizing committee. We would like to appreciate your efforts and commitment towards delivering a very successful Annual District Rotaract Conference 15-16. We wish you all the best for your future endeavours in the Rotaract Movement. endeavours in the Rotaract Movement. Presented on the occasion of Annual District Rotaract Conference - "PRIDE", held at Kumara Rajah Muthiah Hall, Chettinad Vidhyashram School, R.A PURAM on the 19th, 20th & 21st February, 2016. Thanks for your valuable support. N.Vi Sth Towned RTR. PP. PHF. VINOTH S NAGARAJAN DISTRICT ROTARACT REPRESENTATIVE 15-16 RTR. PP. DHANAKODI PRIDE CONFERENCE CHAIRMAN

Pherliphaleiti

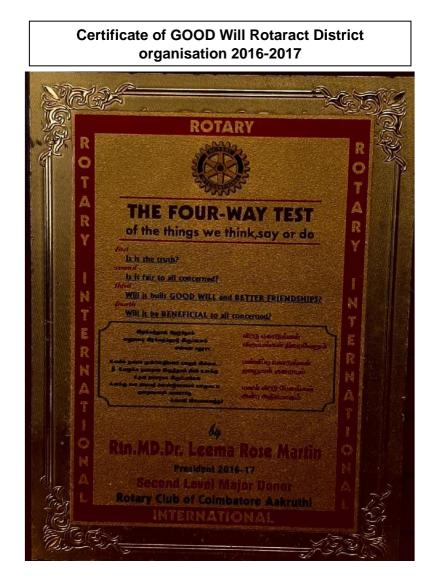
Dr. P. Baby Shakila, M.Sc., M.Phil., Ph.D., M.Ed., MBA. Principal, Sri Krishna Arts and Science College. Autonomous Kuniamuthur, Colmbatore - 641 008.

Society Awareness Program Best Survival Team Sri Krishna Arts and Science College 2015



Pherleyskaluti


Dr. P. Baby Shakila, M.Sc., M.Phill, Ph.D., M.Ed., MBA. Principal, Sri Krishna Arts and Science College. Autonomous Kuniamuthur, Coimbatore - 641 008.



Ruliphaleiti

Dr. P. Baby Shakila, M.Sc., M.Phil., Ph.D., M.Ed., MBA. Principal, Sri Krishna Arts and Science College. Autonomous Kuniamuthur, Coimbatore - 641 008.

Certificate of Rotaract District organisation 2016



Pherleyshaleiti

Dr. P. Baby Shakila, M.Sc., M.Phil., Ph.D., M.Ed., MBA. Principal, Sri Krishna Arts and Science College. Autonomous Kuniamuthur, Coimbatore - 641 008.



Relephaluti

Dr. P. Baby Shakila, M.Sc., M.Phil., Ph.D., M.Ed., MBA. Principal, Sri Krishna Arts and Science College. Autonomous Kuniamuthur, Coimbatore - 641 008.



Dangal Diwali 2.0 -International Project -Rotaract club of Coimbatore 2018

Pherleyshaleiti

Dr. P. Baby Shakila, M.Sc., M.Phil., Ph.D., M.Ed., MBA. Principal, Sri Krishna Arts and Science College. Autonomous Kunlamuthur, Coimbatore - 641 008.



Pherliphaleiti

Dr. P. Baby Shakila, M.Sc., M.Phil, Ph.D., M.Ed., MBA. Principal, Sri Krishna Arts and Science College. Autonomous Kuniamuthur, Coimbatore - 641 008.

Certificate of Appreciation -Super Active Status in the RotaryInternational District 2018-2019



Pherliphaleiti

Dr. P. Baby Shakila, M.Sc., M.Phil., Ph.D., M.Ed., MBA. Principal, Sri Krishna Arts and Science College. Autonomous Kuniamuthur, Coimbatore - 641 008.



Certificate of District Citation - Rotaract District organisation 2019-2020



Pherliphaleiti

Dr. P. Baby Shakila, M.Sc., M.Phil., Ph.D., M.Ed., MBA. Principal, Sri Krishna Arts and Science College. Autonomous Kuniamuthur, Coimbatore - 641 008.



Certification of Appreciation Individual Development programme 2019-2020



Kuliphalui

Dr. P. Baby Shakila, M.Sc., M.Phil., Ph.D., M.Ed., MBA. Principal, Sri Krishna Arts and Science College. Autonomous Kuniamuthur, Coimbatore - 641 008.

Kangal Neeye Kaatrum Neeye -Best Project - Rotaract District organisation 2019-2020



Ruliphalaiti

Dr. P. Baby Shakila, M.Sc., M.Phill, Ph.D., M.Ed., MBA. Principal, Sri Krishna Arts and Science College. Autonomous Kuniamuthur, Coimbatore - 641 008.



Pherliphalaiti

Dr. P. Baby Shakila, M.Sc., M.Phil., Ph.D., M.Ed., MBA. Principal, Sri Krishna Arts and Science College. Autonomous Kuniamuthur, Coimbatore - 641 008. Outstanding Membership growth -Rotaract District organisation 2019-2020



Pherleyshalit

Dr. P. Baby Shakila, M.Sc., M.Phil., Ph.D., M.Ed., MBA. Principal, Sri Krishna Arts and Science College. Autonomous Kuniamuthur, Coimbatore - 641 008.



Best Project -Kangal Neeye Kaatrum Neeye -Rotaract District organisation 2019-2020

Pherliphaleiti

Dr. P. Baby Shakila, M.Sc., M.Phil., Ph.D., M.Ed., MBA. Principal, Sri Krishna Arts and Science College. Autonomous Kuniamuthur, Coimbatore - 641 008.



Pherliphaleiti

Dr. P. Baby Shakila, M.Sc., M.Phil., Ph.D., M.Ed., MBA. Principal, Sri Krishna Arts and Science College. Autonomous Kuniamuthur, Coimbatore - 641 008.

Avantor Bridge 2018 Best College of the year in partnering to provide the best talent pool



Pherliphaleiti

Dr. P. Baby Shakila, M.Sc., M.Phil., Ph.D., M.Ed., MBA. Principal, Sri Krishna Arts and Science College. Autonomous Kuniamuthur, Coimbatore - 641 008.

OUT LOOK Magazine National Ranking 2019-2020



Pherleyshaluk

Dr. P. Baby Shakila, M.Sc., M.Phil., Ph.D., M.Ed., MBA. Principal, Sri Krishna Arts and Science College. Autonomous Kuniamuthur, Coimbatore - 641 008.

Screen shot - Ranking

Swachh Ranking





Mu liphali PRINCIPAL RI KRISHNA ARTS SCIENCE COLLEGE, KUNIAMUTHUR, COIMBATORE-041 008

NIRF Ranking



Juliphali PRINCIPAL SRI KRISHNA ARTS AND SCIENCE COLLEGE, KUNIAMUTHUK, COIMBATORE-OH 005.

ARIIA Ranking





SRI KRISHNA ARTS AND SCIENCE COLLEGE, KUNIAMUTHUK, COIMBATORE-OT 008.



SCIENCE / TOP 100 COLLEGES

| OLL | EGES | INTAKE | ACADEMIC | INFRASTRUC- Ture & Living Experience | PERSONALITY & LEADERSHIP DEVELOPMENT | CAREER PROGRESSIOI & PLACEMEN | OBJECTI SCORE | | EPTIJ. Core |
|--------------|---|--|--------------------------------------|--|--|-------------------------------------|------------------|-------|----------------|
| /ERA | | QUALITY & GOVERNANCE | EXCELLENCE | EAFLAND | 112.6 | 109.7 | 643.3 | 812 | 2.6 |
| RANI 2018 | | | 169.2 | 92.8 | 67.7 | 105.1 | 600.1 | 844 | 4.6 |
| 31 | SCHOOL OF SCIENCES, JAIN UNIVERSITY, BENGALURU | 159 | 144.6 | 97.1 | | 117.1 | 612.4 | | _ |
| 32 | POST GRADUATE GOVERNMENT COLLEGE FOR GIRLS, CHANDIGARH | 185.6 | 175 | 126.2 | 81.6 | 76.2 | 673.2 | + | _ |
| 33 | ST WILFRED'S PG COLLEGE, JAIPUR | 112.5 | 160.6 | 123.4 | 142.3 | 80.2 | 555.8 | 860 | _ |
| | ST TERESA'S COLLEGE (AUTONOMOUS), KOCHI | 170.7 | | 101.1 | 95.5 | | 626.9 | | _ |
| 34 | | 180 | 99 | 102.9 | 74.9 | 105.1 | | 172 | - |
| 35 | SOPHIA COLLEGE FOR WOMEN, MUMBAI | 186.1 | 157.9 | 92.5 | 11.1 | 92.1 | 556.2 | 839. | 9 |
| 36 | SHIVAJI COLLEGE. NEW DELHI | 150.7 | 143.2 | 113.4 | 60.8 | 109.3 | 553.2 | 841. | 9 |
| 37 | MEHR CHAND MAHAJAN DAY COLLEGE FOR WOMEN, CHANDIGARH | 157.5 | 112.2 | | 99.4 | 84.4 | 573.3 | 819, | 9 |
| 38 | DAV COLLEGE, CHANDIGARH | 156.4 | 124.5 | 108.6 | 113 | 81.4 | 618.6 | 762.6 | 6 |
| 39 | S.K. SOMAIYA DEGREE COLLEGE OF ARTS, SCIENCE & COMM., MUMBAI | 168 | 160.3 | 95.9 | 101.6 | 66.1 | 556.9 | 798.7 | 1 |
| 40 | MAHARANI LAKSHMI AMMANNI COLLEGE FOR WOMEN, BENGALURU | 129.4 | 146 | 113.8 | 81.6 | 85.9 | 566.6 | 787.9 | |
| 41 | THE OXFORD COLLEGE OF SCIENCE, BENGALURU | 174 | 154 | 71,1 | | 91.5 | 559.9 | 787.9 | - |
| 42 | RAMNARAIN RUIA COLLEGE (AUTONOMOUS). MUMBAI | 180.6 | 93.7 | 117.2 | 76.9 | 90 | 597 | 733.9 | |
| 43 | ST XAVIER'S COLLEGE, RANCHI | 155.3 | 140.2 | 124.4 | 87.1 | | - | | - |
| 4 | ST ALOYSIUS COLLEGE (AUTONOMOUS), MANGALURU | 169.6 | 119 | 95.6 | 109.7 | 86.9 | 580.8 | 743.9 | - |
| 5 | ST ANN'S COLLEGE FOR WOMEN (AUTONOMOUS), HYDERABAD | 152,1 | 170.4 | 116.7 | 116.3 | 72.5 | 628 | 639.3 | |
| 6 | ST JOSEPH'S COLLEGE (AUTONOMOUS), TIRUCHIRAPALLI | 119.5 | 156 | 117.3 | 92 | 107.6 | 592.4 | 650.9 | |
| 7 | SRI RAMAKRISHNA COLLEGE OF ARTS & SCIENCE, COMMATORE | 122.3 | 170.4 | 123.5 | 43.9 | 32 | 492.1 | 735.8 | |
| 8 | FACULTY OF SCIENCE, LIFE SCIENCE & WOMEN'S COLL., AMU, ALIGARH | | 151.6 | 121,9 | 51.5 | 61.4 | 517.8 | 688.6 | |
| 9 | M.S. RAMAIAH COLLEGE OF ARTS SCIENCE & COMMERCE, BENGALURU | 131.4 | 109.3 | 101.7 | 68.2 | 108.1 | 545.9 | 648.7 | |
| | VIVEKANANDA COLLEGE MADHYAMGRAM, KOLKATA | 158.6 | | 65.9 | 58.2 | 81.1 | 496.8 | 691 | |
| | RAMNIRANJAN JHUNJHUNWALA COLLEGE OF ARTS, SCIENCE & Commerce, Mumbai | 172.6 | 119 | | | | | 643.9 | |
| | M.G. SCIENCE INSTITUTE, AHMEDABAD | 162.1 | 159.4 | 83 | 61.8 | | 542.7 | _ | 1 |
| | SRI RAMAKRISHNA COLLEGE OF ARTS & SCIENCE, COIMBATORE | 140.6 | 145.6 | 123.7 | 103.9 | 98.6 | 612.4 | 557.7 | |
| | AYYA NADAR JANAKI AMMAL COLLEGE, SIVAKASI | 148.2 | 172.2 | 125.4 | 103.8 | 104.2 | 653.8 | 504.9 | |
| | ST JOSEPH'S DEGREE & PG COLLEGE, HYDERABAD | 151.5 | 72.6 | 100.5 | 118.2 | 61.6 | 504.4 | 635.2 | |
| | GURU NANAK COLLEGE (AUTONOMOUS), CHENNAI | 156.8 | 124.6 | 124.2 | 42.6 | 40.6 | 488.8 | 617.2 | - |
| - | SRI DHARMASTHALA MANJUNATHESHWARA COLL., UJIRE, KARNATAKA | 160.7 | 107.5 | 125 | 65.7 | 98.6 | 557.5 | 501.4 | 1 |
| | DR N.G.P. ARTS & SCIENCE COLLEGE (AUTONOMOUS), COIMBATORE | 103.6 | 146.8 | 113.7 | 95.3 | 98.4 | 557.8 | 465 | 1 |
| | SRI KRISHNA ARTS & SCIENCE COLLEGE, COMMATORE | 101.6 | 140.8 | 107.4 | 101.7 | 107.8 | 559.3 | 435.7 | |
| | GOVERNMENT SCIENCE COLLEGE, AHMEDABAD | 120 | 93.5 | 65.3 | | | 105.5 | 563.5 | |
| | NATIONAL COLLEGE (AUTONOMOUS), TIRUCHIRAPALLI | 162.2 | 164.4 | 124.8 | 57.1 | | | 398.8 | 9 |
| | PODDAR INTERNATIONAL COLLEGE, JAIPUR | 128.9 | 153,7 | 114.7 | | | | 370.5 | 9 |
| - | | | | 107.7 | | | | 325.1 | 9 |
| | | | | | | 98.8 5 | | | 8 |
| | BHARATA MATA COLLEGE , ERNAKULAM | 10540 2 million and 10 million and 415 | A DETECTOR OF THE OWNER OF THE OWNER | 118.9 | 89.7 | 51.6 5 | 54.8 | 279.3 | _ |
| | JANKI DEVI BAJAJ COLLEGE OF SCIENCE, WARDHA | 142.7 | 132.3 | 99.2 | 56.1 | 83 5 | 13.3 2 | 205.1 | 79 |



COMMERCE

CITYWISE TOP 3 Colleges

BENGALURU

PUNE

S. KRISTU JAYANTI COLLEGE 2. ST JOSEPH'S COLLEGE OF COMMERCE (AUTONOMOUS) **COMMERCE, CHRIST** 1. DEPARTMENT OF (AUTONOMOUS)

NESS WADIA COLLEGE

OF COMMERCE

ST MIRA'S COLLEGE

FOR GIRLS

CHENNAI

3. STELLA MARIS COLLEGE 2. MADRAS CHRISTIAN College 1. LOYOLA COLLEGE (AUTONOMOUS)

2. DR S.N.S. RAJALAKSHMI

SCIENCE (AUTONOMOUS)

3. DR R.V. ARTS & SCIENCE COLLEGE

COLLEGE OF ARTS &

1. SRI KRISHNA ARTS AND

COIMBATORE

SCIENCE COLLEGE

DELNI

3. LADY SHRI RAM COLLEGE 1. SHRI RAM COLLEGE OF 2. HINDU COLLEGE FOR WOMEN COMMERCE

2. AVADH GIRLS DEGREE

COLLEGE

3. RAMA PG COLLEGE

HYDERABAD

3. ST JOSEPH'S DEGREE AND 2. ST ANN'S COLLEGE FOR Women (Autonomous) 1. ST FRANCIS DEGREE College for women PG COLLEGE

GOSWAMI GANESH DUTTA SANATAN DHARMA COLLEGE

CHANDIGARN

GOVERNMENT COLLEGE

FOR GIRLS

3. DAV COLLEGE

2. POST GRADUATE

KOLKATA

COMMERCE & BUSINESS 1. GOENKA COLLEGE OF

2. J.D. BIRLA INSTITUTE **ADMINISTRATION**

2. SCHOOL OF BUSINESS **R** MANAGEMENT, JAIPUR

COLLEGE MANSAROVER

I. ST WILFRED'S PG

JAIPUR

SURENDRANATH COLLEGE **3. BARRACKPORE** RASTRAGURU

NATIONAL UNIVERSITY

3. STANI MEMORIAL

PG COLLEGE

MUMBAI

2. K.J. SOMAIYA COLLEGE **OF ARTS & COMMERCE 1.** MITHIBAI COLLEGE

I. H.L. COLLEGE OF AHMEDABAD

2. H.A. COLLEGE OF COMMERCE COMMERCE

CHELLARAM COLLEGE

3. KISHINCHAND

SHREE UMIYA K.V.C.
 Education trust

TOP 5 COLLEGES

IN PERSONALITY AND LEADERSHIP DEVELOPMENT

lp <mark>5</mark> COLLEGES

IN CAREER PROGRESSION AND PLACEMENT

LADY SHRI RAM COLLEGE FOR WOMEN

2 HINDU COLLEGE

Delhi

New Delhi

HINDU COLLEGE Delhi

SHRI RAM COLLEGE OF COMMERCE

3 LADY SHRI RAM COLLEGE FOR WOMEN Delhi

1. SYMBIOSIS COLLEGE OF

ARTS & COMMERCE

KIRORI MAL COLLEGE New Delh

Delhi

MITHIBAI COLLEGE Mumbai

SHRI RAM COLLEGE OF COMMERCE Delhi S AMITY COLLEGE OF COMMERCE AND FINANCE HANSRAJ COLLEGE Gurugram Delhi



RANK

1. ISABELLA THOBURN

LUCKNOW

DEGREE COLLEGE



IN INFRASTRUCTURE & LIVING EXPERIENCE TOP 5 COLLEGES

1 HINDU COLLEGE Delhi **2** DEPARTMENT OF COMMERCE, CHRIST

Bengaluru

3 SCHOOL OF BUSINESS & MANAGEMENT, Jaipur National University Jaipur

KRISTU JAYANTI COLLEGE (Autonomous)

Bengaluru

SHRI RAM COLLEGE OF COMMERCE Delhi

SRCC's alumni boasts a list full Mindful of the illustrious and economics, such as Ruc Jaitley to bigwigs in finance Sharma, chief global strategist at Morgan Stanley, and YES Bank CEO Rana Kapo of luminaries.

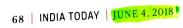
sor Simrit Kaur has in the past effort to ensure that the collegelegacy, SRCC principal Professix months made a concerted stays ahead of the curve iEresearch and academics. $\mathbb S$ are big data analytics, pul is introducing value-adde opt for. Some of the subject private partnership and rcourses that the students management.

64 | INDIA TODAY | JUNE 4, 2018



COMMERCE / TOP 100 COLLEGES

| GES | commerce / top 100 col | | | INFRASTRUC- TURE & LIVING | | IY AIP PROF ENT & PI | GRESSING ACEMENT | Process | eptu Joars | k mar Sir | UG | C RECOG | | |
|-----|---|-----------------------------------|------------------------|------------------------------|-------|----------------------------|---------------------|---------|---------------|--------------|-------------------|------------|-----------|-----------|
| | | INTAKE OUALITY & GOVERNANCE | ACADEMIC EXCELLENCE | EXPERIENCE | | | 136 | 592.9 | 789 | 3 1380 | | | | |
| L | NAME OF COLLEGE | GOVERNANCE | 133.9 | 67.5 | 94 | | 122.8 | 590.9 | 9 780 | | | 1 | - | |
| | ST FRANCIS DEGREE COLLEGE FOR WOMEN, HYDERABAD | 161.5 | 133.9 | 96.5 | 98.5 | | 111.5 | 534. | .7 823 | 3.6 1.35 | 82 | | | |
| | ST FRANCIS DEGREE COLLEGE FOR WOMEN, HIGERARD ISABELLA THOBURN DEGREE COLLEGE, LUCKNOW | 121.4 | 151.7 | 84.6 | | .4 | 118.7 | 584 | .8 77 | 11.1 1.3 | | Y | er | |
| | ST XAVIER'S COLLEGE, RANCHI | 163.2 | 130.8 | 8 101.5 | | | 143.6 | 565 | 5.5 78 | 04.0 | े जन्म | 1 | (- | |
| | ST XAVIER'S CULLEGE, KANCHI ETHIRAJ COLLEGE FOR WOMEN, CHENNAI | 133 | 130.8 | 78,7 | | | 129.9 | 58 | 39.7 7 | 10.1 | 20 20 <u>1</u> | | VE | 26 |
| | ETHIKAJ COLLEGE FOR WOMEN. CHENNA ST XAVIER'S COLLEGE (AUTONOMOUS), MUMBAI | 127.9 | 09.7 | 90.6 | .6 | 06.7 | 138.4 | 5 | 47.9 | 775.5 | 1.32.1 | | 1 | |
| | BHARATI COLLEGE, NEW DELHI | 162.8 | 103 | 59. | 3.1 | 06.9 | 112.2 | Ę | 591.7 | 730.1 | 1301 | | | |
| | NESS WADIA COLLEGE OF COMMERCE, PUNE | 139.7 | 137 | 73 | 3.9 | 110 | 101.5 | | 578.7 | 728.1 | No. | | | |
| - | BIRLA COLLEGE OF ARTS, COMMERCE & SCIENCE, KALYAN, MUMBAI | 157.8 | 140 | 98 | 8.5 | 124.8 | 93.4 | - | 517 | 787.2 | 124 | | | |
| | THE OXFORD COLLEGE OF BUSINESS MANAGEMENT, BENGALURU | 113.8 | .0 110 | | 98.8 | 70.4 | - | | 571.4 | 728.2 | - | | | 8 |
| | POST GRADUATE GOVERNMENT COLLEGE FOR GIRLS, CHANDIGARH | 144. | 14 | 10.3 | 82.1 | 93.9 | 96.9 | | 593.4 | | | | 1 | |
| | LAKSHMIBAI COLLEGE, DELHI | 150. | 1.9 | 47.0 | 81.3 | 96 | 120 | | 595.4 | | | | | 1 |
| | ST ANN'S COLLEGE FOR WOMEN (AUTONOMOUS), HYDERABAD | 156 | 6.0 | 38.9 | 108.1 | 99.3 | | 8.2 | - | | | | | 1 |
| | ST ANN'S CULLEGE FOR WOMEN (AUTONOMOUS), KOCHI | 16 | 00 | 90.0 | 72.6 | 76 | 13 | 32.1 | 560.5 | | | | 1 | 1 |
| | ST TERESA'S COLLEGE (AUTOROMOUS), ROOM | 14 | 49.0 | 130.2 | 81.4 | 53.9 | 9 | 92.2 | 456 | | 1.9 1.2 | - | 1 | .12 |
| | | 1 | 144 | 84.6 | 72.6 | 96.3 | 3 | 115.1 | 529 | 3.5 7 | 17.2 1 | 243_1 | - | |
| | DAV COLLEGE, CHANDIGARH Mehr Chand Mahajan dav College for Women, Chandigarh | | 127 | 118.5 | | 112. | | 131.6 | 5 | 75 8 | 663.4 | TEL. | - | |
| | MEHR CHAND MAHAJAN DAY COLLEGE FOR MENSITY, BENGALURU | 1 | 130.4 | 123.6 | 76.9 | 98. | | 116.1 | 5 | 525 | 666.6 | 151; | | |
| | SCHOOL OF COMMERCE STUDIES, JAIN UNIVERSITY, BENGALURU | | 137.1 | 96.3 | 77.3 | | | 122.3 | - 1 - | 517.7 | 670.3 | 133 | | |
| | ARYABHATTA COLLEGE, NEW DELHI | | 123.1 | 93.2 | 66.9 | | 2.2 | | Ť. | 538.7 | 643 | | Dro | gramm |
| | ST JOSEPH'S DEGREE & PG COLLEGE, HYDERABAD | | 113 | 122 | 105.4 | 8 | 81.1 | 117. | | | | | FIG | 9 |
| | PRESTIGE INSTITUTE OF MANAGEMENT, GWALIOR | | 165.3 | 131.7 | 59.4 | P | 84.7 | 88. | .2 | 529.3 | 640.5 | | - En(| gineering |
| | K.P.B. HINDUJA COLLEGE OF COMMERCE, MUMBAI | | | 99.8 | 68.9 | | 60.1 | 96 | 6.4 | 473.7 | 680.5 | 5 1,341 | | |
| | ST MIRA'S COLLEGE FOR GIRLS, PUNE | | 148.5 | | 74 | | 97.3 | Т | 7.5 | 522.2 | 617. | .9 1,145) | • Ma | anageme |
| | H.L. COLLEGE OF COMMERCE, AHMEDABAD | | 148.2 | 125.2 | | | 91.5 | 1 1 | 85.8 | 478.4 | 4 645 | 5.7 1111 | | |
| | M.S. RAMAIAH COLLEGE OF ARTS, SCIENCE & COMMERCE, BEN | NGALURU | 113.6 | 77.8 | 109.7 | -+- | | 1 | | 544 | - 50 | 65.4 1.733 | 0 | stact |
| ļ | M.S. RAMATAH COLLEGE OF MITC, COLLEGE (AUTONO) Maharani lakshmi ammanni women's college (autono) | MOUS), | 135.7 | 136.8 | 75.0 | .6 | 94.1 | | 102.5 | 544 | .1 30 | 65.4 1.723 | | ontact |
| 5 | RENGALURU | | | 89.9 | 65 | 9.2 | 57.5 | 1 | 93.6 | 43 | 1.8 6 | 542.6 1.08 | AS | SU Campu |
| 6 | INDIAN INSTITUTE OF MANAGEMENT & COMMERCE, HYDERABA | ίD | 127.6 | | | | 98.4 | 1 | 107.1 | 50 | 8.3 | 561.8 1.0 | G | urugram, |
| | GOVERNMENT DEGREE COLLEGE FOR WOMEN, HYDERABAD | | 127.7 | 108.5 | | 6.6 | | | - | | | 505.9 1 | - | SU Admi |
| 7 | SRI KRISHNA ARTS & SCIENCE COLLEGE, COMBATORE | | 106.6 | 133.2 | 2 9 | 98.1 | 109.5 | i | 108.5 | + | | | S | sheikh Sa |
| 8 | SRIKRISHNA ARTS & SOLENCE COLLECT, OF ARTS, SCIENCE, COMMERC | CE. MUMBAI | 133 | 101. | .8 | 74.3 | 74.1 | 1 | 74.6 | i i | 457.8 | | 1,101.4 | |
| 9 | S.K. SOMAIYA DEGREE CULL, OF ARTIS, SOLETCE | TH ALIGARN | | | n q | 76.6 | 47.5 | 6 | 38. | .2 | 454.5 | 601.7 | 1,031 | Toll Free |
| 0 | DEPARTMENT OF COMMERCE, ALIGARH MUSLIM UNIVERSIT | I Y, ALIUANN | | | | | | | 68 | | 356.9 | 666.4 | | Visit us |
| 1 | H.A. COLLEGE OF COMMERCE, AHMEDABAD | | 133.5 | | | 26.6 | 61. | | 1 | - 1 | | | 1 | VISIT US |
| 2 | DEV SAMAJ COLLEGE FOR WOMEN, FEROZEPUR | | 138. | .1 12 | 21.9 | 76.7 | 57 | 7.2 | 97 | 7.8 | 491.7 | | | Internat |
| | ROSARY COLLEGE OF COMMERCE & ARTS, GOA | | 142. | .6 11 | 06.6 | 59.6 | E | 62.1 | 9 | 99.5 | 470.4 | 4 453.1 | 1 923.5 | |
| 53 | | | 149 | | 123.3 | 106.8 | | 101.7 | 1, | 106.7 | 588 | 8 297. | 1.2 885.2 | |
| 64 | ST ALOYSIUS COLLEGE (AUTONOMOUS), MANGALURU | | ידו | ··· 2 ··· | 23.3 | 100.0 | | 101.7 | | 100.1 | 00. | | | |
| | DR S.N.S. RAJALAKSHMI COLLEGE OF ARTS & SCIENCE | | 10 | 07.8 1 | 130.3 | 103.4 | | 97.4 | 1. | 94.6 | 50 | 3.5 33 | 39.4 8723 | |





Apeei

India's 1st Ind Liberal Arts L

AP

N/VERS



HOTEL MANAGEMENT / TOP 30 COLLEGES

| | | | | MITERSE Here ity a | ICHNEM Envellen | PERSONALIT B LEADERSHI De Developmen | I UNL G | a rundmen | SCORE | E PERCEPTO Al score | |
|-----|----------------|---|-------|-----------------------|--------------------|--|---------|-----------|---------------|------------------------|-------|
| | OVER RAW | | | BUNEDBORG | 8 | 210 | 240 | 300 | 1,200 | 800 | 2 |
| | 201 | | | 180 | 270 | 174 | 159,4 | 262.3 | 956.9 | 797.6 | 1.75 |
| | 1 | INSTITUTE OF HOTEL MANAGEMENT, CATERING & NUTRITION DELMI), NEW DELM | (IHM | 140.2 | 221 | 152.5 | 149.7 | 282.7 | 909.4 | 751.9 | 1.64 |
| | 2 | WELCOMGROUP GRADUATE SCHOOL OF HOTEL ADMINISTRAT | TION. | 128.1 | 204.4 | | 128.1 | 234.1 | 800.8 | 767.9 | LSE |
| | 66 | INSTITUTE OF HOTEL MANAGEMENT, CATERING TECHNOLOGY | 8 | 133.8 | 53.1 | 151.7 | | 732.4 | 799.4 | 705.7 | |
| | 4 | INSTITUTE OF HOTEL MANAGEMENT & CATERING TECHNOLOG | Y. | 131.6 | 140.7 | 134 | 160.7 | | 766 | | 151 |
| | 5 | INSTITUTE OF HOTEL MANAGEMENT, CATERING TECHNOLOGY | 8 | 132.4 | 150.4 | 138.6 | 153.6 | 191 | | 720.3 | 1.48 |
| | 6 | APPLIED NUTRITION, HYDERABAD Banarsidas Chandiwala institute of hotel managemen | 17.8 | 124 | 187.5 | 120 | 173.2 | 209.3 | 814 | 670.2 | 1,48 |
| | 7 | CATERING TECHNOLOGY, NEW DELH Institute of hotel management, catering technology a | ND | 133.6 | 182.1 | 121.9 | 135.1 | 204.6 | 777.3 | 696 | 1.47. |
| | | APPLIED NUTRITION, CHENNAL Department of Hotel Management, Christ (Deemed to be | | 87.3 | 134.4 | 159.3 | 174.9 | 205.3 | 761.2 | 629 .9 | 1.39 |
| | 8 | UNIVERSITY), BENGAL 1990 Army Institute of Hotel Management & Catering Techno | LOGY | 110.9 | 142.7 | 128 | 186.4 | 216.4 | 784.4 | 588. 9 | 1.17 |
| | 9 | (AIHMCT), BENGA URU INSTITUTE OF HOTEL MANAGEMENT, CATERING TECHNOLOGY & | | 121.6 | 154 | 112.5 | 122.5 | 193.5 | 704.1 | 646 .3 | 1.05 |
| | 10 | APPLIED NUTRITION, LICKNOW Institute of hotel management, catering technology & | | 133.6 | 126.9 | 102.7 | 90.2 | 213.7 | 667 .1 | 639 .6 | 1:00 |
| | 11 | APPLIED NUTRITION, BHOMA INSTITUTE OF HOTEL MANAGEMENT, CATERING TECHNOLOGY & | | | | 79.9 | 128.8 | 143.3 | 578.5 | 655.1 | ~~~ |
| | | APPLIED NUTRITION, OWALIOR | | 125.6 | 100.9 | | 135.1 | 194 | 707.8 | 513.8 | |
| 1 | ⁰ 1 | FACULTY OF HOSPITALITY MANAGEMENT & CATERING TECHNOLO M.S. RAMAIAH UNIVERSITY OF APPLIED SCIENCES, BENGALURU | 01, | 117.4 | 125.3 | 136 | 1.001 | | | | |
| 1 | | CHOOL OF HOSPITALITY & TOURISM STUDIES, D.Y. PATIL Niversity, Nav: Numba: | l. | 18.5 | 124.8 | 118.6 | 163.9 | 183.7 | 679.5 | 532 .2 | |
| 15 | A | MITY SCHOOL OF HOSPITALITY, NORDA | n | 0.9 | 138.2 | 106.2 | 168.8 | 229.2 | 753.3 | 457 | 10 |
| 16 | INS | STITUTE OF HOTEL MANAGEMENT, GURDASPUR | l | 24 | 119.7 | 80.4 | 144.2 | 172.4 | 640.7 | 561.4 | |
| 17 | AIM | IS INSTITUTES, BENGALURU | m | 7.9 | 126.3 | 123.9 | 162 | 154.9 | 685 | 504.3 | 110 |
| 18 | AMI | TY SCHOOL OF HOSPITALITY, LUCKNOW | 10 | 2 | 123 | 126.9 | 152.8 | 199.3 | 704 | 448.4 | -52 |
| 19 | CHIT | KARA SCHOOL OF HOSPITALITY, RAJPURA | 118. | 6 | 112.7 | 120.6 | 138.1 | 144.7 | 634.7 | 493 .3 | 1 |
| 20 | SRMI | NSTITUTE OF HOTEL MANAGEMENT, CHENNAL | 121. | 8 | 03.8 | 115.5 | 157.5 | 105.1 | 603.7 | 464.5 | 18 |
| 21 | CHAND | DIGARH INSTITUTE OF HOTEL MANAGEMENT, CHANDIGARH | 102.3 | 1 | 107 | 52.1 | 122.4 | 177.9 | 561.7 | 494 .3 | 1 |
| 22 | SCHOO | L OF HOTEL MANAGEMENT & CATERING TECHNOLOGY, JAIPUR | 100.2 | I | 13.3 | 107.5 | 155.5 | 222.2 | 698.7 | 298 .7 | 1 |
| 23 | GURU N | ANAK INSTITUTE OF HOTEL MANAGEMENT, kolkata | 104.6 | K | 12.1 | 104.9 | 139.4 | 179.4 | 630.4 | 30 7.3 | 1 |
| 4 | DEPARTN | MENT OF HOTEL MANAGEMENT, T. JOHN COLLEGE, <mark>BENGALURU</mark> | 116 | n | 1.1 | 99.8 | 114.7 | 176.5 | 618.1 | 273.6 | 1) |
| ; | MMICT & | BM (HOTEL MANAGEMENT), AMBALA | 103.4 | 99 | .8 | 85.7 | 161.1 | 155.5 | 605.5 | 207.3 | 3 |
| | THE ICFAI | UNIVERSITY, SIKKIM | 108.5 | 115 | .6 | 144.6 | 17.7 | 86.6 | 573 | 197 | |
| 0 | RIENTAL S | SCHOOL OF HOTEL MANAGEMENT, WAYANAD | 116.8 | 106 | .2 1 | 00.3 1 | 45.6 | 180.4 | 649.3 | 71.4 | , J |
| | | HRI SHIVAJI MEMORIAL SOCIETY'S COLLEGE OF HOTEL NT & Catering Technology, pune | 112.4 | 121. | 5 1 | | | 202.2 | 709 | 0 | 3 |
| | | VAL INSTITUTE OF HOTEL MANAGEMENT, NEW DELHI | 117.5 | 129.0 | | | | | | 126.9 | 0.2 |
| SRI | KRISHNA | ARTS & SCIENCE COLLEGE (AUTONOMOUS), COIMBATORE | 113.2 | 82.4 | 12 | | | | 559.4 | 0 | EE/A |



BACHELOR OF COMPUTER APPLICATION / TOP 50 COLLEGES

| OVERALL Rank 2018 | NAME OF COLLEGE | INTAKE QUALITY A GOVERNANCE | ACADEMIC EXCELLENCE | INFRASTRUC- Ture & living Experience | PERSONALITY A LEADERSHIP DEVELOPMENT | CAREER PROGRESSION & PLACEMENT | OBJECTIVE SCORE | AL SCORE | \$0 |
|-------------------------|---|-----------------------------------|------------------------|--|--|--------------------------------------|--------------------|----------|---------------|
| 26 | ST MIRA'S COLLEGE FOR GIRLS, PUNE | 113 | 50.2 | 96 | 73.4 | 162.2 | 494,8 | 412.3 | 907 |
| 27 | MEHR CHAND MAHAJAN DAV COLLEGE FOR WOMEN, CHANDIGARH | 139.3 | 153.0 | 131.6 | 91.1 | 155.8 | 670.8 | 204.6 | 875, |
| 28 | AMITY INSTITUTE OF INFORMATION TECHNOLOGY, LUCKNOW | 114.5 | 159 | 201.3 | 122.2 | 72.1 | 669.1 | 196.8 | 865 |
| 29 | SRI RAMAKRISHNA COLLEGE OF ARTS & SCIENCE FOR WOMEN. Coimbatore | 117.5 | 163.1 | 161.1 | 118.6 | 144.6 | 704.9 | 127.2 | 832, |
| 30 | MAHARANI LAKSHMI AMMANNI COLLEGE FOR WOMEN, BENGALURU | 135.2 | 102.9 | 97.3 | 59.4 | 209.2 | 604 | 224.1 | 828. |
| 31 | GURU NANAK COLLEGE (AUTONOMOUS), CHENNAI | 144.8 | 111.2 | 129.6 | 53.7 | 194.2 | 633.5 | 191.1 | 824.8 |
| 32 | SIVANANDA SARMA MEMORIAL R.V. COLLEGE, <u>Bengaluru</u> | 149.9 | 54.5 | 134.1 | 98.5 | 154.2 | 591.2 | 228.9 | 820.1 |
| 33 | AYYA NADAR JANAKI AMMAL COLLEGE, SIVAKASI | 155.7 | 167.4 | 154.6 | 107.6 | 209.6 | 794.9 | 0 | 794.9 |
| 34 | SACRED HEART COLLEGE (AUTONOMOUS), TIRUPATTUR, TAMIL NADU | 137.3 | 100.6 | 161.5 | 18.9 | 150.8 | 569.1 | 223.3 | 792.4 |
| 35 | ST AGNES COLLEGE, MANGALURU | 126 | 70.9 | 143.4 | 56.9 | 151.3 | 548.5 | 242.6 | 791.1 |
| 36 | DAY COLLEGE, HOSHIARPUR | 145.2 | 154.1 | 175.6 | 117.6 | 195.9 | 788.4 | 0 | 788.4 |
| 37 | SCHOOL OF COMPUTER & SYSTEMS SCIENCES, JAIPUR NATIONAL UNIVERSITY, JAIPUR | 106.5 | 158.2 | 171.5 | 113.2 | 209.2 | 758.6 | 0 | 758.6 |
| 38 | PRESTIGE INSTITUTE OF MANAGEMENT, DEWAS, MP | 101.6 | 166.4 | 160.1 | 119.7 | 172.8 | 720.6 | 6.3 | 726.9 |
| 39 | SRIKRISHNA ARTS & SCIENCE COLLEGE, COIMBATORE | 122.6 | 149.8 | 179.9 | 98.5 | 157.3 | 708.1 | 0 | 708.1 |
| 40 | POST GRADUATE GOVERNMENT COLLEGE FOR GIRLS, CHANDIGARH | 118.6 | 57 | 123.8 | 70.1 | 98.9 | 468.4 | 199.8 | 66 8.2 |
| 41 | ST WILFRED'S PG COLLEGE, JAIPUR | 92.9 | 157.8 | 158.6 | 88.7 | 168.9 | 666.9 | 0 | 66 6.9 |
| 42 | KOVAI KALAIMAGAL COLLEGE OF ARTS & SCIENCE, COIMBATORE | 139.1 | 106 | 174.8 | 115.3 | 123.4 | 658.6 | 0 | 658 .6 |
| 43 | JUSTICE BASHEER AHMED SAYEED COLLEGE FOR WOMEN, CHENNAI | 149.1 | 139.1 | 126.9 | 81.2 | 149.8 | 646.1 | 0 | 64 6.7 |
| 44 | T. JOHN COLLEGE, BENGALURU | 107.5 | 129.4 | 160.6 | 106.5 | 128.1 | 632.1 | 0 | 63 2.1 |
| 45 | COLLEGE OF COMPUTING SCIENCES AND INFORMATION TECHNOLOGY, Teerthanker mahaveer university, Moradabad | 107 | 135 | 153.8 | 84.5 | 131.8 | 612.1 | 0 | 612.1 |
| 46 | DR S.N.S. RAJALAKSMI COLLEGE OF ARTS & SCIENCE, COIMDATORE | 116.4 | 113.2 | 161.0 | 94.8 | 124.3 | 609.7 | 0 | 609.7 |
| 47 | SRI KANYAKA PARAMESWARI ARTS & SCIENCE COLLEGE FOR Women, Chennai | 146.1 | 80.4 | 111.2 | 109.8 | 161.3 | 608.8 | 0 | 608.8 |
| 48 | MUTHAYAMMAL COLLEGE OF ARTS & SCIENCE, NAMAKKAL, TN | 128.3 | 150.3 | 131.2 | 48.3 | 144.9 | 603 | 0 | 603 |
| 49 | NALLAMUTHU GOUNDER MAHALINGAM COLLEGE, COIMBATORE | 133.2 | 126.5 | 132.8 | 56.7 | 149.7 | 598.9 | 0 5 | j08.9 |
| 50 | DEPARTMENT OF COMPUTER APPLICATION, ICFAI UNIVERSITY SIKKIM, GANGTOK | 104.6 | 107.9 | 123.5 | 127.8 | 127.6 | 591.4 | 0 | 501.4 |

All scores have been rounded off to one decimal place. Those colleges not considered during perceptual survey have got nil marks for perceptual survey have got



FASHION / TOP 25 COLLEGES

| EGE | S | | | INFRASTRUC- | PERSONALITY & LEADERSHIP DEVELOPMENT | CAREER PROGRESSION & PLACEMENT | | AL SUU | DRE S |
|--------|---|---------------------|------------------------|---------------|--|--------------------------------------|-------|--------|-------|
| | | INTAKE QUALITY & | ACADEMIC Excellence | TURE & LIVING | | 300 | 1,200 | 800 | |
| u | NAME OF COLLEGE | GOVERNANCE | 300 | 180 | 240 | 269.3 | 981.9 | 773.2 | 2 1,7 |
| K 3 | | 180 | | 122.5 | 209.1 | 203.0 | | 705 (| . , |
| | NATIONAL INSTITUTE OF FASHION TECHNOLOGY (NIFT), NEW DELK | 140.8 | 240.2 | | 175 | 264.4 | 933.8 | 705.6 | |
| | | 139.5 | 226.2 | 128.7 | 178 | 216.5 | 879.9 | 737.1 | 1 1, |
| | NIFT, MUMBAI | 126.1 | 237.9 | 121.4 | | 261 | 859.2 | 700.6 | 5 1,5 |
| | NIFT, BENGALURU | 123.3 | 207 | 123.6 | 144.3 | | 875.1 | 590.7 | 1,4 |
| | NIFT, CHENNAL | 125.1 | 204 | 142.2 | 136.3 | 267.5 | | 649 | 1,4 |
| | NIFT, PATNA | 114.2 | 186.6 | 130 | 126.8 | 210.1 | 767.7 | | |
| j | NIFT, HYDERABAD | 133.8 | 221.6 | 87.1 | 159.6 | 210.1 | 812.2 | 599.6 | |
| 7 | PEARL ACADEMY, NEW DELKI | 133.0 | 216.9 | 93.1 | 93.9 | 194.3 | 718.2 | 690.9 | 1,4 |
| 3 | NIFT, KOLKATA | | 218.1 | 118 | 150.8 | 191.3 | 810 | 570.4 | 1,3 |
| 9 | NIFT, GANDHINAGAR | 131.8 | 193,1 | 135 | 202.1 | 254.1 | 895.9 | 475.9 | 1,3 |
| 0 | NIFT, BHUBANESWAR | 111.6 | 193,1 | 107.3 | 209.4 | 206.9 | 849.9 | 498.3 | 1,3 |
| 1 | PEARL ACADEMY, JAIPUR | 128.2 | 198.1 | 75.2 | 201.5 | 172.6 | 743.2 | 494.9 | 1,2 |
| 2 | J.D. INSTITUTE OF FASHION TECHNOLOGY, BENGALURU | 120.8 | | 102.1 | 118.7 | 216.7 | 712.1 | 496.2 | 1,2 |
| 3 | AMITY SCHOOL OF FASHION TECHNOLOGY, NOIDA | 104.1 | 170.5 | 102.1 | 112.6 | 161.5 | 614.1 | 492.2 | 1,10 |
| 4 | SYMBIOSIS INSTITUTE OF DESIGN, PUNE | 111.4 | 126.3 | | | | | 355.3 | 1,0 |
| 5 | ARMY INSTITUTE OF FASHION & DESIGN, BENGALURU | 117.5 | 161 | 104.5 | 127.5 | | | 423.8 | 1,0 |
| 6 | VOGUE INSTITUTE OF FASHION TECHNOLOGY, BENGALURU | 88.5 | 120.7 | 100.1 | 111.9 | | | | |
| 17 | PEARL ACADEMY, NOIDA | 93.7 | 161.7 | 47.9 | 101.9 | | | 361.7 | 95 |
| 18 | FASHION & APPAREL DESIGN, T. JOHN COLLEGE, BENGALURU | 114 | 139.3 | 80.6 | 161.1 | 206.4 | | 237.6 | 93 |
| 19 | NEHRU ARTS & SCIENCE COLLEGE, COIMBATORE | 102.7 | 115 | 107.3 | 130.7 | 183.3 | 639 2 | 272.9 | 911 |
| 20 | ARCH COLLEGE OF DESIGN & BUSINESS , JAIPUR | 109 | 201.3 | 83 | 127 | 174.5 | 694.8 | 0 | 694 |
| 21 | AXIS INSTITUTE OF FASHION TECHNOLOGY, KANPUR | 85 | 162.9 | 120.2 | 115.5 | 179.1 6 | 662.7 | 0 | 662 |
| 2 | ST TERESA'S COLLEGE (AUTONOMOUS), KOCHI | 110.4 | 143.3 | 118 | 194.4 | 96.4 6 | 662.5 | 0 | 662 |
| 3 | THE OXFORD COLLEGE OF SCIENCE; BENGALURU | 112.9 | 145.9 | 114.9 | 126.5 | 136.3 6 | 636.5 | 0 | 636 |
| 4 | B.B.K. DAV COLLEGE FOR WOMEN, AMRITSAR | 107.2 | 113.4 | 100.4 | 156.9 | 102.3 5 | 580.2 | 0 ! | 580 |
| 5 | SRI KRISHNA ARTS AND SCIENCE COLLEGE, COIMBATORE | 102.8 | 101.5 | 108,4 | 141.3 | 115.8 5 | 569.8 | 0 5 | 569 |



BEST COLLEGES >>> SCIENCE

CITY-WISE COLLEGES >>>

DELHI

- MIRANDA HOUSE
- HINDU COLLEGE
- ST STEPHEN'S COLLEGE

MUMBAI

1. SVKM'S MITHIBAI COLLEGE OF Arts. Chauhan Institute of Science & Amrutben Jivanlal College of Commerce and Economics (Autonomous)

2. KISHINCHAND CHELLARAM College

3. SOPHIA COLLEGE FOR WOMEN

CHENNAI

- **1. MADRAS CHRISTIAN COLLEGE**
- 2. LOYOLA COLLEGE (AUTONOMOUS)

3. STELLA MARIS COLLEGE (AUTONOMOUS)

BENGALURU

1. DEPARTMENT OF SCIENCES, CHRIST (DEEMED TO BE UNIVERSITY) 2. Mount carmel college, Autonomous

 3. ST JOSEPH'S COLLEGE (AUTONOMOUS)

HYDERABAD

1. ST FRANCIS COLLEGE FOR WOMEN 2. ST ANN'S COLLEGE FOR WOMEN 3. ST JOSEPH'S DEGREE & Pg College

COIMBATORE

1. SRI RAMAKRISHNA COLLEGE OF Arts & Science 2. Sri Ramakrishna College OF Arts & Science For Women

8. SRI KRISHNA ARTS & SCIENCE College (Autonomous)

CHANDIGARH

1. GOSWAMI GANESH DUTTA S.D. College (ggdsd)

2. MEHR CHAND MAHAJAN DAV College for women

3. DAV COLLEGE, Chandigarh

KOLKATA

1. RAMAKRISHNA MISSION Vivekananda centenary College

2. VIVEKANANDA COLLEGE

3. BARRACKPORE RASTRAGURU Surendranath College

PUNE

1. SIR PARASHURAMBHAU College

2. ABEDA INAMDAR SENIOR College of Arts, science & Commerce

3. MIT ARTS, COMMERCE & Science College

JAIPUR

1. ST WILFRED'S PG COLLEGE 2. Poddar International College

3. SCHOOL OF LIFE & BASIC Sciences, Jaipur National University

AHMEDABAD

1. ST XAVIER'S COLLEGE (AUTONOMOUS) 2. M.G. SCIENCE INSTITUTE 3. GOVERNMENT SCIENCE COLLEGE

EMERGING COLLEGES OF THIS CENTURY* >>>

COLLEGE KRISTU JAYANTI COLLEGE, Bengalur ST WILFRED'S PG COLLEGE, Jaipur S.K. SOMAIYA COLLEGE OF ARTS. ST 3 & COMMERCE, Mumbai 4 VIVEKANANDA COLLEGE, Kolkata 5, ST JOSEPH'S DEGREE & PG COLLEGE Hyderabad 6 SRI KRISHNA ARTS & SCIENCE COLLE (AUTONOMOUS), Coimbatore 7 PODDAR INTERNATIONAL COLLEGE, Ja 8 DR N.G.P. ARTS & SCIENCE COLLEGE, Coimbatore 9 SCIENCE & LABORATORY EDUCATION LIBRARY SCIENCE, IPS ACADEMY, Inc GOVERNMENT SCIENCE COLLEGE, 10 Ahmedabad

Colleges whose first batch passed out in or a were considered for emerging collega

they develop their voice and their opinions," says Bansal. Jha adds that there is a healthy balance of academics and extracurricular activities, but adds that there is scope for improvement. "I think we could really increase the amount of sports that we have in our college. Right now, sports is not really a focus area," she says. With new initiatives on the campus Mirandians are encouraged to work on a number of projects apart from their syllabus. "The students and teachers are such a close-knit community here, and the amount of effort the faculty puts in to improve us is amazing," says Jha. ■



TOP 120 BEST COLLEGES >>> SCIENCE • • •

| | OVER- All Rank | OVERALL Rank 2018 | INSTITUTE AND CITY | INTAKE Quality & Governance | ACADEMIC Excellence | INFRASTRUC- Ture & Living Experience | PERSONALITY & LEADERSHIP Development | CAREER Progression & Placement | JUNE | E PERCEPTU/ Score | AL |
|---|----------------------|-------------------------|--|---|------------------------|--|--|--------------------------------------|---------------------------------------|----------------------|--|
| | 2019 | 1010 | | 250 | 250 | . 175 | 175 | 150 | 1000 | 1000 | |
| | 41 | 48 | FACULTY OF LIFE SCIENCES, ALIGARH MUSLIM UNIVERSITY, Aligarh | 131.3 | 170.1 | 121.1 | 63.4 | 73.3 | 559.2 | 814.0 | |
| | 42 | 41 | | 129.2 | 139.3 | 112.7 | 90.2 | 77.4 | 548.8 | 820.4 | |
| | 43 | 45 | THE OXFORD COLLEGE OF SCIENCE, BENGALURU | 125.2 | 116.6 | 95.4 | 104.6 | 83.3 | 568.4 | 779.3 | |
| | 44 | NP | ST ANN'S COLLEGE FOR WOMEN, HYDERABAD | 176.8 | 160.2 | 103.2 | 118.8 | 83.3 | 642.3 | 685.1 | |
| | 45 | NP | ST JOSEPH'S COLLEGE (AUTONOMOUS), TRUCHRAPPALLI | - Maria - maria - and | 157.1 | 112.2 | 112.7 | 70.2 | 630.3 | 663.1 | |
| | 46 | 44 | BISHOP HEBER COLLEGE (AUTONOMOUS), TIRUCHIRAPPALLI | 178.1 | 134.5 | 122.7 | 91.8 | 89.9 | 589.7 | 675.8 | |
| | 47 | NP | ST ALOYSIUS COLLEGE (AUTONOMOUS), MANGALURU Ramakrishna Mission Vivekananda Centenary College, Kolkata | 150.8 161.4 | 159.6 | 118.1 | 91.4 | 104.3 | 634.8 | 629.4 | |
| | 48 | 50 | VIVEKANANDA COLLEGE, MADHYAMGRAM, KOLKATA | 152.3 | 123.8 | 102.9 | 73.0 | 109.7 | 561.7 | 682.5 | |
| • | 49 | 49 | RAMAIAH COLLEGE OF ARTS, SCIENCE & COMMERCE, Bengaluru | 131.7 | 144.9 | 119.8 | 66.9 | 77.9 | 541.2 | 689.8 | |
| | 50 | 53 | SRI RAMAKRISHNA COLLEGE OF ARTS & SCIENCE, COIMBATORE | 126.2 | 132.9 | 121.6 | 89.2 | 103.5 | 573.4 | 647.0 | |
| | 51 | 47 | SRI RAMAKRISHNA COLLEGE OF ARTS & SCIENCE, COMPARINE SRI RAMAKRISHNA COLLEGE OF ARTS & SCIENCE FOR WOMEN, COIMBATORE | 120.2 | 149.3 | 112.7 | 89.9 | 104.3 | 573.2 | 622.0 | |
| • | 52 | 52 | M.G. SCIENCE INSTITUTE, AHMEDABAD | 164.2 | 150.9 | 84.6 | 68.9 | 90.0 | 558.6 | 607.3 | |
| | 53 | 55 | ST JOSEPH'S DEGREE & PG COLLEGE, HYDERABAD | 146.4 | 110.7 | 100.1 | 113.1 | 77.4 | 547.7 | 608.0 | |
| | 54 | 59 | SRI KRISHNA ARTS & SCIENCE COLLEGE, COIMBATORE | 115.2 | 131.7 | 106.3 | 91.1 | 104.6 | 548.9 | 583.8 | |
| | 55 | 51 | R.J. COLLEGE OF ARTS, SCIENCE & COMMERCE, MUMBAI | 178.3 | 125.9 | 65.7 | 58.0 | 81.6 | 509.5 | 618.3 | |
| | 56 | 62 | PODDAR INTERNATIONAL COLLEGE, JAIPUR | 124.8 | 145.4 | 114.0 | 93.5 | 79.9 | 557.6 | 558.8 | |
| | 57 | 58 | DR N.G.P. ARTS AND SCIENCE COLLEGE, COIMBATORE | 135.4 | 143.2 | 112.8 | 85.3 | 101.0 | 577.7 | 538.4 | |
| | 58 | NP | SCIENCE & LABORATORY EDUCATION & LIBRARY SCIENCE, IPS ACADEMY, INDORE | 98.3 | 139.0 | 115.1 | 91.4 | 99.1 | 542.9 | 565.6 | 1 |
| | 59 | NP | NIRMALA COLLEGE FOR WOMEN, COMBATORE | 183.4 | 132.6 | 111.7 | 114.8 | 98.8 | 641.3 | 466.8 | 1 |
| | 60 | 57 | SRI DHARMASTHALA MANJUNATHESHWARA COLLEGE, UJIRE | 162.1 | 111.6 | 122.2 | 78.8 | 101.4 | 576.1 | 515.9 | 1 |
| | 61 | 56 | GURU NANAK COLLEGE (AUTONOMOUS), CHENNAI | 152.1 | 121.9 | 116.6 | 58.8 | 67.7 | 517.1 | 566.5 | 7. |
| | 62 | NP | DAV COLLEGE, ABOHAR, PUNJAB | 164.1 | 157.5 | 115.6 | 75.2 | 78.0 | 590.4 | 485.4 | 1,0 |
| | 63 | 78 | DEV SAMAJ COLLEGE FOR WOMEN, FEROZEPUR | 165.7 | 141.8 | 90.8 | 82.1 | 110.1 | 590.5 | 444.7 | 1,0 |
| | 64 | 64 | BHARATA MATA COLLEGE, KOCHI | 168.8 | 125.4 | 116.7 | 86.6 | 66.1 | 563.6 | 471.1 | 1,(|
| | 65 | 63 | SIR PARASHURAMBHAU COLLEGE, PUNE | 165.0 | 146.6 | 103.0 | 77.3 | 101.3 | 593.2 | 438.8 | ,0 |
| | 66 | 65 | JANKIDEVI BAJAJ COLLEGE OF SCIENCE, WARDHA | 135.9 | 133.2 | 91.5 | 66.0 | 82.6 | 509.2 | 513.1 | Ĵ |
| | 67 | 60 | GOVERNMENT SCIENCE COLLEGE, AHMEDABAD | 117.8 | 137.0 | 68.9 | 42.9 | 102.9 | 469.5 | 516.2 | 98 |
| _ | 68 | 66 | SARDAR PATEL MAHAVIDYALAYA, CHANDRAPUR, MAHARASHTRA | 143.3 | 124.6 | 69.8 | 42.4 | 60.7 | 440.8 | 516.1 | 35 |
| | 69 | 74 | SCHOOL OF LIFE & BASIC SCIENCES, JAIPUR NATIONAL UNIVERSITY , JAIPUR | 131.1 | 162.9 | 123.7 | 87.6 | 75.3 | 580.6 | 370.2 | 35 |
| | 70 | NP | ST XAVIER'S COLLEGE, MAPUSA, GOA | 148.2 | 107.7 | 71.6 | 21.1 | 76.7 | 425.3 | 512.3 | 93 |
| | 71 | 67 | GOBI ARTS & SCIENCE COLLEGE (AUTONOMOUS), ERODE | 127.4 | 114.7 | 110.2 | 76.9 | 80.8 | 510.0 | 404.8 | 9 14 |
| | 72 | 80 | MARIS STELLA COLLEGE (AUTONOMOUS), VIJAYAWADA | 145.8 | 137.5 | 114.1 | 78.3 | 80.2 | 555.9 | 343.2 | 390 |
| | 73 | 73 68 | KASTURBA GANDHI DEGREE & PG COLLEGE FOR WOMEN, Secunderabad Abeda inamdar senior college of Arts, science & | 139.6 158.7 | 111.4 | 93.6 | 68.0 | 62.9 | 475.5 | 393.1 | 368 |
| | 74 | 00 70 | COMMERCE, PUNE RATHINAM COLLEGE OF ARTS & SCIENCE, COMMBATORE | 114.3 | 133.7 134.3 | 98.7 | 48.5 | | 505.9 | 341.7 | 841 |
| | | 70 87 | GURU NANAK COLLEGE OF ARTS, SCIENCE & COMMERCE, | 140.4 | 134.3 | 114.9 | 110.4 | 96.2 | 570.1 | 274.9 | 845 |
| | 76 77 | 87 76 | MUMBAI PRAMUKH SWAMI SC. & H.D.PATEL ARTS COLL., KADI, GUJARAT | 164.6 | 124.2 | 114.1 | 90.8 | 48.9 | 518.4 | 320.8 | 839 |
| | 78 | 85 | NEHRU ARTS AND SCIENCE COLLEGE, COIMBATORE | 97.5 | 130.0 | 141.0 | 65.3 | 81.1 | 600.5 | 200.0 | 838. |
| | 78 79 | 69 | JUSTICE BASHEER AHMED SAYEED COLL. FOR WOMEN, Chennal | 165.6 | 132.6 | 113.0 79.2 | 86.1 80.5 | | | 317.4 | 838. ⁵ 829. ⁵ |
| - | 80 | 71 | GOVT COLLEGE (AUTONOMOUS), ANANTAPUR, ANDHRA PRADESH | 142.1 | 138.1 | 94.0 | 71.3 | | · · · · · · · · · · · · · · · · · · · | | 821 |



BEST COLLEGES >>> COMMERCE

| TOP 10 | EMERGING COLLEGES OF THIS CENTURY >>> |
|-----------|--|
| 1 | KRISTU JAYANTI COLLEGE, Bengaluru |
| 2 | WOMEN'S CHRISTIAN COLLEGE, Chennai |
| 3 | PRESIDENCY COLLEGE, Bengaluru |
| 4 | J.D. BIRLA INSTITUTE, Kolkata |
| 5 | ISABELLA THOBURN COLLEGE, Lucknow |
| 6 | THE OXFORD COLLEGE OF BUSINESS MANAGEMENT, Bengaluru |
| 7 | PRESTIGE INSTITUTE OF MANAGEMENT, Gwalior |
| 8 | ST JOSEPH'S DEGREE & PG COLLEGE, Hyderabad |
| 9 | SRI KRISHNA ARTS AND SCIENCE COLLEGE (AUTONOMOUS), Coimbatore |
| 10 | INDIRA COLLEGE OF COMMERCE & SCIENCE, Pune |

Note: Colleges whose first batch passed out in or after 2000 were considered for emerging colleges ranking

(permanent and ad hoc) caters to 2,630 students. With great emphasis on the holistic development of students, apart from academics, the college has numerous student societies focused on various areas of interest, such as drama, debating, music, books, sports and literature. Students are also encouraged to work on creating social entrepreneurship models and solving real issues on the ground. No wonder students say a lot of the learning happens outside the classroom doing projects in the real world.

Recently, a group of students worked with Thathera craftsmen of Amritsar to help market their products. Thathera is a dying art of making traditional copper and brass utensils. Designers were brought on board and the products

1,200 persons

can be seated in the centrally airconditioned sports complex built in 2010. It has a multipurpose hall, sports field, changing rooms, a physiotherapy unit and a gymnasium



GURUSPEAK SIMRIT KAUR Principal, SRCC

What sets SRCC apart?

We try to understand the game in our curriculum. We have added value data programma. We are also working towarde beginning courses in artificial intelligence and blockchain technology. We might introduce a language course as we

SRCC hosts national and international conference Some of the recent even held were on global risk. sustainability and inclusiveness. For indust we have discussed digita disruptive technologies

We adopt a very good methodology towards en the holistic development students. We have over 3 students' societies-large by student bodies-deve the applied skills of stud

We also have a sanitatio park. Today, my student: know how much wastet are generating

We offer students 24/7 counselling-both for the career and psychological well-being. We maintain full confidentiality

What defines a stud from SRCC?

Typically, SRCC students very high IQ. They are ve on adaptability-most of m students are from south so there is a culture shoc students are very aspiration so the frustration levels at high if their aspirations are not fulfilled

gh






| 1 | SRI KRISHNA ARTS & SCIENCE COLLEGE (AUTONOMOUS) |
|---|---|
| 2 | SVKM'S MITHIBAI COLLEGE OF ARTS, CHAUHAN INSTITUTE OF SCIENCE & AMRUTBEN JIVANLAL COLLEGE OF COMMERCE & ECONOMICS (AUTONOMOUS), <i>Mumbai</i> |
| 3 | NESS WADIA COLLEGE OF COMMERCE, Pune |
| | H.L. COLLEGE OF COMMERCE, Ahmedabad |
| 5 | SIVANANDA SARMA MEMORIAL R.V. COLLEGE, Bengaluru |

ım from a consulting firm—the est placement offer to a student elhi University pursuing an rgraduate programme. he college has enviable inucture, including a massive complex and a library with | check-in/ check-out. Another g feature is the sanitation SRCC's waste management . The idea behind it is to students to think of sustainutions for India. dents say there is immense nd pressure to be corporate ts, which veers many with

different career goals into corporate life. Students joining SRCC come with various aspirations—some want to join the civil services, some want to do an MBA while several others want to go into academics. It's this motley mix of backgrounds and aspirations that makes the experience at SRCC more enriching. As principal Simrit Kaur says, the ability to adapt quickly is the key to surviving and thriving in the college. Her advice to students is to focus on what they aim to do and not what they want to become eventually. Because what you do is what you become. 🔳



German quality you can trust



Buy Peace of Mind. Buy Hettich ProLock 'Infinity

Single solution for Night Latch & Mortise Lock for maximum security



Toll Free : 1800 209 2096 (office hours)





TOP 145 BEST COLLEGES >>> COMMERCE

| | | | | INTAKE QUALITY & | ACADEMIC EXCELLENCE | INFRASTRUC- Ture & Living Experience | PERSONALITY & LEADERSHIP DEVELOPMENT | PROGRESSION & Placement 200 | OBJECTIVE Score | 300 |
|-------------------|--------------|--------------|---|---------------------------------|------------------------|--|--|--|--------------------|--|
| | OVER | OVERALL | | GOVERNANCE | | 150 | 175 | | | 1,000 |
| | RANK 2019 | RANK 2018 | INSTITUTE AND CITY | 225 | 250 | 92.6 | 117.9 | 135.1 | 654.9 | 122.7 |
| | | | | 182.9 | 126.4 | 79.8 | 125.9 | 151.8 | 726.6 | 624.6 |
| • | 40 | 36 | BHARATI COLLEGE, NEW DELNI | 183.6 | 185.5 | 100.8 | 85.7 | 117.5 | 602.1 | 744.2 |
| | 41 | NP | RAMANUJAN COLLEGE, NEW DELHI | 165.2 | 132.9 | and the second second second second second | 103.2 | 107.5 | 620.4 | 712.5 |
| • | 42 | 40 | POST GRADUATE GOVT COLLEGE FOR GIRLS. CHANDIGARH | 156.1 | 166.0 | 87.6 | 80.5 | 109.1 | 556.8 | 774,7 |
| ٠ | 43 | 41 | LAKSHMIBAI COLLEGE, NEW DELHI | 157.6 | 116.7 | 92.9 | 105.1 | 135.5 | 605.1 | |
| • | 44 | 45 | DAV COLLEGE, CHANDIGARH | 146.1 | 134.4 | 84.0 | | 139.0 | 652.4 | 721.5 |
| ۴ | 45 | 46 | MEHR CHAND MAHAJAN DAV COLL. FOR WOMEN, CHANDIGARH | - an and a share a start of the | 146.7 | 90.1 | 103.1 | 113.4 | 620.2 | 637.2 |
| ٠ | 46 | Q | ST ANN'S COLLEGE FOR WOMEN, HYDERABAD | 173.5 | 149.1 | 104.7 | 125.4 | 110.4 | 020.2 | 666.2 |
| • | 47 | 39 | THE OXFORD COLLEGE OF BUSINESS MANAGEMENT. | 127.6 | 140 | | 79.1 | 112.6 | 565.7 | 709.0 |
| | | | BENGALURU | 170.0 | 125.4 | 78.6 | | 134.9 | 609.1 | |
| 1 | 48 | 52 | ST MIRA'S COLLEGE FOR GIRLS, PUNE | 151.4 | 122.8 | 91.8 | 108.2 | 135.2 | 604.6 | 634.1 |
| • | 49 | 48 | ARYABHATTA COLLEGE, NEW DELHI | | 133.2 | 107.9 | 94.8 | | | 636.3 |
| \leftrightarrow | 50 | 50 | PRESTIGE INSTITUTE OF MANAGEMENT, GWALIOR | 133.5 | 141.5 | 66.1 | 93.9 | 115.6 | 594.0 | 635,7 |
| \leftrightarrow | 51 | 51 | K.P.B. HINDUJA COLLEGE OF COMMERCE, MUMBAI | 176.9 | 119.7 | 83.5 | 115.7 | 140.2 | 591.0 | 637.5 |
| • | 52 | 49 | ST JOSEPH'S DEGREE & PG COLLEGE, HYDERABAD | 131.9 | 2 | 76.1 | 107.4 | 142.1 | 582.3 | 633.7 |
| | 53 | NP | BADRUKA COLLEGE OF COMMERCE & ARTS, HYDERABAD | 133.5 | 123.2 | 80.3 | 99.4 | 100.3 | 578.1 | 637.9 |
| \leftrightarrow | 53 | 53 | H.L. COLLEGE OF COMMERCE, AHMEDABAD | 164.1 | 134.0 | 118.3 | 103.4 | 111.9 | 555.6 | 630.7 |
| ÷ | 55 | 54 | RAMAIAH COLLEGE OF ARTS, SCIENCE & COMMERCE, Bengaluru | 136.1 | 85.9 | []0.9 | | 140.0 | E071 | |
| - | 56 | NP | SCHOOL OF COMMERCE, JAIN (DEEMED TO BE UNIVERSITY). | 136.2 | 124.1 | 83.9 | 100.6 | 142.3 | 587.1 | 572.5 |
| ¥ | 57 | 56 | BENGALURU INDIAN INSTITUTE OF MANAGEMENT & COMMERCE, | 130.7 | 114.5 | 82.8 | 75.6 | 110.1 | 513.7 | 638. 2 |
| Ŷ | 58 | 60 | HYDERABAD DEPARTMENT OF COMMERCE, ALIGARH MUSLIM UNIVERSITY, ALIGARH | 161,2 | 151.1 | 84.8 | 57.0 | 62.5 | 516.6 | 682,4 |
| | 59 | NP | BISHOP HEBER COLLEGE (AUTONOMOUS), TIRUCHIRAPPALLI | 129.9 | 118.0 | 89.0 | 26.5 | 111.3 | 474.7 | 651.7 |
| | 60 | 59 | S.K. SOMAIYA COLLEGE OF ARTS, SCIENCE & COMMERCE, | 136.7 | 127.1 | 90.1 | 96.7 | 101.5 | 552.1 | 513 |
| • | 60 | 20 | MUMBAI | | | | | 107.4 | | |
| • | តា | 58 | SRI KRISHNA ARTS & SCIENCE COLLEGE (AUTONOMOUS), Coimbatore | 125.4 | 143.8 | 96.8 | 113.4 | 127.4 | 606.8 | |
| - | 62 | 62 | DEV SAMAJ COLLEGE FOR WOMEN, FEROZEPUR | 153.7 | 133.6 | 88.6 | 96.3 | 116.3 | 588.5 | 5%0 |
| - | 63 | MP | YASHWANTRAO MOHITE COLLEGE OF ARTS, SCIENCE & COMMERCE, PUNE | 151.7 | 39.3 | 76.8 | 49.8 | 123.1 | 440.7 | 66%) |
| ÷ | 64 | 55 | MAHARANI LAKSHMI AMMANNI COLLEGE FOR WOMEN, Bengaluru | 141.5 | 147.6 | 83.9 | 100.4 | 125.1 | 598.5 | 480.8 |
| • | 65 | 64 | ST ALOYSIUS COLLEGE (AUTONOMOUS), MANGALURU | 158.6 | 131.8 | 114.1 | 109.4 | 121.5 | 635.4 | 420 |
| - | 66 | P | ANNA ADARSH COLLEGE FOR WOMEN, CHENNAL | 155,6 | 133.6 | 87.4 | 91.6 | 105.0 | 573.2 | |
| _ | 67 | IP | ST XAVIER'S COLLEGE, MAPUSA, GOA | 148.9 | 95.7 | 93.6 | 46.4 | | | |
| • | 68 | รา | GOVERNMENT DEGREE COLLEGE FOR WOMEN, | 146.2 | 132.5 | 72.3 | 101.9 | 81.9 122.6 | 466.5 575.5 | |
| ¥ | 69 | ឥា | H.A. COLLEGE OF COMMERCE, AHMEDABAD | 135.9 | 78.7 | 37.4 | 83.5 | 93.6 | 429. | 1 1 |
| _ | 70 | P | DAY COLLEGE, ABOHAR | 149.6 | 139.8 | 103.0 | 111.7 | | | |
| - | 71 | NP | B.B.K. DAV COLLEGE FOR WOMEN, AMRITSAR | 124.0 | 96.9 | 81.1 | | 51.7 | 555. | |
| ¥ | 72 | 66 | GURU NANAK COLLEGE OF ARTS, SCIENCE & COMMERCE, Mumbai | 126,1 | 143.1 | 75.1 | 100.1 61.1 | 95.8 99.6 | 497.9 505. | |
| - | 73 | NP | INDIRA COLLEGE OF COMMERCE & SCIENCE, PUNE | 131.1 | 130.6 | 78.2 | 95.8 | Norman da a socio de centro y concercionemento | 10 p. 1. p. 1. | and the second |
| - | 74 | NP | KANYA MAHA VIDYALAYA, JALANDHAR | 156.1 | 105.5 | 97.7 | | 90.0 | 525. | |
| • | 75 | ស | ROSARY COLLEGE OF COMMERCE & ARTS, NAVELIM | 160.3 | 126.1 | | 112.6 | 122.1 | 594. | |
| • | 76 | 65 | DR S.N.S. RAJALAKSHMI COLLEGE OF ARTS & SCIENCE (AUTONOMOUS), COIMBATORE | 123.8 | 138.2 | 67.8 112.3 | 78.5 | 115.4 113.8 | 548. 594. | |
| • | n | 70 | GOVERNMENT COLLEGE (AUTONOMOUS), ANANTAPUR, AP | 149.0 | 134.5 | 103.2 | | | JJ4. | |
| | | | | | | 103.2 | 98.6 | 138.3 | 623. | 6 25 |



TOP 35 BEST COLLEGES >>> HOTEL MANAGEMENT • • •

| | NF | P: No | t pa | rtic | ipat | ed | | | | | | | | | | | | | | | | | | | | | | | | | | | | | | | |
|---------------------------------|---|--|----------------|---|--|--|--|--|---|--|---|---|--------------------------------------|----------------------------|--|---|---|--|---|--|--|---|--|--|--|---|--|--|---|--|--|--|--|--|-------|-----------------------------|--------------|
| 1 | + | 1 | • | + | 1 | • | ÷ | - | ÷ | ¢ | + | 1 | + | • | 1 | 1 | a. | • | 1 | • | 1 | + | 1 | + | 1 | 1 | -> | 1 | 1 | 1 | 1 | 1 | 1 | 1 | C | | |
| 35 | 34 | 33 | 32 | 31 | 30 | 29 | 28 | 27 | 26 | 25 | 24 | 23 | 22 | 21 | 20 | 19 | 18 | 17 | 16 | 15 | 14 | 13 | 12 | = | 10 | 9 | • | 7 | 6 | 5 | 4 | 63 | 2 | - | - | OVER- | |
| NP | 28 | Ą | 34 | 27 | 30 | 24 | 26 | 29 | 23 | 22 | 21 | NP | 18 | 11 | Ę | 61 | Np | 20 | Np | ы | 14 | = | 12 | 8 | NP | 9 | 10 | 1 | 6 | 57 | - | | 2 | _ | - | OVERALL RANK 2018 | |
| INST OF HOTEL MGMT, NAVI MUMBAI | AISSMS COLLEGE OF HOTEL MGMT & CATERING TECH., PUNE | KLE SOCIETY'S INST. OF HOTEL MGMT, BENGALURU | NIMAS, KOLKATA | ORIENTAL SCHOOL OF HOTEL MANAGEMENT, WAYANAD | SRI KRISHNA ARTS & SCIENCE COLLEGE, COIMBATORE | DEPT OF HOTEL MGMT, T. JOHN COLLEGE, BENGALURU | FACULTY OF HOSPITALITY & TUUKISM MUMT, ILFAT UNIVERSITY SIKKIM, GANGTOK | INTERNATIONAL INST, OF HUTEL MANAGEMENT, NEW OCCUP | GURU NANAK INSTITUTE OF HOTEL MANAGEMENT, KULKATA | SCHOOL OF HOTEL MGMT & CATERING TECH., JAIPUR National University, Jaipur | CHANDIGARH INSTITUTE OF HOTEL MANAGEMENT & Catering Technology, Chandigarh | SRI RAMAKRISHNA COLLEGE OF ARTS & SCIENCE , CUMBATURE | AMITY SCHOOL OF HOSPITALITY, LUCKNOW | AIMS INSTITUTES, BENGALURU | BHARATI VIDYAPEETH'S COLLEGE OF HOTEL MANAGEMENT & Tourism studies, navi mumbai | CHITKARA SCHOOL OF HOSPITALITY, RAJPURA, PUNJAB | BHARATI VIDYAPEETH DEEMED UNIV., INST. OF HOTEL MGMT & Catering Tech, Pune | SRM INSTITUTE OF HOTEL MANAGEMENT, CHENNAI | INST. OF HOTEL MGMT, CATERING TECH & APPLIED Nutrition, Dehradun | INSTITUTE OF HOTEL MANAGEMENT, GURDASPUR | SCHOOL OF HOSPITALITY & TOURISM STUDIES, D.Y. PATIL University, Mayi Mumbai | INST. OF HOTEL MGMT, CATERING & NUTRITION, BHOPAL | INSTITUTE OF HOTEL MANAGEMENT, GWALIOR | DEPARTMENT OF HOTEL MGMT, CHRIST (DEEMED TO BE University), Bengaluru | INST. OF HOTEL MGMT, CATERING TECH & APPLIED Nutrition, Kolkata | ARMY INST. OF HOTEL MGMT & CATERING TECH, BENGALURU | INST. OF HOTEL MGMT, CATERING TECH & APPLIED Nutrition, lucknow | INST. OF HOTEL MGMT, CATERING TECH & APPLIED Nutrition, Chemnai | BANARSIDAS CHANDIWALA INST. OF HOTEL MGMT & Catering Tech, New Delhi | INST. OF HOTEL MGMT, CATERING TECH & APPLIED Nutrition, hyderabad | INST. OF HOTEL MGMT, CATERING TECH & APPLIED Nutrition, Bengaluru | INST. OF HOTEL MGMT. CATERING TECH & APPLIED | WELCOMGROUP GRAD SCHOOL OF HOTEL ADMN, MANIPAL | IND I, UT HUTEL MOMT, GATEKING & NUTRITION, PUSA. New delhi | | INSTITUTE AND CITY | |
| 95.2 | 106.7 | 116.9 | 66.7 | 109.4 | 113,3 | 112.8 | 0.0 | 0.0 0 | 106.9 | 89.0 | 88.5 | 114.1 | 93,1 | 107.5 | 111.5 | 112.3 | 124.7 | 120.2 | 116.6 | 122.4 | 103.9 | 123.1 | 117.7 | 86.4 | 127.5 | 109.8 | 119.0 | 121.7 | 116.5 | 128.7 | 130.5 | 138.4 | 119.2 | 142.3 | 180 | OUALITY & GOVERNANCE | |
| 126.8 | 145.1 | 88.0 | 116.0 | 124.6 | 115.9 | 141.3 | 123,3 | 10 0 | 119.3 | 123.6 | 100.4 | 100.4 | 146.7 | 146.0 | 102.5 | 138.4 | 161.5 | 121.5 | 83.9 | 133.0 | 149.9 | 150.5 | 110.9 | 161.8 | 114.9 | 166.7 | 164.3 | 162.1 | 192.7 | 173.9 | 161.2 | 169.4 | 218.4 | 214.4 | 270 | ACADEMIC | |
| 113.0 | 144.3 | 97.2 | 104.6 | 188.8 | 163.0 | 124.3 | 120,1 | C.#21 | 194 5 | 165,4 | 158.9 | 18/.6 | 162.5 | 162.8 | 85.5 | 159.0 | 185.2 | 163.3 | 150.3 | 175.0 | 165.0 | 96.3 | 140.1 | 172.5 | 115.5 | 193.4 | 131.0 | 136.5 | 185.5 | 173.4 | 173.5 | 129.5 | 183.8 | 0.0 | 167.5 | TURE & LIVING | |
| 137.8 | 136.7 | 97.4 | 112.4 | 117.0 | 132.2 | 88.2 | 135./ | 101.0 | 0 161 | 114.1 | 66,5 | 139.0 | 133.0 | 131.3 | 113.4 | 120.9 | 107.5 | 114.9 | 120.5 | 100.6 | 111.3 | 116.5 | 126.3 | 173.2 | 130.5 | 130.9 | 123.4 | 132.5 | 131.0 | 148.9 | 136.8 | 152.2 | 142./ | | 178.7 | & LEADERSHIP DEVELOPMENT | PERSONALITY |
| 184.8 | 124.3 | | 161.9 | 173.7 | 181.6 | 174.4 | 9,111 | 202.2 | 193.3 | 199.7 | 160.3 | 170,1 | 201.1 | 188.0 | 156.0 | 164.7 | 151.3 | 172.1 | 127.9 | 181.9 | 198.9 | 210.0 | 175.7 | 198.0 | 201.6 | 214.5 | 211.8 | 211.1 | 225.9 | 203.2 | 200.0 | 8 556 | 202.0 | A 200 | 262.6 | & PLACEMENT | |
| 657.6 | 657.1 | 534.1 | 561.6 | 713.5 | 706.0 | 641.0 | 593.2 | /08,1 | 689,4 | 691.8 | 582.6 | 764.2 | 736.4 | 735.6 | 568.9 | 695.3 | 730.2 | 692.0 | 599.2 | 712.9 | 729.0 | 696.4 | 670.7 | 791.9 | 69U.U | 010.0 | 01E 3 | 700.0 | 001.0 | 020.1 | 8099 1 | 835 8 | 826.0 | 947.9 | 965.5 | SCORE | OBJECTIV |
| 80.9 | 86.0 | 220.5 | 195.3 | 48.5 | 77.4 | 145.2 | 222.5 | 114.9 | 198.4 | 239.1 | 380.1 | 207.6 | 298.5 | 314.0 | 485.7 | 389.8 | 367.4 | 463.4 | 596.0 | 487.0 | 498.4 | 611.1 | 658.6 | 583.1 | /03.0 | JOF 0 | G02 0 | | 700 S | | 702.1 | 7009 1 | 748.9 | 774 1 | | SCORE SCORE | E PERCEPTUAL |
| 10 | . 1- | (ins | 12 | - | 1.2 | | 1 | | 5 0 | | 504 | 2 C 3 5 | 1034 | to | 1054 | 1,085 | 1,09 | B | 5 | .199 | | 1 | | 1 | ł | | E | 1 5 | E E | 1 | | - | - | | 5 | 2 | 2 |

Rankings are based on objective and perceptual survey data. Only colleges that offer a full-time undergraduate programme and submitted of Rankings are based on objective and perceptual survey data. All scores have been rounded off to one decimal place, this may result in rounding off data of minimum three graduated batches were ranked. All scores have been rounded off to one decimal place, this may result in rounding off data of minimum three graduated batches were ranked. All scores have been rounded off to one decimal place, this may result in rounding off while adding the parameter-wise score. Colleges not ranked during perceptual survey have got nil marks in perceptue

199

TOP 120 BEST COLLEGES >>> BBA • • •

| | | 1 1 | 1 | 1 1 | | | | | - | | 1 | T | | | 7 | 1 | | Т | T | ····· | T | | | | r | | ····· | | | | | ····· | | | | | | | | | | | |
|---|--|---|------------|---|--|---|---|--|--------------------------------|----------------------------------|---|---|--|---|---|--|-------------------------------------|---|--------------------------------------|---|--|--|--|---------------------|---|--|--------------------------|---|----------------------------------|--|--------------------------------|--|---|---------------------------------|--------------------------------------|---|---------------------------|--|--|----------|--------------------|----------------------------|--|
| Ч., | 1 | | 1 | 11 | 1 | t | E. | t - | 1 | T. | 3 | ι. | 1 | 1 | 1 | 1 | 1 | 1 | 4 | 1 | • | • | 1 | | • | | • | Ľ | I. | 4 | 1 | • | + | • | 1 | 1 | • | ← | • | | | | |
| 120 | 119 | 118 | 117 | 116 | 114 | 114 | 113 | 112 | 111 | 110 | 109 | 108 | 107 | 106 | 105 | 104 | 103 | 102 | 101 | 100 | 99 | 98 | 97 | 96 | 95 | 94 | 93 | 92 | 91 | 90 | 68 | 88 | 87 | 86 | 85 | 84 | 83 | 82 | ≊ | 2019 | | OVER | |
| Ą | Ą | Ą | Ę | ₹ | NP | Ą | NP | Ą | NP | Np | NP | Ŋ | Ą | NP | ą | Ą | Np | Ą | 8 | Ą | 8 | 8 | Ą | ą | 78 | Ę : | 79 | Ę | Ę | 74 | Ą | 73 | 8 | 67 | Ą | Ą | 76 | 66 | 11 | | RANK | | |
| AMRAP | DR. AM | D.G. V/ | VLB JA | ROSAR | BISHOP AP | ST. AG | KSG C | COLLE | IBMR | ICFAI | DR N.G.P. A | SDM C | BISHO | SRI K | TULA | PARU | M | UNIV SCHO | CAUV | RATH | VIDY | HIN | DEV | GOV | MMX | | RAN | SCH | SIX | AXIS | AM | NAL | ISLA | SSM | PO | UT | DON | MA | IND | | | | |
| AMRAPALI INSTITUTE OF MANAGEMENT & COMPUTER | DR. AMBEDKAR INSTITUTE OF MANAGEMENT STUDIES & RESEARCH, NAGPUR | D.G. VAISHNAV COLLEGE (AUTONOMOUS), CHEMNAI | COIMBATORE | ROSARY COLLEGE OF COMMERCE & ARTS, NAVELIM, GOA | BISHOP APPASAMY COLLEGE OF ARTS AND SCIENCE, | ST. AGNES COLLEGE (AUTONOMOUS), MANGALURU | KSG COLLEGE OF ARTS AND SCIENCE, COIMBATORE | SHRIMATHI DEVKUNVAR NANALAL BHATT VAISHNAV College for Women, Chennai | IBMR BUSINESS SCHOOL, GURUGRAM | ICFAI UNIVERSITY MEGHALAYA, TURA | DR N.G.P. ARTS AND SCIENCE COLLEGE (AUTONOMOUS), Commatore | SDM COLLEGE OF BUSINESS MANAGEMENT, MANGALURU | BISHOP HEBER COLLEGE (AUTONOMOUS), TIRUCHIRAPPALLI | SRI KRISHNA ARTS & SCIENCE COLLEGE (AUTONOMOUS), Commatore | TULA'S INSTITUTE, THE ENGG & MGMT COLLEGE, DEHRADUN | PARUL INSTITUTE OF BUSINESS ADMINISTRATION, VADODARA | MM INSTITUTE OF MANAGEMENT , AMBALA | SCHOOL OF MANAGEMENT & COMMERCE, SANSKRITI UNIVERSITY, MATHURA | CAUVERY COLLEGE, VIRAJPET, KARNATAKA | RATHINAM COLL. OF ARTS & SCIENCE (AUTONOMOUS), Combatore | VIDYASAGAR INSTITUTE OF MANAGEMENT, BHOPAL | HINDUSTAN COLLEGE OF ARTS & SCIENCE, CHENNAI | DEVKI DEVI JAIN MEMORIAL COLLEGE FOR WOMEN, LUDHIANA | GOVT COLLEGE, KULLU | MMK AND SDM MAHILA MAHA VIDYALAYA. MYSURU | INDIRA COLLEGE OF COMMERCE & SCIENCE. PUNE | RAMA PG COLLEGE. HICKNOW | SCHOOL OF BUSINESS, GALGOTIAS UNIVERSITY, GREATER | ST XAVIER'S COLLEGE, MAPUSA, GOA | AXIS INSTITUTE OF HIGHER EDUCATION, KANPUR | AMITY BUSINESS SCHOOL, GWALIOR | NALLAMUTHU COLLEGE OF ARTS & SCIENCE, POLLACHI, TN | ISLAMIA COLLEGE OF SCIENCE & COMMERCE, SRINAGAR | SSMRV DEGREE COLLEGE, BENGALURU | PODDAR INTERNATIONAL COLLEGE, JAIPUR | UTTARANCHAL INSTITUTE OF MANAGEMENT, DEHRADUN | DON BOSCO COLLEGE, PANJIM | MARATHWADA MITRAMANDAL'S COLL. OF COMMERCE, PUNE | INDIAN INSTITUTE OF MGMT AND COMMERCE, HYDERABAD | | INSTITUTE AND CITY | | |
| 100.8 | 14.5 | 107.2 | 108.3 | 154.6 | 143.8 | 184.0 | 105.8 | 181.3 | 74.9 | 129.7 | 146.8 | 172.5 | 147.2 | A | 83.9 | 85.5 | 147.9 | 112.9 | 154.5 | 141.9 | 143.2 | | 153.9 | 149.0 | 145.7 | 157.7 | 148.7 | 63.3 | 162.4 | 139.0 | 99.1 | 172.4 | 164.0 | 166.1 | 162.0 | 91.5 | 157.0 | E 158.6 | 156.9 | 240 | GOVERNAN | INTAKE QUALITY & | |
| 108.8 | 101.3 | 127.0 | /5.1 | 24.5 | 84.7 | 59.3 | 134.6 | 79.5 | 107.3 | 74.2 | 106.9 | 136.4 | 118.9 | 131.5 | 114.2 | 103.5 | 105.4 | 190.8 | 123.5 | 196.1 | 139.9 | 144.4 | 79.0 | 30.2 | 150.0 | 145.4 | 136.0 | 142.0 | 20.6 | 158.5 | 134.8 | 155.8 | 181.7 | 140.8 | 152.5 | 129.0 | 145.2 | 146.6 | 150.3 | 270 | | ACADEMIC | A second s |
| 97.8 | 72.6 | 87.3 | 121.4 | 82.9 | 101,4 | 113.1 | 90.2 | 107.6 | 97.3 | 59.8 | 123.9 | 0.15 | 99.2 | 117.8 | 128.0 | 88.3 | 125.4 | 142.2 | 128.1 | 151.2 | 111 | 113.1 | 87.6 | 66.9 | 102.1 | 59.9 | 115.7 | 101.3 | 74.1 | 126.1 | 127.6 | 122.8 | 127.3 | 121.5 | 121,9 | 122.1 | 1 | - | | | | IIC TURE & LIVING | And the P Design of the P Desi |
| 70.1 | 68.1 | 53.7 | 55.7 | 71.8 | 98.2 | 79.3 | 148.8 | 112.0 | 157.9 | 99.8 | 70.7 | 105.8 | 55.1 | 102.1 | 147.3 | 67.9 | 65.3 | 142.1 | 99.7 | 155.0 | 106.5 | 101.4 | 106.4 | 67.7 | 116.6 | 61.0 | 118.3 | 65.0 | 116.3 | 125.5 | 139.9 | 106.1 | 111.4 | 10./ | | | | 1 | | | 2 | INNO PERET | nenel |
| 172.6 | 169.9 | 196.0 | 159.5 | 108.6 | 172.3 | 164,7 | 123.3 | 124.6 | 174.4 | 146.0 | 182.1 | 176.6 | 115.6 | 177.5 | 215.5 | 127.9 | 134.0 | 207.5 | 165.3 | 165.2 | .177.1 | 167.3 | 25.2 | 217.7 | 175.3 | 145.1 | 171.8 | | | | | 1 | | | | | | | 201 | 99. 1 | 210 | & LEADERSHIP PRO | MALITY |
| 550.1 | 559.4 | 571.2 | 578.2 | 442.4 | 600.4 | 600.4 | 602.7 | 605.0 | 611.8 | 509.5 | 630.4 | 642.3 | 536.0 | 673.0 | 688.9 | 473.1 | 578.0 | 5 795.5 | 114 | Sec. 1 | | | | | 1263 | | | 133.0 | 3 | 20 | | | | | 0.00 | 116.8 | 186.1 | 175.3 | 205.5 | 198.3 | 300 | PROGRESSION & PLACEMENT | CAREER |
| 0.0 | 0.0 | 0.0 | 0.0 | 135.9 | 0.0 | 0.0 | 0.0 | 0.0 | 0.0 | 113.1 | 4 0.0 | 3 0.0 | 0 126.4 | 0 0.0 | .9 0.0 | .1 246.8 | .0 215.2 | | | | | | 452.1 4 | | | | | | - | | 704.3 | 690 3 | 722.1 | 746.9 | 737.1 | 738.4 | 623.6 | 688.7 | 737.8 | 712.6 | 1,200 | | |
| 55 | 552 | 577.8 | 57 | 57 | 601 | 60 | 818 | 6 | 81 | 1 672 | 630 | | .4 662 | 0 673 | 8 | 5.8 7 | 5.2 1 | 0.0 | | 2 | | | 429.9 | | 219.8 | | | | 375.7 | 431.3 | 256.9 | 774 0 | 246.7 | 231.6 | 247.1 | 248.1 | 366.0 | 301.7 | 253.5 | 283.8 | 800 | SCORE SCORE | PERCEPTUA |
| | | | | | | | 100.00 | 1 | | 03 | | 100 | 1 | 23 | 8.9 | 9.9 | 32 | 355 | 2008 | - BDB | Con la | B | 882.0 | 996 | | 19 | 344 | 2 | | | | | | 9 | 8 | | 8 | 18 | 8 | 5 | 2,0 | 58 | |


The above ranking is based on objective and perceptual survey data. Only colleges that offer a full-time undergraduate programme and have submine objective data of minimum three graduated batches have been ranked. All scores have been rounded off to one decimal place, this may result in rouning off errors while adding the parameter-wise score. The colleges not ranked during perceptual survey have got nil marks in perceptual solutions in the colleges of ranked during perceptual survey have got nil marks in perceptual survey have got nil marks have got nil marks in perceptual survey have got nil marks in perceptual survey have got nil marks in perceptual survey have got nil marks have got nil marks have got nil marks have got nil marks have got nin perceptual survey have got nil marks have got nin

Rankings are based on objective and perceptual survey data. Only colleges that offer a full-time undergraduate programme and submitted their obje tive data of minimum three graduated batches were ranked. All scores have been rounded off to one decimal place, this may result in rounding-c errors while adding the parameter-wise score. The colleges not ranked during perceptual survey have got nil marks in perceptual sco

| , | (| | • | • | - | - | 1 | (| • | (| | - | - | | • | (- | | ← | 1 | , | • | • | • | • | • | | -> | -> | • | • | , | -> | | | 4 | 4 | 4 | | 4 | | | | |
|---|--|---------------------------|----------------------------------|--|--|--------------|---|---|---|--|-------------|--|-------|---------------------------------|---|----------------------------|--|--------------------------------|---|----------------------------------|--|---|--|----------------------------|--|--|--|--|-----------------------------------|---|-----------------------------|--|--|---|--|---|--|--|-------|--|--|-----|--------------------|
| 80 | 79 | 78 | 11 | 9 | 36 | 7 | 74 | 73 | 72 | 71 | 2 | 50 | 3 | 68 | 61 61 | R R | 65 | R.A. | 63 | 62 | 61 | 60 | 59 | 58 | 57 | ų | ម្ម | 54 | 53 | 52 | 51 | 50 | 419 | 48 | 47 | 46 | 45 | 44 | 43 | 42 | 4 | 201 | |
| ą | 68 | 74 | - | 5 9 | 67 67 | B | Ą | 66 | 65 | 62 | 80 | 5 3 | 2 : | 2 2 | 5 | 2 | ₹ : | 49 | NP | N | 5 | 48 | 50 | 4 | 1 | | 5 | ង | 4 | 42 | Ę | 53 | Ę | Ą | 81 | 34 | 39 | 46 | \$ | Ŋ | 32 | | OVERALL |
| NR N & D ARTS & SCIENCE COLLEGE COMBATORE | A.T.V.V.MANDALS, B.D.KALE MAHAVIDHYALAYA, PUNE | DON BOSCO COLLEGE, PANAJI | DAV CENTENARY COLLEGE, FARIDABAD | RUSART GULLEGE OF ARIS & SCIENCE, SALCETE, GOA | MMA & SUM MANILA MANA VIUTALATA, MYSURU | | RATHINAM COLLEGE OF ARTS & SCIENCE. COMMATORE | M.E.S. COLLEGE OF ARTS & COMMERCE, VASCO-DA-GAMA, GOA | SARDAR PATEL MAHAVIDYALAYA, CHANORAPUR, MAHARASHTRA | HINDUSTAN COLLEGE OF ARTS & SCIENCE, CHENNAI | MAPUSA, GOA | PARIONAAR CULLEGE UF GLUBAL EACELLENGE, JAIPUR | | DAV COLLEGE COD MOMEN FEOOLEDIN | GORI ABTS & SCIENCE COLL EGE (ALITONOMOLIS) EDONE | CIIDANA COLLECE DENGALIBUI | INDIRA COLLEGE OF COMMERCE & SCIENCE, PUNE | BUSINESS MANAGEMENT, MANGALURU | SHRI DHARMASTHALA MANJUNATHESHWARA COLLEGE OF | ST XAVIER'S COLLEGE, MAPUSA, GOA | NATUBHAI V. PATEL COLLEGE OF PURE AND APPLIED Sciences , Vallabh Vidyanagar , Gujarat | MUTHAYAMMAL COLLEGE OF ARTS & SCIENCE, NAMAKKAL | DEPT OF COMP. APPLICATION, ICFAI UNIVERSITY, GANGTOK | T. JOHN COLLEGE, BENGALURU | SRI KANYAKA PARAMESWARI ARTS & SCIENCE COLLEGE FOR Women, Chennai | UT I RANCHAL INSTITUTE OF MANAGEMENT, DEHRADUN | KONGU ARTS & SCIENCE COLLEGE (AUTONOMOUS), ERODE | MARATHWADA MITRAMANDAL'S COLL. OF COMMERCE, PUNE | ST WILFRED'S P.G. COLLEGE, JAIPUR | KOVAI KALAIMAGAL COLLEGE OF ARTS & SCIENCE, COMBATORE | DAV COLLEGE, ABOHAR, PUNJAB | INSTITUTE OF ENGG & TECH., GLA UNIVERSITY, MATHURA | BBK DAV COLLEGE FOR WOMEN, AMRITSAR | CHITKARA UNIV. INST. OF ENGG & TECH., PATIALA | GURU NANAK COLLEGE (AUTONOMOUS), CHENNAI | SACRED HEART COLLEGE (AUTONOMOUS), TIRUPATTUR | SRI KRISHNA ARTS & SCIENCE COLLEGE, COIMBATORE | DRS.N.S. RAJALAKSHMI COLL. OF ARTS & SCIENCE, Community | | BISHOP HEBER COLLEGE (AUTONOMOUS), TIRUCHIRAPPALLI | 2 SIVANANDA SARMA MEMORIAL R.V. COLLEGE, RENGALURU | a | INSTITUTE AND CITY |
| 100 | 8 | 116.0 | | 30 | 1 | 2.0 | E. | 122.6 | Z | 15,4 | 5 | 1 | 1.001 | 196 | 181 | 18 1 | | 867. | 14 2] | 123.9 | HEJO | 135,8 | TI9.3 | 131 | - A | 102,4 | 28.9 | 138,9 | 813 | RE 146.6 | HC) | 126.9 | 56.4 | 1020 | 5 | 1 | 139.3 | 2001 | | 132.6 | 156.7 | 210 | QUALITY & |
| | 142.0 1 | 142.4 | N STA | | 1. 1. 1. 1. 1. 1. 1. 1. 1. 1. 1. 1. 1. 1 | 1 | 5112 2516 | | 145.3 | 156.1 | <u>F</u> | | | 71/1 | <u> </u> | 5 | E 9 | 12 1 | Ę | 80.8 | 153.4 | 173,4 | 55. | 167,7 | 144.5 | 145.5 | 150.9 | 156.5 | 184.5 | 150.1 | 201.9 | 155.6 | 143.9 | 218.1 | 163.3 | 148.9 | 172.2 | 167.7 | 143.9 | 119.0 | 144.9 | 270 | CE EXCELLENCE |
| 110 | 124.2 | 151.3 | 44.4 | 130.2 | 102 | | IR1 | N2R | 128,0 | Ha. | | | 440 | 1.70 | 3 5 | | 7 | 8 | 5 | 196,4 | 1675 | 160,0 | 5 2 | 2 | Æ | 172.1 | 1607 | 153 | 168.3 | 194.8 | 828 | B 2 | 101,4 | 208.3 | 160.4 | 187.5 | 204.8 | 15 | 156.7 | 130.1 | 161.3 | 240 | CE EXPERIENCE |
| | | 84.9 | Ð | E | 88.0 | 141.0 | | 8 | <u>æ</u> | 75.4 | 108.5 | 116.9 | 12 | 3.0 | | 2 7 N | 40.) | B | 106.5 | 90.2 | 125.9 | 90.3 | 137.5 | 123.5 | 137.3 | 106.7 | 116.0 | 109.7 | 109.8 | 134.6 | 115.3 | 91.0 | 71.0 | 136.2 | 90.6 | 78.3 | CMI | 107,4 | 106.5 | 41.8 | E | 180 | 8 |
| 1915 | | | | 156.4 | 175.4 | | 1 | | | 8 | 80.6 | 173,0 | 5/6 | | | 7101 | 101 | 100 | 203.1 | 207,4 | 2 | RI | E | TAS | 518 | 753 | 172 | 200 | 130 | R | and a second | 77.2 | 979 | 118.8 | | 13 | 190,4 | | ZIA. | 1123 | H. | | - |
| | | 100 | 1 | 676.6 | 655 | 179.1 | 51/9 | | BBB | 674.4 | 703.9 | 699.0 | 84.5 | 725.7 | 883.9 | JUL J | 134.3 | ž | 639.4 | 608.7 | 751.0 | 735.9 | 745.4 | 123 | 154.5 | 25 | 128.7 | 720,7 | 785.5 | 801.4 | 2 E E | 745.2 | 670.6 | 783.4 | and | and the second | | | | | | 10 | EMENT |
| | ; 2 | 2 | 2460 | 2 | 125 | 8 | 10.3 | ! { | | 3 | 8 | 84 | 2 | 82 | | 1 | | | 12 | 254.0 | 25 | HAT3 | 10H | 1972 | ž | PE | | 2239 | 209.5 | E | | 1.70 | | | | | | 125.00 | | | | | |
| /33.3 | | 882 | 70.4 | 778.6 | 779.(| 5 | /81. | 1 2 | | 191 | 79; | 79 | 8 | 8 | 9 | | 0 00 | | | TER BA | 1. 1997 (S. 1997) | 1586 | 1000 | e militai | and the second | | | | 5 | - | 5 | D | 344.2 | ED3 | XAJ | 36.3 | 2001 | | 12 | 1.076 | 40.4 | | |

TOP 80 BEST COLLEGES **>>> BCA**

•



TOP 30 BEST COLLEGES >>> FASHION •••

| 1 | ' | 1 | + | • | F | ← | + | > | > | 1 | < | - 1 | | | - | 1 | 1 | | F - | 1 | 1 | | 1 | 1 | 1 | (- | » (| C 1 | : 1 | : 1 | |
|--|--|---------------------------------------|---|---|---|---|--|---|---|---|--|--|--|---|----------------------|---|-------------------------------------|---|---|-----------------------|--|-------------|---|--------------------------|---|---|---|---|--|---|-----------------------------|
| 30 | 29 | 28 | 27 | 26 | 3 | 25 | 24 | 23 | 22 | 21 | 20 | 19 | 18 | 17 | 16 | ज | 14 | 3 | | ; = | 3 | | - | | | ~ <u>~</u> | 7 4 | . co | 2 | _ | RANK 2019 |
| ₹ | Ę | Ą | 26 | D | 8 8 | 23 | 21 | 24 | 27 | ₹ | 8 | 5 | Ą | NP* | 1 | । ज | 14 | 77 | | : = | 10 | c | | | | л а | | <u>س</u> . | 2 | _ | DVERALL RANK 2018 |
| BISHOP APPASAMY COLLEGE OF ARTS & SCIENCE, | DR N.G.P. ARTS & SCIENCE COLLEGE (AUTONOMOUS), Coimbatore | KANYA MAHA VIDYALAYA (KMV), JALANDHAR | DR S. N.S. RAJALAKSHMI COLLEGE OF ARTS & SCIENCE (Autonomous), combatore | SRI KRISHNA ARTS & SCIENCE COLLEGE, COMBATORE | יוור כאן סווע מטרדרער סו סטובחטר, שרחשארטחט | THE OXEORD COLLEGE DE SCIENCE RENGALIDI | AXIS INSTITUTE OF FASHION TECHNOLOGY, KAMPUR | B.B.K. D.A.V. COLLEGE FOR WOMEN, AMRITSAR | AMITY SCHOOL OF FASHION TECHNOLOGY, LUCKNOW | NORTHERN INDIA INSTITUTE OF FASHION TECHNOLOGY, Mohali | FASHION & APPAREL DESIGN, T. JOHN COLLEGE, BENGALURU | NEHRU ARTS & SCIENCE COLLEGE, COIMBATORE | IMS DESIGN & INNOVATION ACADEMY, NOIDA | NIFT-TEA COLLEGE OF KNITWEAR FASHION, TIRUPPUR, TAMIL NADU | PEARL ACADEMY, NOIDA | ARMY INSTITUTE OF FASHION & DESIGN, BENGALURU | SYMBIOSIS INSTITUTE OF DESIGN, PUNE | J.D. INSTITUTE OF FASHION TECHNOLOGY, BENGALURU | AMITY SCHOOL OF FASHION TECHNOLOGY, NOIDA | PEARL ACADEMY, JAIPUR | NATIONAL INSTITUTE OF FASHION TECHNOLOGY, Bhubaneswar | GANDHINAGAR | NATIONAL INSTITUTE OF FASHION TECHNOLOGY, KOLKATA | FEARL ACADEMY, NEW DELHI | MAIJUNAL INSTITUTE OF FASHION TECHNOLOGY, PATNA | NATIONAL INSTITUTE OF FASHION TECHNOLOGY, HYDERABAD | NATIONAL INSTITUTE OF FASHION TECHNOLOGY, CHENNAI | NATIONAL INSTITUTE OF FASHION TECHNOLOGY, BENGALURU | NATIONAL INSTITUTE OF FASHION TECHNOLOGY, MUMBAI | NATIONAL INSTITUTE OF FASHION TECHNOLOGY, NEW DELHI | INSTITUTE AND CITY |
| 98.5 | 99.7 | 107.9 | 102.8 | 104.5 | 171 | 3 | 89.8 | 104.6 | 102.1 | 102.2 | 114.3 | 100.1 | 99.8 | 115.8 | 100.8 | 116.4 | 111.6 | 119.1 | 104.5 | m.7 | 114.2 | 128.2 | 122.8 | 126.4 | 125.5 | 118.5 | 122.1 | 128.0 | 132.6 | 133.5 | OUALITY & GOVERNANCE |
| 121.1 | 83.6 | 106.5 | 111.6 | 110.7 | 136.6 | | 146.5 | 108.6 | 138.1 | 164.7 | 139.3 | 126.2 | 139.8 | 103.7 | 147.9 | 147.1 | 150.3 | 158.7 | 155.6 | 194.9 | 206.6 | 233.9 | 224.4 | 233.5 | 215.7 | 175.8 | 209.6 | 251.8 | 253.9 | 259.7 | ACADEMIC Excellence |
| 93.7 | 96.8 | 106.5 | 120.2 | 114.4 | 118.0 | | 121.9 | 104.2 | 121.0 | 82,1 | 96.0 | 109.9 | 107.4 | 96.6 | 81.0 | 108.3 | 111.3 | 94.5 | 106.7 | 115.4 | 139.4 | 118.8 | 99.7 | 104.1 | 149.2 | 128.5 | 127.9 | 126.0 | 128.8 | 128.6 | TURE & LIVING Experience |
| 103 3 | 66.3 | 152.9 | 92.8 | 147.0 | 131.4 | 114.0 | 11 <i>1</i> 8 | 152,1 | 86.6 | 141.6 | 177,0 | 140.2 | 177.3 | 105.3 | 118.0 | 120.5 | 133.5 | 180.7 | 121.2 | 202.2 | 205.5 | 168.0 | 122.1 | 157.4 | 140.8 | 159.5 | 148.4 | 181.5 | 185.2 | 210.3 | & LEADERSHIP DEVELOPMENT |
| | 177,4 | 96.8 | 143.2 | 129.8 | 155.4 | 138.0 | 190 0 | 131 4 | 135.9 | 172.0 | 162,4 | 164.6 | 130.9 | 202.2 | 178.5 | 207.9 | 153.4 | 158.8 | 231.5 | 212.8 | 233.3 | 204.0 | 216.7 | 200.5 | 250.6 | 217.5 | 231.4 | 226.9 | 263.7 | 267.5 | PROGRESSION & PLACEMENT |
| and the second | 523.8 | 570.6 | 570.6 | 606.4 | 654.1 | 611.0 | 000.0 | Rnn o | 583.7 | 662.6 | 689.0 | 641.0 | 655.2 | 623.6 | 626.2 | 700.2 | 660.1 | 711.8 | 719.5 | 837.0 | 899.0 | 852.9 | 785.7 | 821.9 | 881.8 | 799.8 | 839.4 | 914.2 | 964.2 | 999.6 | SCORE |
| | 1 | • | 14.3 | 14.3 | 19.6 | 110.2 | 120.2 | 196.0 | 143.9 | 72.8 | 110.9 | 206.4 | 302.3 | 386.2 | 414.4 | 412.0 | 559.9 | 542.8 | 540.9 | 611.3 | 563.4 | 637.3 | 708.1 | 683.7 | 626.1 | 708.7 | 706.6 | 767.7 | 765.9 | 790.1 | E R |
| | 523.8 | 570.6 | 584.9 | 620.7 | 673.7 | 721.2 | 121. | | 1776 | 135, | 799.9 | 843 | 957 | 1,009 | | | 122 | 13 | 1.26 | | Z | F | F | 5 | | E | <u></u> | | : = | 2,0 | |

Rankings are based on objective and perceptual survey data. Only colleges that offer a full-time undergraduate programme and submitted the objective data of minimum three graduated batches were ranked. All scores have been rounded off to one decimal place, this may result in roundingenerors while adding the parameter-wise score. The colleges not ranked during perceptual survey have got nil marks in perceptual score to a submitted the second score.

NP: Not participated



TOP 35 BEST COLLEGES >>> SOCIAL WORK

| and the second line of | OVER- ALL RANK | OVERALL RANK | INSTITUTE AND CITY | INTAKE Quality & Governance | ACADEMIC Excellence | INFRASTRUC- Ture & Living Experience | PERSONALITY & LEADERSHIP DEVELOPMENT | CAREER PROGRESSION & PLACEMENT | OBJECTIVE Score | PERCEPTUAL Score | OVERA Scor |
|------------------------|----------------------|-----------------|--|-----------------------------------|------------------------|--|--|--------------------------------------|--------------------|---|---------------|
| | 2019 | 2018 | | 180 | 270 | 210 | 240 | 300 | 1,200 | 800 | 2,0 |
| \leftrightarrow | 1 | 1 | TATA INSTITUTE OF SOCIAL SCIENCES, MUMBAI | 152.8 | 221.8 | 172.0 | 188.2 | 248.8 | 983.6 | 787.1 | 1,770 |
| ↔ | 2 | 2 | DEPT OF SOCIAL WORK, DELHI SCHOOL OF SOCIAL WORK, Delhi University, Delhi | 155.7 | 220.7 | 153.1 | 175.3 | 243.6 | 948.4 | 774.1 | 1,722 |
| \leftrightarrow | 3 | 3 | RAJAGIRI COLLEGE OF SOCIAL SCIENCES, KOCHI | 134.9 | 190.0 | 186.8 | 185.2 | 237.9 | 934.8 | 767.4 | 1,702 |
| \leftrightarrow | 4 | 4 | MADRAS SCHOOL OF SOCIAL WORK, CHENNAI | 113.1 | 157.5 | 137.5 | 182.2 | 223.4 | 813.7 | 718.3 | 1,532 |
| ↔ | 5 | 5 | LOYOLA COLLEGE OF SOCIAL SCIENCES, Thiruvananthapuram | 121.9 | 179.7 | 164.0 | 195.2 | 210.4 | 871.2 | 640.2 | 1,51 |
| 1 | 6 | 1 | DEPARTMENT OF SOCIAL WORK, CENTRE FOR ADVANCED Study, Jamia Millia Islamia, New Delhi | 140.3 | 187.5 | 119.5 | 131.5 | 177.8 | 756.6 | 672.3 | 1,428 |
| 4 | 7 | 6 | DEPARTMENT OF SOCIAL WORK, CHRIST, BENGALURU | 115.5 | 152.9 | 173.1 | 149.1 | 187.6 | 778.2 | 623.8 | 1,402 |
| ↔ | 8 | 8 | MADRAS CHRISTIAN COLLEGE, CHENNAI | 139.9 | 183.0 | 157.7 | 210.1 | 204.2 | 894.9 | 456.8 | 1,35 |
| 1 | 9 | 10 | DEPT OF SOCIOLOGY, BANARAS HINDU UNIVERSITY, VARANASI | 126.8 | 152.4 | 144.5 | 116.0 | 182.8 | 722.5 | 613.8 | 1,338 |
| ↑ | 10 | 11 | DEPARTMENT OF SOCIAL WORK, LOYOLA COLLEGE, CHENNAI | 121.1 | 161.9 | 152.7 | 146.9 | 161.4 | 744.0 | 466.8 | 1,210 |
| 1 | 11 | 14 | DEPT OF SOCIAL WORK, ALIGARH MUSLIM UNIVERSITY, ALIGARH | 138.0 | 153.7 | 139.8 | 137.0 | 263.2 | 831.7 | 348.0 | 1,179 |
| ↑ | 12 | 13 | KRISTU JAYANTI COLLEGE, BENGALURU | 112.4 | 182.7 | 187.9 | 166.7 | 224.1 | 873.8 | 259.1 | 1,132 |
| 4 | 13 | 12 | STELLA MARIS COLLEGE (AUTONOMOUS), CHENNAI | 116.8 | 136.2 | 141.3 | 130.5 | 135.2 | 660.0 | 472.4 | 1,132 |
| - | 14 | NP | DEPARTMENT OF SOCIAL WORK, SCHOOL OF SOCIAL SCIENCES, CENTRAL UNIVERSITY OF RAJASTHAN, AJMER | 109.1 | 184.3 | 154.2 | 75.9 | 139.4 | 662.9 | 467.9 | 1,130 |
| 1 | 15 | 16 | UDAIPUR SCHOOL OF SOCIAL WORK, UDAIPUR | 112.5 | 134.5 | 118.4 | 115.6 | 167.3 | 648.3 | 467.9 | 1,116 |
| ↑ | 16 | 17 | SCHOOL OF SOCIAL WORK, ROSHNI NILAYA, MANGALURU | 100.9 | 150.3 | 137.4 | 130.5 | 157.5 | 676.6 | 435.1 | 1,111 |
| ♦ | 17 | 15 | SACRED HEART COLLEGE, TIRUPATTUR, TAMIL NADU | 115.7 | 152.6 | 153.3 | 166.8 | 157.3 | 745.7 | 350.2 | 1,095 |
| 1 | 18 | 19 | BPHE SOCIETY'S CENTRE FOR STUDIES IN RURAL DEVELOP- MENT, INST. OF SOCIAL WORK & RESEARCH, AHMEDNAGAR, Maharashtra | 91.5 | 130.3 | 136.6 | 115.8 | 133.5 | 607.7 | 452.5 | 1,060 |
| ↓ | 19 | 18 | ST ALOYSIUS COLLEGE (AUTONOMOUS), MANGALURU | 111.6 | 137.3 | 147.4 | 118.0 | 132.9 | 647.2 | 400.6 | 1,047 |
| - | 20 | NP | MSW PROGRAMME, PRASANNA SCHOOL OF PUBLIC HEALTH, Mahe, Manipal | 113.8 | 182.7 | 172.7 | 157.0 | 108.2 | 734.4 | 246.4 | 980. |
| ↓ | 21 | 20 | AIMS INSTITUTES, BENGALURU | 107.5 | 151.6 | 146.7 | 152.4 | 156.9 | 715.1 | 226.4 | 941. |
| ↓ | 22 | 21 | ST JOSEPH'S COLLEGE (AUTONOMOUS), BENGALURU | 101.2 | 125.2 | 138,4 | 180.0 | 127.3 | 672.1 | 87.5 | 759. |
| - | 23 | NP* | VIMALA COLLEGE (AUTONOMOUS), THRISSUR | 115.6 | 136.7 | 135.2 | 102.3 | 156.1 | 645.9 | 97.7 | 743. |
| 1 | 24 | 25 | SRI DHARMASTHALA MANJUNATHESHWARA COLLEGE, Ujire, karnataka | 100.7 | 119.3 | 155,5 | 108.5 | 121.2 | 605.2 | 131.0 | 736. |
| • | 25 | 22 | BHARATA MATA COLLEGE, KOCHI | 90.9 | 131.3 | 131.6 | 114.4 | 155.5 | 623.7 | 62.3 | 686 |
| • | 26 | 24 | THE OXFORD COLLEGE OF ARTS, BENGALURU | 87.0 | 136.9 | 135.0 | 134.6 | 113.4 | 606.9 | 47.6 | 654 |
| V | 27 | 23 | PATRICIAN COLLEGE OF ARTS & SCIENCE, CHENNAI | 83.5 | 116.4 | 125.1 | 107.3 | 134.3 | 566.6 | 77.4 | 644 |
| ↓ | 28 | 26 | HINDUSTAN COLLEGE OF ARTS & SCIENCE, CHENNAI | 91.8 | 96.3 | 137.6 | 144.5 | 94.5 | 564.7 | 76.2 | 640. |
| V | 29 | 27 | NALLAMUTHU GOUNDER MAHALINGAM COLLEGE, POLLACHI | 102.5 | 122.9 | 139.3 | 104.8 | 125.1 | 594.6 | 13.1 | 607. |
| - | 30 | NP | SRI KRISHNA ARTS & SCIENCE COLLEGE, COIMBATORE | 90.7 | 101.7 | 147.1 | 87.5 | 148.9 | 575.9 | - | 575. |
| - | 31 | NP Side | SHRIMATHI DEVKUNVAR NANALAL BHATT VAISHNAV College for Women, _{Chennai} | 101.0 | 84.1 | 128.7 | 101.9 | 107.0 | 522.7 | - | 522. |
| - | 32 | NP | SHREE NARAYANA GURU COLLEGE, COIMBATORE | 91.2 | 127.8 | 130.4 | 61.1 | 105.1 | 515.6 | | 515. |
| - | 33 | NP | NAZARETH COLLEGE OF ARTS & SCIENCE, CHENNAI | 74.1 | 89.9 | 87.2 | 130.3 | 122.7 | 504.2 | 1997 - 1997 1097 - 1997 1997 - 1997 | 504. |
| ~ | 34 | NP | BISHOP APPASAMY COLLEGE OF ARTS & SCIENCE, COIMBATORE | 71.6 | 133.2 | 102.6 | 83.7 | 90.3 | 481.4 | | 481.4 |
| ~ | 35 | NP | NEF COLLEGE OF MANAGEMENT & TECHNOLOGY, GUWAHATI | 58.4 | 91.7 | 99.4 | 106.5 | 112.9 | 468.9 | | 468.9 |

Rankings are based on objective and perceptual survey data. Only colleges that offer a full-time postgraduate programme and submitted objective data minimum three graduated batches were ranked. All scores have been rounded off to one decimal place, this may result in rounding-off errors while additionation three graduated batches were ranked. All scores have been rounded off to one decimal place, this may result in rounding-off errors while additionation three graduated batches were ranked. All scores have been rounded off to one decimal place, this may result in rounding-off errors while additionation three graduated batches were ranked. All scores have been rounded off to one decimal place, this may result in rounding-off errors while additionation three graduated batches were ranked. All scores have been rounded off to one decimal place, this may result in rounding-off errors while additionation three graduated batches were ranked. All scores have been rounded off to one decimal place, this may result in rounding-off errors while additionation three graduated batches were ranked. All scores have been rounded off to one decimal place, this may result in rounding-off errors while additionation three graduated batches were ranked. All scores have been rounded off to one decimal place three graduated batches were ranked. All scores have been rounded off to one decimal place, this may result in rounding-off errors while additionation three graduated batches were ranked. All scores have been rounded off to one decimal place three graduated batches were ranked. All scores have been rounded off to one decimal place three graduated batches were ranked. All scores have been rounded off to one decimal place three graduated batches were ranked with three graduated batches were ranked. All scores have been rounded off to one decimal place three graduated batches were ranked batches were ranked were ranked batches were rank



→ SCIENCE

The college focuses on hands-on learning. Initiatives such as birdwatching and heritage walks form a part of the method of curriculum

| 2 | GAINERS Colleges that have many leap over the previou | | gest 🤳 |
|---|--|----------------|-----------------|
| | COLLEGE | RANK IN 2020 | RANK IN 2019 |
| 1 | M.S. RAMAIAH COLLEGE OF ARTS, SCIENCE & COMMERCE, Bengaluru | 39 | 49 |
| 2 | ST JOSEPH'S COLLEGE (AUTONOMOUS), Bengaluru | 13 | 19 |
| 3 | | 70 | م |
| | SHIVAJI COLLEGE, New Delhi | 32 | 37 |
| | Colleges ranked among t | | |
| | | op 100 in 2020 | |
| | Colleges ranked among t | op 100 in 2020 | |
| | Colleges ranked among t EWENTRANTS AMONG TOP | op 100 in 2020 |) and 2019 |
| | Colleges ranked among t EWENTRANTS AMONG TOP | op 100 in 2020 |) and 2019 ↓ |

| - | instruction | |
|---|---|--|
| • | | |
| * | | |
| | | |
| | • | |

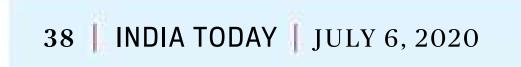
and the second second state of the second second

| - | OP | |
|---|--|------------|
| 1 | EMERGING COLLEGES OF THIS CENTURY | ↓ |
| | COLLEGE | CITY |
| 1 | KRISTU JAYANTI COLLEGE | Bengaluru |
| 2 | ST WILFRED'S PG COLLEGE | Jaipur |
| 3 | MANIPAL SCHOOL OF LIFE SCIENCES | Manipal |
| 4 | S.K. SOMAIYA COLLEGE OF ARTS, SCIENCE & COMMERCE | Mumbai |
| 5 | SCHOOL OF SCIENCES, JAIN (DEEMED TO BE UNIVERSITY) | Bengaluru |
| 6 | VIVEKANANDA COLLEGE, MADHYAMGRAM | Kolkata |
| 7 | SRI KRISHNA ARTS & SCIENCE COLLEGE (AUTONOMOUS), | Coimbatore |
| 8 | DR N.G.P. ARTS & SCIENCE COLLEGE, | Coimbatore |
| 9 | ST JOSEPH'S DEGREE & PG COLLEGE, | Hyderabad |






Colleges whose first batch graduated in or after 2000 were considered



www.readwhere.com

| | COLLEGES WITH | | JUUKJE FEE | |
|--|--|---|--|----------------------------------|
| | COLLEGE | | CITY | FEE FOR THE Entire Course (₹) |
| 1 | ISABELLA THOBURN COLLEGE | | Lucknow | 3,000 |
| 2 | NALLAMUTHU GOUNDER MAHALING | AM COLLEGE | Coimbatore | 4,725 |
| 3 | V.O. CHIDAMBARAM COLLEGE | | Thoothukkudi, Tamil Nadu | 5,431 |
| 4 | BETHUNE COLLEGE | | Kolkata | 6,491 |
| 5 | STELLA MARIS COLLEGE (AUTONON | AOUS) | Chennai | 6,890 |
| 6 | SACRED HEART COLLEGE (AUTONOM | OUS), THEVARA | Kochi | 6,970 |
| 7 | BAJAJ COLLEGE OF SCIENCE | | Wardha | 7,830 |
| 8 | ST XAVIER'S COLLEGE FOR WOMEN, | ALUVA | Kochi | 8,040 |
| 9 | MG SCIENCE INSTITUTE | | Ahmedabad | 8,215 |
| 1(| MADRAS CHRISTIAN COLLEGE | ,,,,,,,,,,,,,,,,,,,,,,,,,,,,,,,,,,,,,,, | Chennai | 9,554 |
| | | | | |
| | OLLEGES WITH BEST N EMALE STUDENT RATI | | Solleges with hig No. of student soc | |
|) F | EMALE STUDENT RATI | | NO. OF STUDENT SOC | CIETIES Soc |
|) F Colle DAV SCH | EMALE STUDENT RATI | iO CITY Chandigarh | NO. OF STUDENT SOC COLLEGE | CIETIES Soc |
|) F Colle Dav Sch (dee | EGE COLLEGE SECTOR-10 OOL OF SCIENCES, JAIN | IO CITY CITY Chandigarh Bengaluru Abmedabad | NO. OF STUDENT SOC COLLEGE MOUNT CARMEL COLLEGE (AUTONOMO ST STEPHEN'S COLLEGE, Delhi | CIETIES Soc |
| DAV Coll DAV Sch (Dee St X RAN | EGE COLLEGE SECTOR-10 OOL OF SCIENCES, JAIN MED TO BE UNIVERSITY) | CITY Chandigarh Bengaluru Ahmedabad | NO. OF STUDENT SOC COLLEGE MOUNT CARMEL COLLEGE (AUTONOMO ST STEPHEN'S COLLEGE, Delhi | CIETIES Soc |

🕂 Narahirahitan Kandulan (Kandulan) (Kandulan) (Kandulan)











HINDU COLLEGE
 MIRANDA HOUSE
 ST STEPHEN'S COLLEGE

MUMBAI

 SVKM'S MITHIBAI COLLEGE OF ARTS, CHAUHAN INSTITUTE OF SCIENCE & AMRUTBEN JIVANLAL COLLEGE OF COMMERCE & ECONOMICS (AUTONOMOUS)
 KISHINCHAND CHELLARAM COLLEGE
 SOPHIA COLLEGE FOR WOMEN (AUTONOMOUS)

KOLKATA

 VIVEKANANDA COLLEGE, MADHYAMGRAM
 J.D. BIRLA INSTITUTE
 BETHUNE COLLEGE

CHENNAI

MADRAS CHRISTIAN COLLEGE
 LOYOLA COLLEGE (AUTONOMOUS)

BENGALURU

- **1.** DEPARTMENT OF SCIENCES, CHRIST (DEEMED TO BE UNIVERSITY)
- **2.** ST JOSEPH'S COLLEGE (AUTONOMOUS)

3. MOUNT CARMEL COLLEGE (AUTONOMOUS)

PUNE

- **1.** ST MIRA'S COLLEGE FOR GIRLS
- **2.** INDIRA COLLEGE OF COMMERCE & SCIENCE
- **3.** ABEDA INAMDAR SENIOR COLLEGE OF ARTS, SCIENCE & COMMERCE

HYDERABAD

- **1.** ST FRANCIS COLLEGE FOR WOMEN
- **2.** ST ANN'S COLLEGE FOR WOMEN
- **3.** ST JOSEPH'S DEGREE & PG COLLEGE

CHANDIGARH

1. GOSWAMI GANESH DUTTA S.D. COLLEGE

2. MEHR CHAND MAHAJAN DAV College for women

AHMEDABAD

ST XAVIER'S COLLEGE (AUTONOMOUS),
 MG SCIENCE INSTITUTE
 GOVERNMENT SCIENCE COLLEGE



JAIPUR

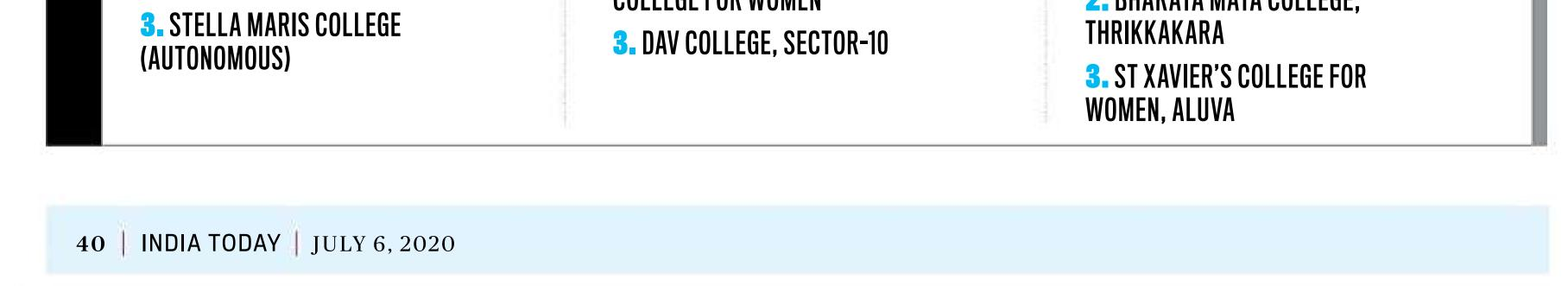
- **1.** ST WILFRED'S PG COLLEGE
- **2.** S.S. JAIN SUBODH PG COLLEGE (AUTONOMOUS)
- **3.** PODDAR INTERNATIONAL COLLEGE

COIMBATORE

- **1.** SRI RAMAKRISHNA COLLEGE OF ARTS & SCIENCE
- **2.** SRI RAMAKRISHNA MISSION Vidyalaya College of Arts & Science
- **3.** SRI KRISHNA ARTS & SCIENCE COLLEGE (AUTONOMOUS)

KOCHI

 SACRED HEART COLLEGE (AUTONOMOUS), THEVARA
 BHARATA MATA COLLEGE,



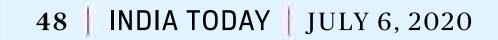




→ RANKS & SCORES OF COLLEGES

→ SCIENCE

| | OVER- All Rank 2020 | OVERALL Rank 2019 | COLLEGE AND CITY | INTAKE QUALITY & Governance | ACADEMIC Excellence | INFRASTRUC- Ture & Living Experience | PERSONALITY & LEADERSHIP DEVELOPMENT | CAREER Progression & Placement | OBJECTIVE Score | PERCEPTUAL Score | SCORE |
|---|------------------------------|-------------------------|--|-----------------------------------|------------------------|--|--|--------------------------------------|--------------------|---------------------|--------|
| | LULU | | | 250 | 250 | 175 | 175 | 150 | 1,000 | 1,000 | 2,000 |
| - | 45 | NP | LAKSHMIBAI COLLEGE, NEW DELHI | 151.8 | 147.8 | 114.8 | 72.7 | 118.3 | 605.4 | 697.1 | 1302.5 |
| ↓ | 46 | 44 | ST JOSEPH'S COLLEGE (AUTONOMOUS), TIRUCHIRAPPALLI, TN | 183.4 | 158.1 | 98.9 | 78.6 | 92.3 | 611.3 | 690.3 | 1301.0 |
| Ļ | 47 | 41 | FACULTY OF LIFE SCIENCES, ALIGARH MUSLIM UNIVERSITY, ALIGARH | 126.3 | 185.0 | 126.8 | 57.4 | 71.4 | 566.9 | 723.3 | 1290.2 |
| - | 48 | NP | S.S. JAIN SUBODH PG COLLEGE (AUTONOMOUS), JAIPUR | 182.3 | 152.9 | 81.2 | 60.8 | 109.2 | 586.4 | 701.0 | 1287.4 |
| | 49 | 39 | S.K. SOMAIYA COLLEGE OF ARTS, SCIENCE AND Commerce, mumbai | 156.9 | 137.6 | 106.8 | 96.7 | 94.8 | 592.8 | 693.1 | 1285. |
| | 50 | 36 | SCHOOL OF SCIENCES, JAIN (DEEMED TO BE UNIVERSITY), Bengaluru | 130.4 | 154.2 | 85.9 | 91.6 | 106.7 | 568.8 | 714.8 | 1283. |
| | 51 | 50 | SRI RAMAKRISHNA COLLEGE OF ARTS & Science, coimbatore | 156.5 | 161.9 | 117.2 | 102.3 | 42.5 | 580.4 | 696.3 | 1276. |
| - | 52 | NP | SRI RAMAKRISHNA MISSION VIDYALAYA COLLEGE OF ARTS AND SCIENCE, coimbatore | 139.9 | 174.0 | 118.3 | 126.4 | 66.7 | 625.3 | 651.3 | 1276. |
| | 53 | 42 | THE OXFORD COLLEGE OF SCIENCE, BENGALURU | 120.5 | 135.3 | 111.9 | 108.1 | 84.9 | 560.7 | 715.2 | 1275. |
| | 54 | 43 | ST ANN'S COLLEGE FOR WOMEN, HYDERABAD | 173.6 | 136.5 | 83.5 | 101.7 | 91.7 | 587.0 | 684.9 | 1271. |
| | 55 | 46 | ST ALOYSIUS COLLEGE (AUTONOMOUS), MANGALURU | 172.2 | 145.1 | 122.3 | 73.1 | 79.9 | 592.6 | 662.5 | 1255. |
| • | 56 | NP | LADY IRWIN COLLEGE, NEW DELHI | 180.8 | 174.6 | 94.9 | 113.0 | 108.2 | 671.5 | 574.1 | 1245. |
| | 57 | 48 | VIVEKANANDA COLLEGE, MADHYAMGRAM, KOLKATA | 149.1 | 143.7 | 100.6 | 69.0 | 106.1 | 568.5 | 609.6 | 1178 |
| • | 58 | NP | K.J. SOMAIYA COLLEGE OF SCIENCE AND COMMERCE (AUTONOMOUS), MUMBAI | 161.4 | 93.7 | 77.4 | 64.4 | 79.6 | 476.5 | 696.1 | 1172. |
| | 59 | 45 | BISHOP HEBER COLL. (AUTONOMOUS), TIRUCHIRAPPALLI, TN | 176.5 | 143.0 | 99.4 | 79.4 | 74.9 | 573.2 | 599.0 | 1172 |
| | 60 | NP | MOP VAISHNAV COLLEGE FOR WOMEN (AUTONOMOUS), Chennai | 150.6 | 73.5 | 116.5 | 113.0 | 116.7 | 570.3 | 599.3 | 1169 |
| | 61 | 40 | MAHARANI LAKSHMI AMMANNI COLLEGE FOR WOMEN (AUTONOMOUS), <mark>Bengaluru</mark> | 152.4 | 126.3 | 87.9 | 103.6 | 83.2 | 553.4 | 611.0 | 1164 |
| | 62 | 54 | SRI KRISHNA ARTS AND SCIENCE COLLEGE (AUTONOMOUS), coimbatore | 125.9 | 136.3 | 106.2 | 99.2 | 100.3 | 567.9 | 590.2 | 1158 |
| - | 63 | NP | J.D. BIRLA INSTITUTE, KOLKATA | 141.8 | 126.2 | 89.9 | 75.3 | 71.8 | 505.0 | 651.9 | 1156. |
| | 64 | 57 | DR N.G.P. ARTS AND SCIENCE COLLEGE, COIMBATORE | 125.6 | 145.4 | 103.0 | 87.7 | 102.8 | 564.5 | 588.9 | 1153 |
| | 65 | 52 | M.G. SCIENCE INSTITUTE, AHMEDABAD | 173.3 | 142.3 | 82.0 | 57.0 | 91.0 | 545.6 | 601.0 | 1146 |
| | 66 | 55 | RAMNIRANJAN JHUNJHUNWALA COLLEGE OF ARTS, Science & Commerce, Mumbai | 178.9 | 97.9 | 59.5 | 83.8 | 86.0 | 506.1 | 636.5 | 1142 |
| - | 67 | NP | V.O. CHIDAMBARAM COLLEGE, THOOTHUKKUDI, TAMIL NADU | 187.4 | 166.4 | 126.5 | 96.7 | 59.5 | 636.5 | 497.3 | 1133, |
| | 68 | 53 | ST JOSEPH'S DEGREE & PG COLLEGE, HYDERABAD | 145.8 | 106.7 | 107.2 | 118.9 | 81.4 | 560.0 | 572.6 | 1132 |
| - | 69 | NP | ST MIRA'S COLLEGE FOR GIRLS, PUNE | 134.2 | 96.0 | 93.5 | 79.4 | 85.3 | 488.4 | 642.1 | 1130 |
| | 70 | 60 | SRI DHARMASTHALA MANJUNATHESHWARA COLLEGE (AUTONOMOUS), UJIRE, KARNATAKA | 159.2 | 109.5 | 125.1 | 72.2 | 89.5 | 555.5 | 573.1 | 1128 |
| | 71 | 63 | DEV SAMAJ COLLEGE FOR WOMEN, FEROZEPUR | 162.7 | 141.1 | 89.6 | 84.1 | 112.2 | 589.7 | 535.3 | 1125 |
| | 72 | 51 | SRI RAMAKRISHNA COLLEGE OF ARTS AND Science for Women, coimbatore | 122.7 | 155.6 | 107.6 | 81.8 | 95.0 | 562.7 | 562.1 | 1124 |
| | 73 | 56 | PODDAR INTERNATIONAL COLLEGE, JAIPUR | 115.8 | 156.1 | 109.5 | 95.4 | 74.9 | 551.7 | 525.8 | 1077 |
| | 74 | 61 | GURU NANAK COLLEGE (AUTONOMOUS), CHENNAI | 143.1 | 124.4 | 112.8 | 73.0 | 89.0 | 542.3 | 531.7 | 1074 |
| • | 75 | NP | AMITY INSTITUTE OF APPLIED SCIENCES, NOIDA | 115.3 | 160.8 | 137.1 | 85.3 | 96.9 | 595.4 | 472.5 | 1067 |
| | 76 | 64 | BHARATA MATA COLLEGE, KOCHI | 180.1 | 132.5 | 100.8 | 71.5 | 57.0 | 541.9 | 521.1 | 1063 |
| | 77 | 58 | SCIENCE & LABORATORY EDUCATION & LIBRARY SCIENCE, IPS ACADEMY, INDORE | 102.5 | 148.9 | 111.0 | 72.9 | 99.2 | 534.5 | 439.6 | 974 |
| ŀ | 78 | 66 | BAJAJ COLLEGE OF SCIENCE, WARDHA, MAHARASHTRA | 137.0 | 131.8 | 83.9 | 82.6 | 80.7 | 516.0 | 383.2 | 899. |
| ŀ | 79 | 70 | ST XAVIER'S COLLEGE, MAPUSA, GOA | 151.3 | 108.3 | 53.9 | 98.2 | 56.4 | 468.1 | 424.3 | 892. |
| _ | 80 | NP | DCT'S DHEMPE COLLEGE OF ARTS & SCIENCE, PANAJI | 180.4 | 138.0 | 48.7 | 64.4 | 54.5 | 486.0 | 404.2 | 890. |
| ſ | 81 | 106 | KANYA MAHA VIDYALAYA (AUTONOMOUS), JALANDHAR | 174.4 | 156.0 | 110.1 | 97.1 | 63.5 | 601.1 | 284.2 | 885 |
| ŀ | 82 | 62 | DAV COLLEGE, ABOHAR, PUNJAB | 150.7 | 163.4 | 108.8 | 70.4 | 78.3 | 571.6 | 310.2 | 881. |
| - | 83 | NP | BETHUNE COLLEGE, KOLKATA | 188.9 | 130.0 | 71.3 | 71.9 | 101.1 | 563.2 | 305.4 | 868. |
| | 84 | 67 | GOVERNMENT SCIENCE COLLEGE, AHMEDABAD | 98.9 | 133.0 | 64.0 | 49.7 | 77.9 | 423.5 | 443.0 | 866. |



www.readwhere.com





No



students to interact and engage with the finest practitioners in the field of academics, the corporate world, politics, sports and arts, among other disciplines. Simultaneously, the college is also focused on instilling value systems in students by educating them about social issues such as gender sensitisation and cultural binaries. Students pursuing commerce in the college are placed in diversified fields such as consulting, finance, marketing, research and analysis, human resources and project management in renowned corporate

| 3 | GAINERS Colleges that have ma leap over the previous | de the bigg s year | est 🦊 |
|---|--|-----------------------|--------------|
| | COLLEGE | RANK IN 2020 | RANK IN 2019 |
| 1 | ST JOSEPH'S COLLEGE (AUTONOMOUS), Tiruchirappa | alli 80 | 92 |
| 2 | DR S.N.S. RAJALAKSHMI COLLEGE OF ARTS & SCIENCE, Coimbatore | 68 | 76 |
| 3 | DR N.G.P. ARTS & SCIENCE COLLEGE, Coimbatore | 82 | 90 |



organisations and start-ups. The learning process at SRCC is all about transformation, through didactic and autodidactic methods.

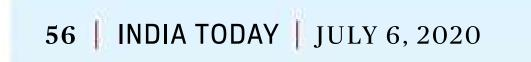
| 1 | LADY SHRI RAM COLLEGE FOR WOMEN, New Delhi 3 | |
|---|--|--|
| 2 | RAMJAS COLLEGE, <mark>Delhi</mark> 8 | |
| 3 | DAULAT RAM COLLEGE, <i>Delhi</i> 13 | |
| | | |

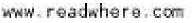
TOP **EMERGING COLLEGES OF THIS CENTURY** COLLEGE CITY **KRISTU JAYANTI COLLEGE** Bengaluru 2 **WOMEN'S CHRISTIAN COLLEGE** Chennai 3 PRESIDENCY COLLEGE Bengaluru J.D. BIRLA INSTITUTE 4 Kolkata 5 **ISABELLA THOBURN COLLEGE** Lucknow 6 THE OXFORD COLLEGE OF BUSINESS MANAGEMENT Bengaluru 7 **ST JOSEPH'S DEGREE & PG COLLEGE** Hyderabad 8 **AMITY COLLEGE OF COMMERCE & FINANCE** Noida 9 PRESTIGE INSTITUTE OF MANAGEMENT Gwalior





Colleges whose first batch graduated in or after 2000 were considered







DELHI

3

1. SHRI RAM COLLEGE OF COMMERCE **2.** HINDU COLLEGE **3.** LADY SHRI RAM COLLEGE FOR WOMEN

MUMBAI

1. SHRI VILE PARLE KELAVANI MANDAL'S NARSEE MONJEE COLLEGE **OF COMMERCE & ECONOMICS 2.** SVKM'S MITHIBAI COLLEGE OF ARTS, CHAUHAN INSTITUTE OF **SCIENCE & AMRUTBEN JIVANLAL COLLEGE OF COMMERCE &** ECONOMICS (AUTONOMOUS) **3.** K.J. SOMAIYA COLLEGE OF ARTS & **COMMERCE (AUTONOMOUS)**

CHENNAL

1. LOYOLA COLLEGE (AUTONOMOUS) **2.** MADRAS CHRISTIAN COLLEGE

CHRIST (DEEMED TO BE UNIVERSITY) **2.** ST JOSEPH'S COLLEGE OF COMMERCE (AUTONOMOUS) **3.** KRISTU JAYANTI COLLEGE

PUNE

1. SYMBIOSIS COLLEGE OF ARTS AND COMMERCE **2.** NESS WADIA COLLEGE OF COMMERCE

3. ST MIRA'S COLLEGE FOR GIRLS

HYDERABAD

1. ST FRANCIS COLLEGE FOR WOMEN **2.** ST ANN'S COLLEGE FOR WOMEN **3.** ST JOSEPH'S DEGREE & PG COLLEGE

AHMEDABAD **1.** H.L. COLLEGE OF COMMERCE **2.** H.A. COLLEGE OF COMMERCE **3.** SHREE MEGHMANI PARIVAR & SHREE BHAILALBHAI A. PATEL UMIYA **ARTS & COMMERCE COLLEGE FOR** GIRLS

JAIPUR

1. S.S. JAIN SUBODH PG (AUTONOMOUS) COLLEGE **2.** SCHOOL OF BUSINESS & MANAGEMENT, JAIPUR NATIONAL UNIVERSITY **3.** PODDAR INTERNATIONAL COLLEGE

COIMBATORE

1. SRI KRISHNA ARTS & SCIENCE COLLEGE (AUTONOMOUS) **2.** DR S.N.S. RAJALAKSHMI **COLLEGE OF ARTS & SCIENCE 3.** SRI RAMAKRISHNA COLLEGE **OF ARTS & SCIENCE**

KOCHI

1. SACRED HEART COLLEGE (AUTONOMOUS). THEVARA **2.** BHARATA MATA COLLEGE **3.** ST XAVIER'S COLLEGE FOR WOMEN, ALUVA

3. STELLA MARIS COLLEGE (AUTONOMOUS)

BENGALURU **1.** DEPARTMENT OF COMMERCE,

FOCUS EDUCATION

•

JAIPUR NATIONAL UNIVERSITY

EXCELLING EACH DAY, CELEBRATING PROGRESS "Excellence is not an exception; it is a prevailing attitude."

- Colin Powell



nsuring quality education is one of the most important things we can do for future generations. The discipline of education particularly in our Universities urgently needs to find a voice, to set out a vision for itself and to state what its purpose should be in the modern world. The need today is to have institutions that are exemplars of excellence at par with the best in the world. Driven, Competitive, Aspirational Just like Jaipur National University which has proved beyond doubt that it is possible for private players in higher education to remain committed to their noble ideas and vision and usher in positive change. The

JNU Medical College provides quality education and clinical experience to medical students in a challenging and invigorating environment. The hospital has been a major player during the Covid pandemic, partnering with the state government in offering testing facilities and other medical care, to flatten the Corona .The programmes of the University are duly recognized and approved by national regulatory bodies like UGC, NCTE, MCI, BCI, PCI, NCI and NAAC.

Chancellor Dr. Sandeep Bakshi strongly advocates



University, ranked among the top 30 in the country

by India Today, aims at being a public intellectual

platform and a venue for creating research knowledge

through active overall engagement with the student

community, course content, pedagogy and assessment.

teamwork, collaborative problem solving and a sense of purpose combined with unyielding passion. Resonating the words of the great Brain Tracy, Dr. Bakshi strongly reiterates that one must aspire for

greatness because anything less than a commitment to excellence becomes an acceptance of mediocrity.



| 11 | OVER- All Rank | OVERALL Rank 2019 | COLLEGE & CITY | INTAKE Quality & Governance | ACADEMIC Excellence | INFRASTRUC- Ture & Living Experience | PERSONALITY & Leadership Development | CAREER Progression & Placement | OBJECTIVE Score | PERCEPTUAL Score | OVERAL Score |
|----------|----------------------|-------------------------|--|-----------------------------------|------------------------|--|--|--------------------------------------|--------------------|---------------------|-----------------|
| | 2020 | | | 225 | 250 | 150 | 175 | 200 | 1,000 | 1,000 | 2,00 |
| 0 | 43 | 43 | LAKSHMIBAI COLLEGE, NEW DELHI | 149.2 | 152.3 | 83.8 | 105.5 | 115.5 | 606.3 | 720.9 | 1,327.2 |
| ↓ | 44 | 40 | BHARATI COLLEGE, NEW DELHI | 169.0 | 118.6 | 77.9 | 109.1 | 131.5 | 606.1 | 719.1 | 1,325.2 |
| ⇔ | 45 | 45 | MEHR CHAND MAHAJAN DAV COLLEGE FOR WOMEN, Chandigarh | 148.0 | 99.8 | 77.3 | 107.9 | 120.6 | 553.6 | 692.1 | 1,245. |
| • | 46 | 42 | POST GRADUATE GOVERNMENT COLLEGE FOR GIRLS, CHANDIGARH | 150.7 | 133.2 | 89.6 | 59.5 | 113.0 | 546.0 | 662.6 | 1,208. |
| ↓ | 47 | 44 | DAV COLLEGE CHANDIGARH, CHANDIGARH | 154.4 | 117.6 | 90.4 | 54.6 | 122.2 | 539.2 | 663.9 | 1,203. |
| - | 48 | NP | S.S. JAIN SUBODH PG COLLEGE (AUTONOMOUS), JAIPUR | 157.1 | 146.9 | 89.9 | 79.1 | 150.1 | 623.1 | 579.3 | 1,202 |
| ↓ | 49 | 48 | ST MIRA'S COLLEGE FOR GIRLS, PUNE | 153.5 | 112.6 | 67.7 | 81.6 | 113.7 | 529.1 | 663.4 | 1,192 |
| | 50 | 46 | ST ANN'S COLLEGE FOR WOMEN, HYDERABAD | 168.3 | 144.2 | 85.5 | 106.1 | 127.0 | 631.1 | 551.0 | 1,182 |
| ł | 51 | 47 | THE OXFORD COLLEGE OF BUSINESS MANAGEMENT, Bengaluru | 118.9 | 123.5 | 107.6 | 106.8 | 112.9 | 569.7 | 611.3 | 1,181. |
| > | 52 | 52 | ST JOSEPH'S DEGREE & PG COLLEGE, HYDERABAD | 120.7 | 95.6 | 75.0 | 119.7 | 131.3 | 542.3 | 638.1 | 1,180 |
| - | 53 | NP | AMITY COLLEGE OF COMMERCE & FINANCE, NOIDA | 95.5 | 146.6 | 92.3 | 82.8 | 125.6 | 542.8 | 633.5 | 1,176 |
| 1 | 54 | 55 | RAMAIAH COLLEGE OF ARTS, SCIENCE & COMMERCE, Bengaluru | 132.0 | 120.7 | 102.1 | 81.0 | 105.1 | 540.9 | 633.7 | 1,174 |
| L | 55 | 53 | BADRUKA COLLEGE OF COMMERCE & ARTS, HYDERABAD | 121.5 | 136.6 | 65.1 | 84.8 | 136.1 | 544.1 | 602.4 | 1,146 |
| 1 | 56 | 57 | INDIAN INSTITUTE OF MANAGEMENT & COMMERCE (IIMC), Hyderabad | 125.1 | 129.9 | 65.3 | 93.0 | 112.1 | 525.4 | 601.6 | 1,127 |
| r | 57 | 53 | H.L. COLLEGE OF COMMERCE, AHMEDABAD | 171.5 | 124.1 | 71.1 | 81.6 | 87.2 | 535.5 | 577.9 | 1,113 |
| k | 58 | 50 | PRESTIGE INSTITUTE OF MANAGEMENT, GWALIOR | 124.9 | 142.9 | 108.0 | 96.5 | 125.1 | 597.4 | 512.3 | 1,109 |
| → | 59 | 59 | BISHOP HEBER COLLEGE (AUTONOMOUS), TIRUCHIRAPPALLI | 153.5 | 117.3 | 96.1 | 43.1 | 79.8 | 489.8 | 605.3 | 1,095 |
| • | 60 | 60 | S.K. SOMAIYA COLLEGE OF ARTS, SCIENCE & COMMERCE, Mumbai | 143.9 | 129.3 | 80.2 | 64.1 | 96.2 | 513.7 | 558.6 | 1,072 |
| > | 61 | 61 | SRI KRISHNA ARTS & SCIENCE COLLEGE (AUTONOMOUS), Coimbatore | 110.3 | 139.2 | 87.8 | 97.4 | 111.1 | 545.8 | 501.6 | 1,047 |
| -> | 62 | 62 | DEV SAMAJ COLLEGE FOR WOMEN, FEROZEPUR, PUNJAB | 147.4 | 127.5 | 87.4 | 74.7 | 111.6 | 548.6 | 492.5 | 1,041 |
| | 63 | 66 | ANNA ADARSH COLLEGE FOR WOMEN, CHENNAI | 153.3 | 122.2 | 78.0 | 103.1 | 94.4 | 551.0 | 489.9 | 1,040 |
| | 64 | 65 | ST ALOYSIUS COLLEGE (AUTONOMOUS), MANGALURU | 148.8 | 136.6 | 105.2 | 97.4 | 117.1 | 605.1 | 415.1 | 1,020 |
| ŀ | 65 | 64 | MAHARANI LAKSHMI AMMANNI COLLEGE FOR WOMEN, Bengaluru | 124.1 | 125.4 | 77.6 | 86.4 | 106.0 | 519.5 | 452.2 | 971. |
| | 66 | 69 | H.A. COLLEGE OF COMMERCE, AHMEDABAD | 135.9 | 83.4 | 35.7 | 70.1 | 78.2 | 403.3 | 550.0 | 953. |
| > | 67 | 67 | ST XAVIER'S COLLEGE, MAPUSA, GOA | 149.6 | 106.3 | 80.9 | 46.7 | 94.6 | 478.1 | 464.9 | 943. |
| | 68 | 76 | DR S.N.S. RAJALAKSHMI COLLEGE OF ARTS & SCIENCE, Coimbatore | 128.4 | 137.6 | 105.4 | 100.1 | 106.5 | 578.0 | 334.4 | 912. |
| | 69 | 71 | B.B.K. DAV COLLEGE FOR WOMEN, AMRITSAR | 131.8 | 76.7 | 71.8 | 90.3 | 88.9 | 459.5 | 449.5 | 909. |
| | 70 | 74 | KANYA MAHA VIDYALAYA (AUTONOMOUS), JALANDHAR | 139.6 | 116.4 | 89.1 | 105.6 | 102.8 | 553.5 | 355.3 | 908. |
| k | 71 | 70 | DAV COLLEGE ABOHAR, ABOHAR, PUNJAB | 140.7 | 140.8 | 99.7 | 94.2 | 96.7 | 572.1 | 335.0 | 907. |
| - | 72 | NP | LOYOLA ACADEMY, SECUNDERABAD | 136.3 | 83.8 | 95.2 | 85.5 | 127.8 | 528.6 | 329.6 | 858. |
| | 73 | 80 | GURU NANAK COLLEGE, CHENNAI | 162.7 | 98.9 | 73.4 | 66.3 | 114.2 | 515.5 | 331.5 | 847. |
| | 74 | 75 | ROSARY COLLEGE OF COMMERCE & ARTS, SALCETE, GOA | 136.5 | 117.7 | 56.0 | 66.3 | 103.2 | 479.7 | 352.7 | 832. |
| • | 75 | 81 | SRI RAMAKRISHNA COLLEGE OF ARTS & SCIENCE, Coimbatore | 133.4 | 154.3 | 102.9 | 117.8 | 106.8 | 615.2 | 214.9 | 830 |
| | 76 | 78 | DAV COLLEGE HOSHIARPUR, HOSHIARPUR, PUNJAB | 141.8 | 150.3 | 88.7 | 93.1 | 120.6 | 594.5 | 209.2 | 803. |
| | 77 | 73 | INDIRA COLLEGE OF COMMERCE & SCIENCE, PUNE | 136.6 | 118.7 | 77.8 | 67.3 | 93.1 | 493.5 | 307.9 | 801. |
| k | 78 | 77 | GOVERNMENT COLLEGE (AUTONOMOUS), ANANTAPUR, AP | 153.1 | 148.5 | 90.1 | 83.1 | 124.2 | 599.0 | 175.4 | 774. |
| | 79 | 84 | KONGU ARTS & SCIENCE COLLEGE (AUTONOMOUS), ERODE, TN | 135.1 | 136.6 | 106.7 | 77.0 | 79.1 | 534.5 | 224.5 | 759. |
| | 80 | 92 | ST JOSEPH'S COLLEGE (AUTONOMOUS), TIRUCHIRAPPALLI, TN | 166.0 | 124.4 | 102.9 | 112.7 | 88.5 | 594.5 | 151.7 | 746. |
| 1 | 81 | 88 | SRI RAMAKRISHNA COLLEGE OF ARTS & SCIENCE FOR WOMEN, COIMBATORE | 123.2 | 129.8 | 89.0 | 124.0 | 80.4 | 546.4 | 191.1 | 737. |
| | 82 | 90 | DR N.G.P. ARTS & SCIENCE COLLEGE, COIMBATORE | 122.5 | 128.8 | 81.3 | 93.1 | 114.3 | 540.0 | 184.8 | 724. |





| BEST COLLEGES → ENGINEERING | | |
|---|----------------------------|------------------------------|
| | | |
| | | |
| | | |
| | | |
| | | |
| | | |
| UU GOVERNMENT COLLEGES WITH I | BEST VALUE FOR MONE | Y ↓ |
| | | |
| RANK COLLEGE | CITY | Rol* |
| RANK COLLEGE 1 UNIVERSITY COLLEGE OF ENGINEERING, OSMANIA UNIVERS | | |
| | | 7.8 |
| 1 UNIVERSITY COLLEGE OF ENGINEERING, OSMANIA UNIVERS | SITY Hyderabad | Rol* 7.83 7.59 7.40 |

2.71

2.36

2.23

Jagdalpur

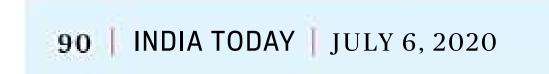
Delhi

Kanpur

| 8 | INDIAN INSTITUTE OF TECHNOLOGY (IIT), BOMBAY | Mumbai | 2.07 |
|------|--|--------------------------------|------------------|
| 8 | INDIRA GANDHI DELHI TECHNICAL UNIVERSITY FOR WOMEN (IGDTUW) | New Delhi | 2.07 |
| 9 | NATIONAL INSTITUTE OF TECHNOLOGY, TIRUCHIRAPPALLI | Tiruchirappalli | 2.08 |
| | *Rol (return on investment) is calculated based on average annu | al placement salary/ fee for t | he entire course |
| 1 | PRIVATE COLLEGES WITH BEST VALUE F | OR MONEY | ↓ |
| RANK | COLLEGE | CITY | Rol* |
| 1 | B.M.S. COLLEGE OF ENGINEERING | Bengaluru | 3.83 |
| 2 | BHARATI VIDYAPEETH (DEEMED TO BE UNIVERSITY) College of Engineering | Pune | 3.82 |
| 3 | RAMAIAH INSTITUTE OF TECHNOLOGY | Bengaluru | 3.05 |
| 4 | MAHARAJA SURAJMAL INSTITUTE OF TECHNOLOGY | New Delhi | 2.99 |
| 5 | VEL TECH RANGARAJAN DR SAGUNTHALA R&D INSTITUTE OF SCIENCE & TECHNOLOGY | Chennai | 2.1 1 |
| 6 | SRI KRISHNA COLLEGE OF ENGINEERING & TECHNOLOGY | Coimbatore | 2.10 |
| 7 | DAYANANDA SAGAR COLLEGE OF ENGINEERING | Bengaluru | 2.02 |
| 8 | THIAGARAJAR COLLEGE OF ENGINEERING | Madurai | 2.01 |
| 9 | P.A. COLLEGE OF ENGINEERING | Mangaluru | 1.98 |

ImaggingImagging10KRUPAJAL ENGINEERING COLLEGE10Bhubaneswar1.30

*Rol (return on investment) is calculated based on average annual placement salary/ fees for the entire course



5

6

7

GOVERNMENT ENGINEERING COLLEGE

DELHI TECHNOLOGICAL UNIVERSITY (DTU)

INDIAN INSTITUTE OF TECHNOLOGY (IIT), KANPUR



WHAT I LEARNED In College



CHEF MANJIT SINGH GILL Corporate chef, ITC Hotels, 1974 batch

"My alma mater may have the advantage of location and patronage of the government, but the real differentiator is the magic that happens at the ground level, where the vision and directions transform into reality. Each member of the IHM Pusa team is motivated, courageous, and empowered"

| 1 | COLLEGES WITH THE LOWEST COURSE FEE | |
|----|--|-----------------------------|
| | COLLEGE | EE FOR ENTIRE Course (₹) |
| 1 | CATERING SCIENCE & HOTEL MANAGEMENT DEPARTMENT, BISHOP APPASAMY COLLEGE OF ARTS AND SCIENCE, Coimbatore | 114,000 |
| 2 | BHARATI VIDYAPEETH (DEEMED TO BE UNIVERSITY), Institute of hotel management & catering Technology, <i>Pune</i> | 1,320,000 |
| 3 | DR S.N.S. RAJALAKSHMI COLLEGE OF ARTS & SCIENCE (AUTONOMOUS), Coimbatore | 168,000 |
| 4 | SRI RAMAKRISHNA COLLEGE OF ARTS & SCIENCE, Coil | mbatore 177,000 |
| 5 | SRI KRISHNA ARTS AND SCIENCE COLLEGE (AUTONOMOUS), Coimbatore | 235,000 |
| 6 | AMRAPALI INSTITUTE OF HOTEL MANAGEMENT, Haldwani, Uttarakhand | 238,500 |
| 7 | UNIVERSITY INSTITUTE OF TOURISM & HOSPITALITY MANAGEMENT, CHANDIGARH UNIVERSITY, Mohali | 240,000 |
| 8 | DR N.G.P. ARTS & SCIENCE COLLEGE, DEPARTMENT OF CATERING SCIENCE & HOTEL MANAGEMENT, Coimbatore | 244,800 |
| 9 | UEI GLOBAL EDUCATION, Jaipur | 252,132 |
| 10 | C.T. INSTITUTE OF HOTEL MANAGEMENT, Jalandhar | 253,800 |

S Colleges with best male-female student ratio

1 CATERING SCIENCE & HOTEL MANAGEMENT DEPARTMENT, BISHOP APPASAMY COLLEGE OF ARTS & SCIENCE,

Coimbatore

2 SRI RAMAKRISHNA COLLEGE OF ARTS & SCIENCE,

Coimbatore

- **3** ORIENTAL SCHOOL OF HOTEL MANAGEMENT, Wayanad
- 4. DEPARTMENT OF HOTEL MANAGEMENT, T. JOHN

Note: Course fees include tuition and other fees

MoU with KFPI under which a KFPI-sponsored Korean cuisine chef will take sessions for two months at IHM Pusa on various main courses, snacks and bakery items," says Pant. The institute, in fact, lays a lot of emphasis on its students participating in culinary competitions, both national and international, and the faculty and students work as a team to prepare for such challenges. For instance, IHM Pusa students frequently participate in World Skills

World Skills Competition held in Abu Dhabi, UAE, in Restaurant Skills in 2018. Closer home, this year, students participated in the inter-IHMs Bakery Skill Competition at CIHM, Chandigarh, and an IHM Pusa student won the top prize. Another IHM Pusa student won the second prize in the Swachhata Action Plan 2019 organised by the institute.

When it comes to placements, the top campus recruiters are The Oberoi Group, Taj Hotels, ITC, Marriott Hotels, Hilton Hotels & Resorts, Lemon Tree Hotels, Shopper's Stop and Jubilant Foodworks, to name a few. The average



5

HOTEL MANAGEMENT,


Haldwani, Uttarakhand

AMRAPALI INSTITUTE OF

.....

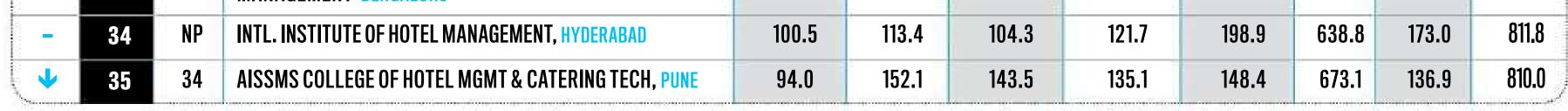
Competition in categories such as food production, food and beverage, and landscaping. One of the

students won a medallion at the



→ RANKS & SCORES OF COLLEGES → HOTEL MANAGEMENT

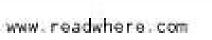
| a <mark>n</mark> aon | | <u></u> | | | | alan terset terset terbine | Underweichen nehr | and the second s | 200 (00 (00 (00 (00 (00 (00 (00 (00 (00 | 0.00 <u>0.000</u> 07400.0 | 10010101000 |
|----------------------|------------------------------|-------------------------|---|-----------------------------------|------------------------|--|--|--|---|---------------------------|------------------|
| | OVER- All Rank 2020 | OVERALL Rank 2019 | COLLEGE AND CITY | INTAKE QUALITY & Governance | ACADEMIC Excellence | INFRASTRUC- Ture & Living Experience | PERSONALITY & LEADERSHIP DEVELOPMENT | CAREER Progression & placement | OBJECTIVE Score | PERCEPTUAL Score | OVERALL Score |
| | 2020 | | | 180 | 270 | 240 | 210 | 300 | 1,200 | 008 | 2,000 |
| ⇔ | 1 | 1 | INST. OF HOTEL MGMT, CATERING & NUTRITION, PUSA, DELHI | 148.4 | 218.1 | 179.4 | 166.4 | 268.1 | 980.4 | 794.6 | 1,775.0 |
| \leftrightarrow | 2 | 2 | WELCOMGROUP GRAD. SCHOOL OF HOTEL ADMIN, MANIPAL | 122.7 | 196.6 | 171.9 | 150.9 | 279.6 | 921.7 | 771.7 | 1,693.4 |
| ⇔ | 3 | 3 | IHM, MUMBAI | 131.8 | 188.3 | 157.0 | 155.4 | 243.7 | 876.2 | 793.8 | 1,670.0 |
| ⇔ | 4 | 4 | IHM, BENGALURU | 126.9 | 159.7 | 170.9 | 141.0 | 238.7 | 837.2 | 764.9 | 1,602. |
| ⇒ | 5 | 5 | IHM, HYDERABAD | 140.7 | 177.5 | 176.0 | 149.9 | 200.8 | 844.9 | 734.4 | 1,579.3 |
| • | 6 | 6 | BANARASIDAS CHANDIWALA INST. OF HOTEL MGMT & CATERING TECH, New Delhi | 124.8 | 184.7 | 173.2 | 129.7 | 208.9 | 821.3 | 705.3 | 1,526. |
| > | 7 | 7 | IHM, CHENNAI | 124.7 | 176.0 | 137.4 | 143.9 | 209.0 | 791.0 | 733.5 | 1,524. |
| • | 8 | 8 | IHM, LUCKNOW | 116.1 | 167.2 | 144.1 | 129.3 | 191.1 | 747.8 | 714.9 | 1,462. |
| € | 9 | 9 | ARMY INST OF HOTEL MGMT & CATERING TECH., BENGALURU | 101.3 | 179.3 | 180.6 | 128.7 | 227.2 | 817.1 | 600.5 | 1,417. |
| -> | 10 | 10 | IHM, KOLKATA | 136.4 | 107.2 | 114.8 | 131.2 | 193.7 | 683.3 | 727.5 | 1,410. |
| -> | 11 | 11 | DEPT OF HOTEL MGMT, CHRIST UNI, BENGALURU | 94.2 | 176.3 | 180.8 | 168.0 | 188.9 | 808.2 | 574.8 | 1,383 |
| > | 12 | 12 | INSTITUTE OF HOTEL MANAGEMENT, GWALIOR | 111.3 | 111.4 | 137.5 | 127.8 | 173.8 | 661.8 | 683.4 | 1,345 |
| -> | 13 | 13 | IHM, BHOPAL | 120.3 | 155.7 | 94.2 | 116.2 | 204.3 | 690.7 | 647.7 | 1,338 |
| • | 14 | 14 | SCHOOL OF HOSPITALITY & TOURISM STUDIES, D. Y. PATIL UNIVERSITY, NAVI MUMBAI | 100.9 | 150.8 | 170.1 | 115.9 | 188.9 | 726.6 | 540.4 | 1,267 |
| -> | 15 | 15 | IHM, GURDASPUR | 129.1 | 141.3 | 171.6 | 96.0 | 186.5 | 724.5 | 542.1 | 1,260 |
| - | 16 | NP | AMITY SCHOOL OF HOSPITALITY, NOIDA | 67.9 | 183.1 | 202.9 | 101.1 | 230.7 | 785.7 | 474.7 | 1,260 |
| 1 | 17 | 19 | CHITKARA SCHOOL OF HOSPITALITY, RAJPURA | 109.9 | 142.4 | 157.8 | 131.6 | 161.8 | 703.5 | 431.1 | 1,134 |
| • | 18 | 18 | BHARATI VIDYAPEETH, INST. OF HOTEL Mgmt & Catering Tech., Pune | 141.9 | 173.4 | 188.0 | 109.4 | 141.1 | 753.8 | 378.0 | 1,131 |
| ↓ | 19 | 17 | SRM INSTITUTE OF HOTEL MANAGEMENT, CHENNAI | 112.8 | 118.9 | 168.0 | 116.2 | 160.6 | 676.5 | 452.9 | 1,129 |
| 1 | 20 | 21 | AIMS SCHOOL OF HOSPITALITY AND TOURISM, BENGALURU | 103.7 | 139.2 | 164.1 | 134.9 | 192.3 | 734.2 | 332.5 | 1,068 |
| ◆ | 21 | 20 | BHARATI VIDYAPEETH, INST. OF HOTEL MGMT & CATERING TECH., NAVI MUMBAI | 109.1 | 96.2 | 97.2 | 94.0 | 157.7 | 554.2 | 511.9 | 1,066 |
| 1 | 22 | 23 | SRI RAMAKRISHNA COLLEGE OF ARTS & SCIENCE COIMBATORE | 114.6 | 164.8 | 181.3 | 149.5 | 152.4 | 762.6 | 299.1 | 1,06 |
| | 23 | 22 | AMITY SCHOOL OF HOSPITALITY, AMITY UNI, LUCKNOW | 97.5 | 143.0 | 164.1 | 140.3 | 184.3 | 729.2 | 315.0 | 1,044 |
| - | 24 | NP | IHM, KURUKSHETRA | 96.8 | 80.4 | 121.1 | 109.0 | 164.0 | 571.3 | 459.4 | 1,030 |
| - | 25 | NP | UNI. INST. OF TOURISM AND HOSPITALITY MGMT, MOHALI | 94.6 | 148.5 | 155.2 | 127.3 | 204.7 | 730.3 | 282.2 | 1,012 |
| | 26 | 27 | INTL. INST. OF HOTEL MANAGEMENT, NEW DELHI | 101.1 | 145.8 | 125.5 | 133.8 | 204.2 | 710.4 | 299.7 | 1,010 |
| 1 | 27 | 28 | FACULTY OF HOSPITALITY & TOURISM MGMT, ICFAI UNI SIKKIM GANGTOK | 113.7 | 124.2 | 134.3 | 139.3 | 138.9 | 650.4 | 343.3 | 993 |
| ↓ | 28 | 25 | SCHOOL OF HOTEL MGMT, JAIPUR NATIONAL UNI., JAIPUR | 87.5 | 126.9 | 167.1 | 118.3 | 192.6 | 692.4 | 290.3 | 982 |
| ↓ | 29 | 24 | CHANDIGARH INST. OF HOTEL MGMT & CATERING TECH. CHANDIGARH | 70.5 | 100.8 | 152.8 | 62.7 | 156.8 | 543.6 | 418.7 | 962 |
| ↓ | 30 | 26 | GURU NANAK INSTITUTE OF HOTEL MANAGEMENT, KOLKATA | 101.0 | 110.9 | 155.1 | 123.3 | 172.9 | 663.2 | 253.0 | 916. |
| ↓ | 31 | 29 | DEPT OF HOTEL MGMT, T. JOHN COLLEGE, BENGALURU | 105.7 | 140.5 | 134.3 | 91.9 | 178.6 | 651.0 | 186.2 | 837 |
| ↓ | 32 | 30 | SRI KRISHNA ARTS AND SCIENCE COLLEGE, COIMBATORE | 112.5 | 99.3 | 158.1 | 137.6 | 185.3 | 692.8 | 142.9 | 835 |
| • | 33 | 33 | KLE SOCIETY'S INSTITUTE OF HOTEL Management bengaluru | 106.7 | 97.7 | 75.2 | 97.4 | 145.2 | 522.2 | 293.1 | 815. |
| | | 10 mil | | | | | | | | | |



NP: Not participated. All scores have been rounded off to one decimal place. This may result in rounding off errors while adding the parameter-wise score. The colleges not ranked during Perceptual Survey have been assigned 0.0 marks in Perceptual Score



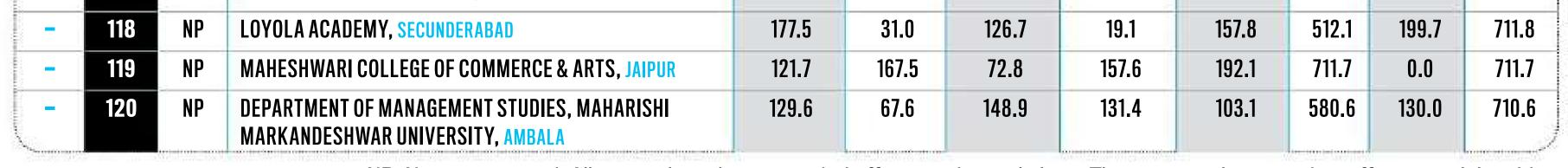
111





→ RANKS & SCORES OF COLLEGES → BBA

| | OVER- All Rank 2020 | OVERALL Rank 2019 | COLLEGE AND CITY | IN T AKE QUALITY & Governance | ACADEMIC Excellence | INFRASTRUC- Ture & Living Experience | PERSONALITY & LEADERSHIP DEVELOPMENT | CAREER Progression & Placement | SCORE | PERCEPTUAL Score | OVERALI Score |
|--------|------------------------------|-------------------------|---|--|------------------------|--|--|--------------------------------------|-------|---------------------|------------------|
| | 2020 | | | 240 | 270 | 180 | 210 | 300 | 1,200 | 800 | 2,000 |
| • | 81 | 75 | KOVAI KALAIMAGAL COLLEGE OF ARTS & Science, coimbatore | 163.7 | 116.2 | 145.6 | 114.7 | 169.5 | 709.7 | 198.6 | 908.3 |
| 1 | 82 | 92 | SCHOOL OF BUSINESS, GALGOTIAS University, greater noida | 71.5 | 141.5 | 102.6 | 88.1 | 179.1 | 582.8 | 325.0 | 907.8 |
| • | 83 | 80 | SRI KANYAKA PARAMESHWARI ARTS & SCIENCE COLLEGE For Women, Chennai | 145.5 | 114.3 | 111.5 | 146.9 | 186.8 | 705.0 | 202.3 | 907.3 |
| 1 | 84 | 89 | AMITY BUSINESS SCHOOL, GWALIOR | 105.8 | 103.3 | 131.2 | 139.6 | 180.1 | 660.0 | 246.5 | 906. |
| ↓ | 85 | 77 | DAV COLLEGE, ABOHAR, PUNJAB | 170.3 | 155.2 | 135.6 | 123.0 | 95.0 | 679.1 | 226.3 | 905.4 |
| 1 | 86 | 90 | AXIS INSTITUTE OF HIGHER EDUCATION, KANPUR | 114.1 | 117.9 | 122.9 | 119.0 | 199.2 | 673.1 | 224.4 | 897. |
| 1 | 87 | 88 | NALLAMUTHU GOUNDER MAHALINGAM College, coimbatore | 181.0 | 118.0 | 123.0 | 79.1 | 198.6 | 699.7 | 196.7 | 896.4 |
| • | 88 | 84 | UTTARANCHAL INSTITUTE OF MANAGEMENT, DEHRADUN | 111.5 | 110.8 | 121.3 | 98.1 | 175.0 | 616.7 | 272.1 | 888. |
| - | 89 | NP | V.O. CHIDAMBARAM COLLEGE, THOOTHUKUDI, TAMIL NADU | 200.3 | 118.2 | 132.6 | 133.1 | 150.0 | 734.2 | 142.9 | 877. |
| ↓ | 90 | 83 | DON BOSCO COLLEGE, PANJIM | 150.7 | 106.8 | 100.9 | 93.7 | 146.5 | 598.6 | 274.4 | 873. |
| 1 | 91 | 100 | RATHINAM COLLEGE OF ARTS & SCIENCE, COIMBATORE | 136.4 | 183.9 | 142.1 | 152.8 | 198.4 | 813.6 | 49.8 | 863. |
| - | 92 | NP | SCHOOL OF MANAGEMENT STUDIES, Reva University, Bengaluru | 101.1 | 200.2 | 130.7 | 105.1 | 156.4 | 693.5 | 165.2 | 858. |
| 1 | 93 | 94 | INDIRA COLLEGE OF COMMERCE & SCIENCE, PUNE | 158.7 | 117.3 | 63.7 | 70.1 | 149.1 | 558.9 | 285.6 | 844. |
| - | 94 | NP | AMITY BUSINESS SCHOOL, AMITY UNIVERSITY, LUCKNOW | 138.3 | 211.7 | 125.5 | 61.8 | 4.0 | 541.3 | 302.6 | 843 |
| 1 | 95 | 97 | DEVKI DEVI JAIN MEMORIAL COLLEGE FOR WOMEN, LUDHIANA | 159.8 | 57.2 | 88.3 | 114.3 | 91.1 | 510.7 | 327.5 | 838 |
| 1 | 96 | 118 | DG VAISHNAV COLLEGE, CHENNAI | 123.6 | 100.0 | 100.2 | 74.3 | 196.0 | 594.1 | 241.5 | 835. |
| - | 97 | NP | INDIAN ACADEMY DEGREE COLLEGE (AUTONOMOUS), bengaluru | 170.1 | 114.8 | 110.3 | 78.0 | 126.2 | 599.4 | 234.7 | 834 |
| ↓ | 98 | 95 | MMK AND SDM MAHILA MAHA VIDYALAYA, <mark>Mysuru</mark> | 134.9 | 111.5 | 99.5 | 100.1 | 172.6 | 618.6 | 194.9 | 813. |
| 1 | 99 | 102 | SCHOOL OF MANAGEMENT & COMMERCE, SANSKRITI UNIVERSITY, MATHURA | 120.1 | 185.8 | 142.9 | 141.4 | 190.5 | 780.7 | 28.2 | 808. |
| ↓ | 100 | 98 | HINDUSTAN COLLEGE OF ARTS & SCIENCE, CHENNAI | 146.5 | 115.6 | 107.2 | 98.5 | 147.5 | 615.3 | 191.2 | 806 |
| 1 | 101 | 110 | ICFAI UNIVERSITY MEGHALAYA, TURA | 109.6 | 75.8 | 90.8 | 93.9 | 164.7 | 534.8 | 268.1 | 802. |
| - | 102 | NP | ICFAI UNIVERSITY, NAGALAND, DIMAPUR | 99.3 | 118.7 | 123.7 | 181.6 | 103.5 | 626.8 | 174.5 | 801. |
| ↓ | 103 | 101 | CAUVERY COLLEGE, VIRAJPET, KARNATAKA | 150.0 | 92.3 | 124.2 | 86.9 | 146.7 | 600.1 | 187.5 | 787. |
| - | 104 | NP | SCHOOL OF MANAGEMENT & COMMERCE, POORNIMA UNIVERSITY, JAIPUR | 98.5 | 109.9 | 116.3 | 88.6 | 122.2 | 535.5 | 245.0 | 780. |
| - | 105 | NP | SIR PARASHURAMBHAU COLLEGE, PUNE | 149.7 | 57.4 | 103.3 | 69.4 | 200.2 | 580.0 | 200.2 | 780. |
| - | 106 | NP | BHAKTAVATSALAM MEMORIAL COLLEGE For Women, Chennai | 145.2 | 118.7 | 86.0 | 60.7 | 173.1 | 583.7 | 193.1 | 776. |
| ↓ | 107 | 103 | MM INSTITUTE OF MANAGEMENT, AMBALA | 138.0 | 92.6 | 125.0 | 82.1 | 130.6 | 568.3 | 206.7 | 775 |
| - | 108 | 111 | IBMR BUSINESS SCHOOL, GURUGRAM | 88.6 | 128.1 | 99.1 | 156.3 | 150.6 | 622.7 | 145.5 | 768. |
| - | 109 | NP | BARODA INSTITUTE OF MANAGEMENT STUDIES, VADODARA | 88.7 | 78.7 | 92.2 | 114.3 | 152.9 | 526.8 | 228.6 | 755, |
| ↓ | 110 | 106 | SRI KRISHNA ARTS & SCIENCE COLLEGE, COIMBATORE | 138.2 | 123.3 | 118.8 | 90.5 | 144.3 | 615.1 | 136.0 | 751 |
| - | 111 | NP | DELHI METROPOLITAN EDUCATION, NOIDA | 111.5 | 140.6 | 68.8 | 131.2 | 196.1 | 648.2 | 96.7 | 744 |
| - | 112 | NP | ACHARYA INSTITUTE OF GRADUATE STUDIES, BENGALURU | 144.9 | 92.2 | 82.6 | 86.9 | 193.1 | 599.7 | 145.0 | 744 |
| ↓ ↓ | 113 | 104 | PARUL INSTITUTE OF BUSINESS ADMINISTRATION, VADODARA | 85.8 | 93.2 | 97.1 | 70.5 | 134.7 | 481.3 | 254.5 | 735 |
| ↓ | 114 | 107 | BISHOP HEBER COLLEGE, TIRUCHIRAPPALLI, TAMIL NADU | 144.4 | 109.3 | 100.2 | 63.2 | 99.1 | 516.2 | 218.2 | 734 |
| - | 115 | NP | JIS COLLEGE OF ENGINEERING, KALYANI, WEST BENGAL | 170.7 | 112.0 | 143.8 | 169.8 | 137.8 | 734.1 | 0.0 | 734 |
| - | 116 | NP | BHARATA MATA COLLEGE, ERNAKULAM | 139.4 | 85.8 | 92.2 | 61.4 | 136.7 | 515.5 | 207.4 | 722. |
| _ | 117 | NP | ROYAL SCHOOL OF BUSINESS, GUWAHATI | 99.7 | 143.6 | 137.2 | 88.0 | 127.1 | 595.6 | 118.8 | 714. |



NP: Not participated. All scores have been rounded off to one decimal place. This may result in rounding off errors while adding the parameter-wise score. The colleges not ranked during Perceptual Survey have been assigned 0.0 marks in Perceptual Score



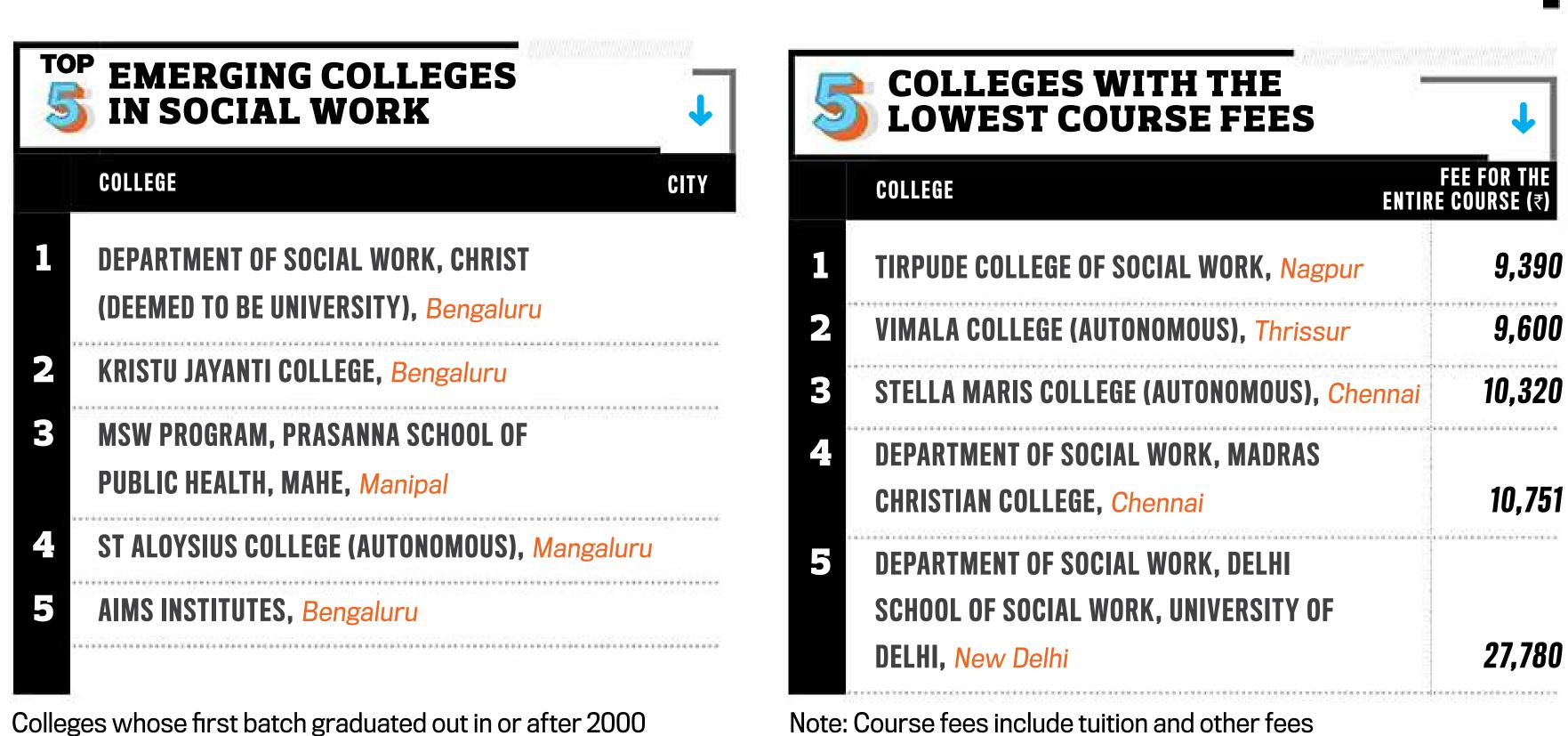
www.readwhere.com

| | OVER- All Rank 2020 | OVERALL Rank 2019 | COLLEGE AND CITY | INTAKE QUALITY & Governance | ACADEMIC Excellence | INFRASTRUC- Ture & Living Experience | PERSONALITY & LEADERSHIP DEVELOPMENT | CAREER Progression & placement | OBJECTIVE Score | PERCEPTUAL Score | OVERALL Score |
|----------|------------------------------|-------------------------|--|-----------------------------------|------------------------|--|--|--------------------------------------|--------------------|---------------------|------------------|
| | 2020 | | | 210 | 270 | 240 | 180 | 300 | 1,200 | 800 | 2,000 |
| ↓ | 41 | 38 | PARUL INSTITUTE OF COMPUTER APPLICATION, VADODARA | 102.2 | 161.5 | 155.1 | 129.5 | 184.7 | 733.0 | 417.2 | 1,150.2 |
| ↓ | 42 | 39 | PRESTIGE INSTITUTE OF MANAGEMENT, DEWAS, MP | 137.8 | 183.3 | 172.6 | 141.2 | 201.3 | 836.2 | 311.3 | 1,147.5 |
| ✓ | 43 | 40 | SCHOOL OF COMPUTER & SYSTEMS SCIENCES, JAIPUR National University, Jaipur | 122.4 | 179.6 | 189.1 | 134.3 | 220.0 | 845.4 | 301.5 | 1,146.9 |
| | 44 | 43 | POST GRADUATE GOVT COLLEGE FOR GIRLS, CHANDIGARH | 130.4 | 155.4 | 156.9 | 117.3 | 195.8 | 755.8 | 382.6 | 1,138.4 |
| - 1 | 45 | NP | MOP VAISHNAV COLL. FOR WOMEN (AUTONOMOUS), CHENNAI | 152.3 | 138.1 | 136.0 | 147.8 | 207.3 | 781.5 | 334.0 | 1,115.5 |
| ŀ | 46 | 44 | DR S.N.S. RAJALAKSHMI COLL. OF ARTS & SCIENCE, COIMBATORE | 147.7 | 178.6 | 182.6 | 121.8 | 147.4 | 778.1 | 322.4 | 1,100.5 |
| L | 47 | 45 | SRI KRISHNA ARTS & SCIENCE COLLEGE, COIMBATORE | 144.9 | 178.4 | 202.3 | 134.6 | 195.5 | 855.7 | 225.4 | 1,081.1 |
| ▶] | 48 | 42 | BISHOP HEBER COLL. (AUTONOMOUS), TIRUCHIRAPPALLI, TN | 133.2 | 133.3 | 139.6 | 53.7 | 141.7 | 601.5 | 459.3 | 1,060.8 |
| 1 | 49 | 50 | INSTITUTE OF ENGINEERING & TECHNOLOGY, GLA UNIVERSITY, MATHURA | 120.8 | 168.9 | 200.5 | 106.2 | 187.3 | 783.7 | 270.6 | 1,054.3 |
| - | 50 | NP | CHANDIGARH UNIVERSITY-UNIVERSITY INSTITUTE OF Computing, Mohali | 135.3 | 189.3 | 183.4 | 140.4 | 210.9 | 859.3 | 193.9 | 1,053.2 |
| | 51 | 46 | SACRED HEART COLLEGE (AUTONOMOUS), TIRUPATTUR, TN | 148.6 | 151.0 | 180.2 | 105.1 | 187.7 | 772.6 | 279.7 | 1,052.3 |
| L | 52 | 47 | GURU NANAK COLLEGE (AUTONOMOUS), CHENNAI | 148.9 | 168.2 | 164.1 | 104.9 | 204.8 | 790.9 | 255.4 | 1,046.3 |
| ↓ | 53 | 49 | B.B.K. DAV COLLEGE FOR WOMEN, AMRITSAR | 142.3 | 142.8 | 105.6 | 80.1 | 205.7 | 676.5 | 368.8 | 1,045.3 |
| | 54 | NP | STANI MEMORIAL PG COLLEGE, JAIPUR | 133.0 | 171.1 | 176.1 | 127.6 | 209.1 | 816.9 | 220.8 | 1,037.) |
| r | 55 | 48 | CHITKARA UNIV. INST. OF ENGINEERING & TECH, PATIALA | 101.5 | 215.8 | 200.1 | 136.2 | 135.2 | 788.8 | 244.4 | 1,033. |
| 6 | 56 | 51 | DAV COLLEGE, ABOHAR, PUNJAB | 141.2 | 197.1 | 163.6 | 126.7 | 150.0 | 778.6 | 247.1 | 1,025. |
| L I | 57 | 53 | ST WILFREDS PG COLLEGE, JAIPUR | 116.8 | 192.4 | 173.2 | 130.9 | 201.3 | 814.6 | 206.7 | 1,021.3 |
| L I | 58 | 52 | KOVAI KALAIMAGAL COLL. OF ARTS & SCIENCE, COIMBATORE | 140.4 | 156.6 | 193.6 | 152.5 | 190.3 | 833.4 | 187.3 | 1,020.7 |
| - | 59 | NP | PUNJAB COLLEGE OF TECHNICAL EDUCATION, LUDHIANA | 116.3 | 155.2 | 166.4 | 135.2 | 177.8 | 750.9 | 265.8 | 1,016.7 |
| ↓ | 60 | 59 | DEPT OF COMPUTER APPL., ICFAI UNIV. SIKKIM, GANGTOK | 130.4 | 167.0 | 166.7 | 138.1 | 181.0 | 783.2 | 147.5 | 930.7 |
| - | 61 | NP | THE BHOPAL SCHOOL OF SOCIAL SCIENCES, BHOPAL | 149.8 | 148.7 | 132.8 | 79.6 | 176.7 | 687.6 | 241.5 | 929.1 |
| <u> </u> | 62 | 66 | SURANA COLLEGE, BENGALURU | 139.6 | 155.6 | 125.5 | 91.3 | 192.1 | 704.1 | 224.9 | 929.0 |
| - | 63 | NP | SCHOOL OF COMPUTER SCIENCE & ENGINEERING, POORNIMA University, Jaipur | 118.7 | 202.8 | 176.8 | 101.1 | 193.3 | 792.7 | 125.3 | 918.0 |
| r | 64 | 61 | N.V. PATEL COLL. OF PURE & APPLIED Sciences, Vallabh Vidyanagar, <mark>Gujarat</mark> | 152.0 | 158.3 | 182.9 | 130.2 | 146.8 | 770.2 | 146.8 | 917.0 |
| ł | 65 | 57 | SRI KANYAKA PARAMESWARI ARTS & SCIENCE COLLEGE FOR Women, Chennai | 136.9 | 160.8 | 129.6 | 151.2 | 192.8 | 771.3 | 139.6 | 910.9 |
| ŀ | 66 | 56 | UTTARANCHAL INSTITUTE OF MANAGEMENT, DEHRADUN | 96.1 | 152.7 | 176.7 | 121.8 | 224.8 | 772.1 | 137.8 | 909.9 |
| | 67 | 55 | KONGU ARTS & SCIENCE COLLEGE (AUTONOMOUS), ERODE | 132.6 | 151.0 | 174.0 | 126.3 | 172.4 | 756.3 | 141.7 | 898.0 |
| L | 68 | 62 | ST XAVIER'S COLLEGE, MAPUSA | 111.5 | 123.4 | 116.3 | 92.0 | 201.0 | 644.2 | 245.2 | 889.4 |
| N | 69 | 74 | RATHINAM COLLEGE OF ARTS & SCIENCE, COIMBATORE | 102.3 | 180.1 | 178.1 | 138.6 | 187.5 | 786.6 | 102.0 | 888.6 |
| ١ | 70 | 60 | MUTHAYAMMAL COLL. OF ARTS & SCIENCE, NAMAKKAL, TN | 136.3 | 179.7 | 162.5 | 95.4 | 179.4 | 753.3 | 132.5 | 885.8 |
| L I | 71 | 58 | T. JOHN COLLEGE, BENGALURU | 118.2 | 174.5 | 191.3 | 131.4 | 164.5 | 779.9 | 101.2 | 881.1 |
| L I | 72 | 64 | NALLAMUTHU GOUNDER MAHALINGAM COLL., COIMBATORE | 157.1 | 166.0 | 153.0 | 99.5 | 197.3 | 772.9 | 99.1 | 872.0 |
| ↓ | 73 | 65 | INDIRA COLLEGE OF COMMERCE & SCIENCE, PUNE | 103.7 | 158.1 | 77.9 | 58.9 | 173.2 | 571.8 | 286.8 | 858.6 |
| 1 | 74 | 76 | ROSARY COLLEGE OF ARTS & SCIENCE, SALCETE, GOA | 143.0 | 145.5 | 126.9 | 127.8 | 179.6 | 722.8 | 115.8 | 838.6 |
| ł | 75 | 68 | DAV COLLEGE FOR WOMEN, FEROZEPUR | 118.3 | 146.8 | 124.8 | 73.5 | 177.4 | 640.8 | 189.3 | 830.1 |
| | 76 | 67 | GOBI ARTS & SCIENCE COLLEGE (AUTONOMOUS), ERODE, TN | 146.0 | 185.1 | 163.1 | 86.7 | 182.6 | 763.5 | 56.5 | 820.0 |









Note: Course fees include tuition and other fees

| | (a) (a) (a) (a) (b) (b) (b) (c) | | |
|---------------------------|---|---|--|
| | | | |
| 비야구는 이야구한 아이가 아이가 가지 않는다. | - 75년 - 17년 - 17일 방문이 1779년 1877년 | 지방 이번 여러 가지 있다. 그는 것은 이번에는 지방이 가지 않는 것이다. | · 그는 아이에 가장 것은 |

| 5 | COLLEGES WITH THE BEST VALUE FOR MONEY | • |
|---|---|-------|
| | COLLEGE | Rol |
| 1 | DEPARTMENT OF SOCIAL WORK, MADRAS CHRISTIAN COLLEGE, <i>Chennai</i> | 32.56 |
| 2 | STELLA MARIS COLLEGE (AUTONOMOUS), Chennai | 31.98 |
| 3 | DEPARTMENT OF SOCIAL WORK, ALIGARH MUSLIM UNIVERSITY, Aligarh | 20.35 |
| 4 | VIMALA COLLEGE (AUTONOMOUS), Thrissur | 17.72 |
| 5 | DEPARTMENT OF SOCIAL WORK, DELHI SCHOOL OF SOCIAL WORK, UNIVERSITY OF DELHI, Delhi | 16.20 |

Rol (return on investment) is calculated based on the average annual placement salary/fee for entire course

| • | | 33 0 8 | Avorago annual | |
|---|---------------|---------------|-----------------------------------|---|
| : | Average | 3 . | Average annual starting salary | - |
| | course fee | ۲ | of students | 4 |
| 1 | of the top 10 | ٠ | graduating | - |
| | aallagaa | | giuuuuuiig | |

| 5 | COLLEGES WITH THE BEST MALE FEMALE STUDENT RATIO |
|---|--|
| | COLLEGE |
| 1 | DEPARTMENT OF SOCIAL WORK, LOYOLA COLLEGE (AUTONOMOUS), Chennai |
| 2 | THE BHOPAL SCHOOL OF SOCIAL SCIENCES, Bhopal |
| 3 | SRI DHARMASTHALA MANJUNATHESHARA COLLEGE (AUTONOMOUS), Ujire, Karnataka |
| 4 | SRI KRISHNA ARTS AND SCIENCE COLLEGE, Coimbatore |
| 5 | SACRED HEART COLLEGE (AUTONOMOUS), Tirupattur, Tamil Nadu |


does is help overcome the drudgery of a classroom. It helps that 24 credits across two years are devoted to field work, with each student putting in 900 hours.

TISS is adapting to the changes that COVID-19 has brought to education worldwide. Apart from online teaching and admissions, Shubhada Maitra, the dean of School of Social Work, said that there will be "a reorganisation of fieldwork and research" and also "engagement with socioeconomic issues related to COVID-19".





0

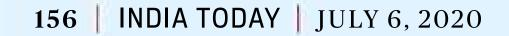


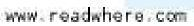


→ RANKS & SCORES OF COLLEGES→ SOCIAL WORK

| -64 to | OVER- All Rank 2020 | OVERALL Rank 2019 | COLLEGE AND CITY | INTAKE QUALITY & Governance | ACADEMIC Excellence | INFRASTRUC- Ture & Living Experience | PERSONALITY & LEADERSHIP DEVELOPMENT | CAREER PROGRESSION & PLACEMENT | OBJECTIVE Score | PERCEPTUAL Score | OVERALI Score |
|-------------------|------------------------------|-------------------------|---|-----------------------------------|------------------------|--|--|--------------------------------------|--------------------|---------------------|------------------|
| | 2020 | | | 180 | 270 | 210 | 240 | 300 | 1,200 | 800 | 2,00 |
| ⇔ | 1 | 1 | TATA INSTITUTE OF SOCIAL SCIENCES, MUMBAI | 152.0 | 223.2 | 161.8 | 198.8 | 247.3 | 983.1 | 793.9 | 1,777. |
| 1 | 2 | 3 | RAJAGIRI COLLEGE OF SOCIAL SCIENCES (AUTONOMOUS), Kochi | 138.4 | 198.1 | 174.7 | 174.3 | 251.1 | 936.6 | 776.3 | 1,712. |
| • | 3 | 2 | DEPARTMENT OF SOCIAL WORK, DELHI SCHOOL OF SOCIAL Work, University of Delhi, Delhi | 154.0 | 196.8 | 158.1 | 174.6 | 220.3 | 903.8 | 791.5 | 1,695. |
| \leftrightarrow | 4 | 4 | MADRAS SCHOOL OF SOCIAL WORK, CHENNAI | 111.7 | 164.1 | 134.2 | 188.7 | 226.7 | 825.4 | 744.6 | 1,570. |
| \leftrightarrow | 5 | 5 | LOYOLA COLLEGE OF SOCIAL SCIENCES, THIRUVANANTHAPURAM | 131.0 | 182.9 | 163.0 | 172.5 | 184.4 | 833.8 | 683.3 | 1,517. |
| 1 | 6 | 7 | DEPARTMENT OF SOCIAL WORK, CHRIST (DEEMED TO BE University), Bengaluru | 115.1 | 155.5 | 172.4 | 143.8 | 201.4 | 788.2 | 624.2 | 1,412. |
| 1 | 7 | 8 | DEPARTMENT OF SOCIAL WORK, MADRAS CHRISTIAN College, Chennai | 143.1 | 172.2 | 158.6 | 197.6 | 223.1 | 894.6 | 505.1 | 1,399 |
| 1 | 8 | 10 | DEPARTMENT OF SOCIAL WORK, LOYOLA COLLEGE (AUTONOMOUS), CHENNAI | 132.1 | 161.7 | 157.0 | 150.4 | 172.8 | 774.0 | 508.7 | 1,282 |
| 1 | 9 | 13 | STELLA MARIS COLLEGE (AUTONOMOUS), CHENNAI | 111.1 | 139.1 | 147.5 | 127.6 | 141.1 | 666.4 | 506.9 | 1,173 |
| 1 | 10 | 11 | DEPARTMENT OF SOCIAL WORK, ALIGARH MUSLIM University, Aligarh | 133.7 | 154.4 | 148.2 | 142.3 | 256.3 | 834.9 | 329.7 | 1,164 |
| 1 | 11 | 12 | KRISTU JAYANTI COLLEGE, BENGALURU | 107.2 | 176.5 | 186.9 | 172.1 | 241.4 | 884.1 | 279.6 | 1,163 |
| 1 | 12 | 16 | SCHOOL OF SOCIAL WORK, ROSHNI NILAYA (AUTONOMOUS), Mangaluru | 95.9 | 146.1 | 131.4 | 129.3 | 177.1 | 679.8 | 482.6 | 1,162 |
| 1 | 13 | 14 | DEPARTMENT OF SOCIAL WORK, SCHOOL OF SOCIAL Sciences, Central University of Rajasthan, Ajmer | 98.2 | 178.1 | 156.8 | 94.7 | 141.8 | 669.6 | 465.2 | 1,134 |
| 1 | 14 | 15 | UDAIPUR SCHOOL OF SOCIAL WORK, UDAIPUR | 106.8 | 132.7 | 111.4 | 115.5 | 169.4 | 635.8 | 474.2 | 1,110 |
| 1 | 15 | 17 | SACRED HEART COLLEGE (AUTONOMOUS), TIRUPATTUR, Tamil Nadu | 116.1 | 156.3 | 154.7 | 150.4 | 169.9 | 747.4 | 339.8 | 1,087 |
| 1 | 16 | 20 | MSW PROGRAM, PRASANNA SCHOOL OF PUBLIC HEALTH, Mahe, Manipal | 114.5 | 194.7 | 169.1 | 148.5 | 112.7 | 739.5 | 319.2 | 1,058 |
| 1 | 17 | 19 | ST ALOYSIUS COLLEGE (AUTONOMOUS), MANGALURU | 95.5 | 139.5 | 148.7 | 116.9 | 115.0 | 615.6 | 345.9 | 961. |
| - | 18 | NP | SRI RAMAKRISHNA MISSION VIDYALAYA COLLEGE OF ARTS & SCIENCE, COIMBATORE | 74.7 | 135.2 | 122.6 | 133.5 | 89.2 | 555.2 | 403.4 | 958, |
| 1 | 19 | 21 | AIMS INSTITUTES, BENGALURU | 99.0 | 146.8 | 146.0 | 154.1 | 160.4 | 706.3 | 247.8 | 954 |
| 1 | 20 | 22 | ST JOSEPH'S COLLEGE (AUTONOMOUS), BENGALURU | 101.0 | 134.6 | 135.6 | 159.9 | 144.9 | 676.0 | 252.9 | 928 |
| - | 21 | NP | THE BHOPAL SCHOOL OF SOCIAL SCIENCES, BHOPAL | 79.6 | 142.7 | 156.5 | 116.2 | 107.3 | 602.3 | 274.8 | 877 |
| 1 | 22 | 23 | VIMALA COLLEGE (AUTONOMOUS), THRISSUR | 111.4 | 140.2 | 133.1 | 111.4 | 144.1 | 640.2 | 219.7 | 859 |
| - | 23 | NP | SRI RAMAKRISHNA COLLEGE OF ARTS & SCIENCE, Coimbatore | 99.6 | 153.7 | 156.4 | 136.7 | 128.7 | 675.1 | 180.5 | 855, |
| \leftrightarrow | 24 | 24 | SRI DHARMASTHALA MANJUNATHESHWARA COLLEGE (AUTONOMOUS), UJIRE, KARNATAKA | 98.3 | 118.6 | 157.8 | 113.0 | 115.2 | 602.9 | 198.3 | 801. |
| <u>↑</u> | 25 | 30 | SRI KRISHNA ARTS & SCIENCE COLLEGE, COIMBATORE | 85.5 | 111.0 | 142.9 | 111.2 | 143.2 | 593.8 | 155.3 | 749 |
| • | 26 | 25 | BHARATA MATA COLLEGE, KOCHI | 84.3 | 141.5 | 131.4 | 119.5 | 166.9 | 643.6 | 103.8 | 747. |
| 1 | 27 | 31 | SHRIMATHI DEVKUNVAR NANALAL BHATT VAISHNAV College For Women, Chennai | 97.3 | 99.5 | 131.1 | 93.6 | 114.0 | 535.5 | 131.9 | 667. |
| ↓ | 28 | 26 | THE OXFORD COLLEGE OF ARTS, BENGALURU | 83.5 | 139.1 | 128.3 | 141.0 | 114.3 | 606.2 | 54.1 | 660 |
| - | 29 | NP | BISHOP HEBER COLLEGE (AUTONOMOUS), TIRUCHIRAPPALLI | 82.9 | 140.2 | 149.1 | 119.2 | 109.4 | 600.8 | 55.3 | 656 |
| • | 30 | 28 | HINDUSTAN COLLEGE OF ARTS & SCIENCE, CHENNAI | 86.7 | 93.0 | 133.4 | 144.5 | 109.3 | 566.9 | 88.0 | 654 |
| • | 31 | 29 | NALLAMUTHU GOUNDER MAHALINGAM COLLEGE, Coimbatore | 98.6 | 119.6 | 142.9 | 103.5 | 139.9 | 604.5 | 49.3 | 653 |
| ↓ | 32 | 27 | PATRICIAN COLLEGE OF ARTS & SCIENCE, CHENNAI | 81.1 | 111.5 | 122.8 | 120.5 | 146.7 | 582.6 | 69.9 | 652 |
| - | 33 | NP | DON BOSCO COLLEGE, PANAJI | 43.1 | 65.5 | 99.7 | 101.3 | 95.1 | 404.7 | 173.4 | 578 |
| • | 34 | 33 | NAZARETH COLLEGE OF ARTS & SCIENCE, CHENNAI | 80.6 | 107.1 | 119.8 | 128.3 | 113.6 | 549.4 | 0.0 | 549. |
| • | 35 | 32 | SHREE NARAYANA GURU COLLEGE, COIMBATORE | 83.8 | 125.1 | 130.6 | 64.8 | 109.4 | 513.7 | 0.0 | 513 |

NP: Not participated. All scores have been rounded off to one decimal place. This may result in rounding off errors while adding the parameter-wise score. The colleges not ranked during Perceptual Survey have been assigned 0.0 marks in Perceptual Score



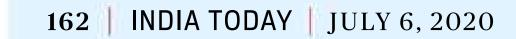


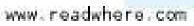


→ RANKS & SCORES OF COLLEGES → FASHION DESIGN

| | OVER- All Rank 2019 | OVERALL Rank 2018 | COLLEGE AND CITY | INTAKE QUALITY & GOVERNANCE | ACADEMIC Excellence | INFRASTRUC- Ture & Living Experience | PERSONALITY & LEADERSHIP DEVELOPMENT | CAREER Progression & Placement | SCORE | PERCEPTUAL Score | OVERAI Scori |
|-------------------|------------------------------|-------------------------|--|-----------------------------------|------------------------|--|--|--------------------------------------|---------|---------------------|-----------------|
| | 2019 | | | 180 | 300 | 180 | 240 | 300 | 1,200 | 800 | 2,00 |
| ⇔ | 1 | 1 | NATIONAL INSTITUTE OF FASHION TECHNOLOGY (NIFT), New Delhi | 146.0 | 268.5 | 132.0 | 209.9 | 275.6 | 1,032.0 | 800.0 | 1,832 |
| 1 | 2 | 3 | NATIONAL INSTITUTE OF FASHION TECHNOLOGY, BENGALURU | 134.3 | 257.7 | 127.0 | 183.8 | 233.2 | 936.0 | 772.1 | 1,708 |
| 1 | 3 | 4 | NATIONAL INSTITUTE OF FASHION TECHNOLOGY, CHENNAI | 120.3 | 220.7 | 131.1 | 162.0 | 217.2 | 851.3 | 725.2 | 1,576 |
| 1 | 4 | 6 | NATIONAL INSTITUTE OF FASHION TECHNOLOGY, PATNA | 126.5 | 222.0 | 147.8 | 164.5 | 262.3 | 923.1 | 649.0 | 1,572 |
| 1 | 5 | 9 | NATIONAL INSTITUTE OF FASHION TECHNOLOGY, GANDHINAGAR | 134.3 | 248.1 | 122.3 | 174.4 | 212.5 | 891.6 | 671.1 | 1,56 |
| ↓ | 6 | 5 | NATIONAL INSTITUTE OF FASHION TECHNOLOGY, HYDERABAD | 120.1 | 182.4 | 132.6 | 161.1 | 218.2 | 814.4 | 725.6 | 1,54 |
| \leftrightarrow | 7 | 7 | PEARL ACADEMY, NEW DELHI | 124.9 | 226.5 | 102.6 | 156.4 | 203.6 | 814.0 | 697.9 | 1,51 |
| ⇔ | 8 | 8 | NATIONAL INSTITUTE OF FASHION TECHNOLOGY, KOLKATA | 122.5 | 223.7 | 99.7 | 153.9 | 202.6 | 802.4 | 694.1 | 1,49 |
| 1 | 9 | 14 | SYMBIOSIS INSTITUTE OF DESIGN, PUNE | 114.1 | 195.9 | 118.2 | 177.4 | 213.8 | 819.4 | 631.0 | 1,45 |
| 1 | 10 | 11 | PEARL ACADEMY, JAIPUR | 107.8 | 217.0 | 118.0 | 153.3 | 210.7 | 806.8 | 625.3 | 1,43 |
| 1 | 11 | 12 | AMITY SCHOOL OF FASHION TECHNOLOGY, NOIDA | 101.6 | 168.6 | 109.3 | 132.3 | 232.6 | 744.4 | 545.3 | 1,28 |
| 1 | 12 | 13 | JD INSTITUTE OF FASHION TECHNOLOGY, BENGALURU | 115.5 | 163.6 | 93.1 | 156.1 | 171.1 | 699.4 | 505.2 | 1,204 |
| 1 | 13 | 15 | ARMY INSTITUTE OF FASHION & DESIGN, BENGALURU | 112.4 | 144.4 | 112.4 | 120.9 | 216.3 | 706.4 | 497.7 | 1,20 |
| 1 | 14 | 16 | PEARL ACADEMY, NOIDA | 94.7 | 155.6 | 85.0 | 111.8 | 180.6 | 627.7 | 484.0 | 1,11 |
| - | 15 | NP | MAHARSHI KARVE STREE SHIKSHAN SAMSTHA'S SCHOOL OF FASHION TECHNOLOGY, <mark>Pune</mark> | 107.7 | 156.1 | 112.6 | 135.7 | 188.1 | 700.2 | 289.0 | 989 |
| - | 16 | NP | DEPARTMENT OF DESIGN, MANIPAL SCHOOL OF ARCHITECTURE & PLANNING, UDUPI | 98.0 | 192.4 | 135.1 | 108.1 | 137.2 | 670.8 | 301.0 | 971 |
| 1 | 17 | 18 | IMS DESIGN & INNOVATION ACADEMY, NOIDA | 95.7 | 143.6 | 108.1 | 164.3 | 150.0 | 661.7 | 295.6 | 957 |
| - | 18 | NP | ITM INSTITUTE OF DESIGN & MEDIA, MUMBAI | 85.2 | 113.5 | 81.2 | 75.9 | 183.5 | 539.3 | 414.2 | 953 |
| 1 | 19 | 21 | NORTHERN INDIA INSTITUTE OF FASHION TECHNOLOGY, Mohali | 101.8 | 156.5 | 80.2 | 145.4 | 171.3 | 655.2 | 217.4 | 872 |
| \leftrightarrow | 20 | 20 | FASHION & APPAREL DESIGN, T. JOHN COLLEGE, BENGALURU | 109.0 | 127.7 | 99.1 | 153.6 | 167.7 | 657.1 | 207.8 | 864 |
| 1 | 21 | 22 | AMITY SCHOOL OF FASHION TECHNOLOGY, LUCKNOW | 101.5 | 145.8 | 122.6 | 97.7 | 155.0 | 622.6 | 196.7 | 819 |
| 1 | 22 | 24 | AXIS INSTITUTE OF FASHION TECHNOLOGY, KANPUR | 79.1 | 152.9 | 118.7 | 118.2 | 145.2 | 614.1 | 204.9 | 819 |
| 1 | 23 | 25 | THE OXFORD COLLEGE OF SCIENCE, BENGALURU | 105.7 | 151.6 | 120.2 | 134.9 | 156.2 | 668.6 | 143.6 | 812 |
| | 24 | NP | VOGUE INSTITUTE OF ART & DESIGN, BENGALURU | 75.8 | 163.7 | 129.8 | 124.1 | 128.2 | 621.6 | 189.2 | 810 |
| ↓ | 25 | 23 | BBK DAV COLLEGE FOR WOMEN, AMRITSAR | 104.1 | 107.1 | 102.3 | 153.5 | 135.6 | 602.6 | 187.3 | 789 |
| ↓ | 26 | 19 | NEHRU ARTS & SCIENCE COLLEGE, COIMBATORE | 101.3 | 121.8 | 115.4 | 133.6 | 168.7 | 640.8 | 145.7 | 786 |
| - | 27 | NP | WHISTLING WOODS INTERNATIONAL, MUMBAI | 75.0 | 115.0 | 84.7 | 81.3 | 196.8 | 552.8 | 231.0 | 783 |
| - | 28 | NP | RATHINAM COLLEGE OF ARTS & SCIENCE, COIMBATORE | 104.6 | 127.6 | 115.8 | 151.5 | 216.3 | 715.8 | 65.8 | 781 |
| \leftrightarrow | 29 | 29 | DR N.G.P. ARTS AND SCIENCE COLLEGE (AUTONOMOUS), Coimbatore | 102.0 | 102.3 | 100.0 | 80.1 | 176.8 | 561.2 | 214.2 | 775 |
| ↓ | 30 | 28 | KANYA MAHA VIDYALAYA (AUTONOMOUS), JALANDHAR | 106.0 | 118.5 | 101.3 | 147.0 | 126.9 | 599.7 | 174.2 | 773 |
| • | 31 | 27 | DR S.N.S. RAJALAKSHMI COLLEGE OF ARTS & SCIENCE (Autonomous), coimbatore | 104.9 | 120.7 | 120.9 | 113.1 | 158.0 | 617.6 | 145.0 | 762 |
| ↓ | 32 | 26 | SRI KRISHNA ARTS & SCIENCE COLLEGE (AUTONOMOUS), Coimbatore | 106.1 | 110.1 | 109.9 | 149.6 | 128.3 | 604.0 | 157.1 | 761 |
| ↓ | 33 | 31 | ACHARYA INSTITUTE OF GRADUATE STUDIES, BENGALURU | 110.1 | 73.8 | 117.3 | 89.7 | 116.6 | 507.5 | 181.6 | 689 |
| ↓ | 34 | 30 | BISHOP APPASAMY COLLEGE OF ARTS & SCIENCE, Coimbatore | 85.5 | 127.9 | 79.4 | 95.7 | 120.0 | 508.5 | 0.0 | 508 |
| ↓ | 35 | 32 | SARDAR PATEL MAHAVIDYALAYA, CHANDRAPUR, MAHARASHTRA | 90.3 | 71.3 | 56.3 | 13.3 | 118.9 | 350.1 | 0.0 | 350 |

NP: Not participated. All scores have been rounded off to one decimal place. This may result in rounding off errors while adding the parameter-wise score. The colleges not ranked during Perceptual Survey have been assigned 0.0 marks in Perceptual Score





COVER STORY BEST COLLEGES

SCIENCE COLLEGES ALL INDIA

| RANK 2020 | COLLEGE | CITY | COMPOSITE SCORE |
|--------------|--|--------------------------|--------------------|
| 1 | St. Stephen's College | Delhi | 616 |
| 2 | Hindu College | Delhi | 604 |
| 3 | Miranda House | Delhi | 572 |
| 4 | Loyola College | Chennai | 552 |
| 5 | Hansraj College | Delhi | 543 |
| 6 | Madras Christian College | Chennai | 515 |
| 7 | Fergusson College | Pune | 512 |
| 8 | St. Xavier's College | Kolkata | 509 |
| 9 | Stella Maris College | Chennai | 467 |
| 10 | Kirori Mal College | Delhi | 465 |
| 11 | Sri Venkateswara College | Delhi | 462 |
| 12 | St. Xavier's College | Mumbai | 448 |
| 13 | Christ (Deemed to be University) | Bengaluru | 446 |
| 14 | St. Joseph's College | Bengaluru | 444 |
| 15 | D.G. Ruparel College of Arts, Science & Commerce | Mumbai | 442 |
| 16 | Mount Carmel College | Bengaluru | 429 |
| 17 | Gargi College | Delhi | 403 |
| 18 | Ethiraj College for Women | Chennai | 399 |
| 19 | Mithibai College, Chauhan Institute of Science | Mumbai | 396 |
| 20 | Jamia Millia Islamia | Delhi | 392 |
| 21 | Ramnarain Ruia College | Mumbai | 389 |
| 22 | Kristu Jayanti College | Bengaluru | 374 |
| 23 | Acharya Narendra Dev College | Delhi | 358 |
| 24 | St Aloysius College | Mangaluru | 356 |
| 25 | Jai Hind College | Mumbai | 354 |
| 26 | Sacred Heart College | Kochi | 341 |
| 27 | St. Xavier's College | Ahmedabad | 337 |
| 28 | Kishinchand Chellaram College | Mumbai | 335 |
| 29 | Jyoti Nivas College | Bengaluru | 331 |
| 30 | S. S. Jain Subodh P.G. College | Jaipur | 319 |
| 31 | The Oxford College of Science | Bengaluru | 314 |
| 32 | B. K. Birla College of Arts, Science & Commerce, Kalyan | Mumbai | 306 |
| 33 | Loyola Academy | Secunderabad | 302 |
| 34 | Sri Krishna Arts and Science College | Coimbatore | 301 |
| 35 36 | Lady Brabourne College | Kolkata Chandiaarh | 300 299 |
| 30 | Post Graduate Government College for Girls, Sector-11 Sri Ramakrishna College of Arts & Science (Formerly SNR Sons College) | Chandigarh Coimbatore | 299 |
| 37 38 | St. Ann's College for Women | | 290 |
| 30 39 | Guru Nanak College | Hyderabad Chennai | 282 |
| 40 | C.M.S. College of Science & Commerce | Coimbatore | 277 |
| 41 | St. Albert's College | Ernakulam | 275 |
| 42 | KET's V.G. Vaze College of Arts, Science & Commerce | Mumbai | 275 |
| 43 | The New College | Chennai | 258 |
| 44 | Dr. SNS Rajalakshmi College of Arts and Science | Coimbatore | 236 |
| 45 | NMKRV College for Women | Bengaluru | 231 |
| 46 | St. Wilfred's College | Jaipur | 230 |
| 47 | Sri Ramakrishna College of Arts & Science for Women | Coimbatore | 205 |
| 48 | St. Wilfred's College of Arts, Commerce & Science | Navi Mumbai | 193 |
| 49 | St. Pious X Degree & PG College for Women | Hyderabad | 192 |
| 50 | Maris Stella College | Vijayawada | 190 |

Base | Experts: 200 | Current students: 300 | Aspiring students: 140





MSW

AIMS Institutes, 1st Cross, 1st Stage, Peenya, Bangalore - 560 058, INDIA Email: admission@theaims.ac.in

www.theaims.ac.in



COMMERCE COLLEGES ALL INDIA

| RANK 2020 | COLLEGE | CITY | COMPOSITI SCORE |
|----------------------|---|--------------|--------------------|
| 1 | Shri Ram College of Commerce | Delhi | 639 |
| 2 | Lady Shri Ram College for Women | Delhi | 613 |
| 3 | Hindu College | Delhi | 559 |
| 4 | Loyola College | Chennai | 553 |
| 5 | Hansraj College | Delhi | 542 |
| 6 | St. Xavier's College | Kolkata | 538 |
| 7 | Madras Christian College | Chennai | 493 |
| 8 | Christ (Deemed to be University) | Bengaluru | 421 |
| 9 | Narsee Monjee College of Commerce and Economics | Mumbai | 412 |
| 10 | R. A. Podar College of Commerce & Economics | Mumbai | 410 |
| 11 | Stella Maris College | Chennai | 402 |
| 12 | Symbiosis College of Arts and Commerce | Pune | 397 |
| 13 | St. Joseph's College of Commerce | Bengaluru | 392 |
| 14 | Gargi College | Delhi | 390 |
| 15 | H. R. College of Commerce & Economics | Mumbai | 388 |
| 15 16 | Mount Carmel College | Bengaluru | 385 |
| 10 | Sri Venkateswara College | Delhi | 383 |
| 17 18 | Ethiraj College for Women | Chennai | 382 |
| | | Mumbai | |
| 19 | K J Somaiya College of Arts and Commerce | | 379 |
| 20 | Kristu Jayanti College | Bengaluru | 372 |
| 21 | Mithibai College, Amrutben Jivanlal College of Commerce and Economics | Mumbai | 359 |
| 22 | Indraprastha College for Women | Delhi | 356 |
| 23 | Jesus and Mary College | Delhi | 352 |
| 24 | Goenka College of Commerce and Business Administration | Kolkata | 350 |
| 25 | Kishinchand Chellaram College | Mumbai | 349 |
| 26 | Sacred Heart College | Kochi | 324 |
| 27 | Brihan Maharashtra College of Commerce | Pune | 317 |
| 28 | M.O.P. Vaishnav College for Women | Chennai | 315 |
| 29 | St. Ann's College for Women | Hyderabad | 313 |
| 30 | S. S. Jain Subodh P.G. College | Jaipur | 310 |
| 31 | Mulund College of Commerce | Mumbai | 308 |
| 32 | B. K. Birla College of Arts, Science & Commerce, Kalyan | Mumbai | 306 |
| 33 | Loyola Academy | Secunderabad | 303 |
| 34 | Sri Krishna Arts and Science College | Coimbatore | 302 |
| 35 | Guru Nanak College | Chennai | 298 |
| 36 | Sri Ramakrishna College of Arts & Science (Formerly SNR Sons College) | Coimbatore | 294 |
| 37 | C.M.S. College of Science & Commerce | Coimbatore | 284 |
| 38 | J. D. Birla Institute | Kolkata | 275 |
| 39 | St. Joseph's Degree and PG College | Hyderabad | 273 |
| 40 | H L College of Commerce | Ahmedabad | 270 |
| 41 | Badruka College of Commerce & Arts | Hyderabad | 268 |
| 42 | Dr. SNS Rajalakshmi College of Arts and Science | Coimbatore | 266 |
| 43 | Presidency College | Bengaluru | 263 |
| 44 | The New College | Chennai | 257 |
| 45 | Chandigarh University, University School of Business | Mohali | 251 |
| 46 | Rathinam College of Arts & Science | Coimbatore | 242 |
| 47 | Indian Institute of Management and Commerce | Hyderabad | 235 |
| 48 | NMKRV College for Women | Bengaluru | 229 |
| 49 | KET's V.G. Vaze College of Arts, Science & Commerce | Mumbai | 208 |
| - , 50 | H A College of Commerce | Ahmedabad | 200 |



Engineering and Technology

(Autonomous, NAAC "A")

Avinashi Road, Arasur, Coimbatore.



PROGRAMMES OFFERED B.E. / B.Tech. Programmes

Artificial Intelligence and Data Science Biomedical Engg. Chemical Engg. Civil Engg. Computer Science and Engg. Electronics and Communication Engg. Electrical and Electronics Engg. Mechanical Engg.

M.E. Programmes

CAD/CAM **VLSI** Design Structural Engg. **Computer Science and Engg.**



THINK CAREER JOIN KPRIET

Counselling Code 2764

kpriet.ac.in 75488 88444 | +91 422 2635600



Base | Experts: 175 | Current students: 350 | Aspiring students: 150

COVER STORY

78

of the former US president Barack Obama. They interacted with the students and the faculty and gave them a presentation.

"As the institute is under the ministry of tourism. it acts as a consultant to Air India crew members and participates in their training programmes." said Dr Raj Kumar Gupta, dean (academics), "We also train the mess staff members from different defence and paramilitary forces and the Air Force in catering and hospitality services."

How do these colleges continue to be at the top of their game? "There is a continuous effort to update the facilities in the institution that in turn provide the springboard for students to excel," said Prof R. Venkata Rao, vice chancellor, National Law School of India University. Bengaluru. Established in 1988, the school was a game-changer in legal education with its focus on innovation. Teachers here have the freedom to design and develop the syllabus and the course content, keeping in view the emerging trends in law. "New programmes like public policy, cyber laws, various aspects of corporate law provide the impetus. We always offer our programmes keeping in view the diverse and varied stakeholders including industry," said Rao.

And, where should these colleges take it from here? Baliga said the senior faculty of the top colleges should not restrict themselves to their campuses but regularly visit corporate houses and companies and understand their needs and requirements. "I feel that there should be regular conversations between the college faculty, principals and the CEOs and the board members of some of the top-notch firms in the country. Only then would they realise how times are changing and in this age of cut-throat competition what are the needs of industry. In a country which produces the highest number of engineers in the world, a majority of them are unemployable as they lack the basic soft skills which are required to survive in a corporate environment,"

TOP COMMERCE COLLEGES | ALL INDIA

| UP CO | MMERCE CULLEGES FRE | City | 1 | | Composi Score | |
|----------------|--|-------|------|-----------------|--|-----|
| Rank 2017 | | Delt | | | 539 | |
| | | Che | | ai | 457 | |
| 1 | I I Callega | Del | | | 45 | |
| 3 | Lady Shri Ram College for Women | Kol | _ | а | 44 | |
| 4 | St. Xavier's College | Del | hi | | 428 | |
| 5 | Hindu College | De | | | 410 | |
| 6 | Hans Raj College | Ch | | | 368 | |
| 7 | Madras Christian College (MCC) | Be | nga | aluru | 362 | |
| 8 | Christ University Narsee Monjee College of Commerce and | M | Jm | bai | 353 | |
| 9 | Economics | M | um | bai | 34 | |
| 10 | R.A. Podar College of Commerce & Economics | | | nai | 33 | |
| 11 | Ethical Colloge for Women | - | une | | 32 | |
| 12 | Symbiosis College of Arts and Commerce | C | her | nnai | 32 | 3 |
| 13 | Stella Maris College | B | en | galuru | 32 | |
| 14 | Jain University | N | lun | nbai | 3 | 10 |
| 15 | H. R. College of Commerce & Economics | N | lur | nbai | 3 | 80 |
| 16 | K.J. Somaiya College of Arts and Commerce | |)ell | ni | 3 | 07 |
| 17 18 | Sri Venkateswara College Kirori Mal College | 1 | Del | hi | 3 | 804 |
| 19 | Mount Carmel College | F | Ber | ngaluru | | 303 |
| 20 | Ramjas College | | Del | | | 301 |
| 21 | Sydenham College of Commerce and Economics | | Mu | mbai | | 300 |
| 22 | Gargi College | | De | lhi | 1 | 299 |
| 23 | Jesus and Mary College | | De | | | 294 |
| 24 | K.P.B. Hinduja College of Commerce | 2.5 | | umbai | | 292 |
| 25 | Sacred Heart College | | Ko | ochi | | 291 |
| 26 | Mithibai College, Amrutben Jivanlal College of Commerce and Economics | | М | umbai | | 290 |
| 27 | Goenka College of Commerce and Business Administration | | ĸ | olkata | | 289 |
| 28 | National PG College | | L | ucknow | 1 | 287 |
| 29 | Loyola Academy Degree & PG College | 1 | H | lyderab | ad | 285 |
| 30 | Brihan Maharashtra College of Commerce | | F | Pune | | 277 |
| 31 | Indian Institute of Management and Commerce | | H | Hyderat | bad | 276 |
| 32 | J. D. Birla Institute | | - | Kolkata | | 275 |
| 33 | Jyoti Nivas College | | - | Bengal | | 270 |
| 34 | St. Ann's College for Women | | 1 | Hydera | | 260 |
| 35 | Women's Christian College (WCC) | | | Chenna | | 258 |
| 35 | Kristu Jayanti College | and a | | Benga | luru | 258 |
| 37 | Badruka College of Commerce & Arts | _ | | Hydera | | 256 |
| 37 | H.L. College of Commerce | | | Ahmed | | 25 |
| 39 | Mulund College of Commerce | | | Mumt | | 25 |
| 40 | Osmania University College for Women | | | Hyder | | 25 |
| 40 | M.O.P. Vaishnav College for Women | - | | | | 25 |
| 40 | V.G. Vaze College | - | | Chen | | |
| | Seshadripuram College | - | | Mum | the second s | 23 |
| 43 | | | | | aluru | 2 |
| 44 | St. Francis College for Women | 1.13 | R.V | | rabad | 2 |
| 45 | Sri Krishna Arts And Science College | | | | batore | 2 |
| 46 | St. Joseph's Degree and PG College | | | | erabad | 1 |
| 47 | St. Albert's College | | | Koch | ni | |
| 48 | S.N.R. Sons College | 1 | 1 | Coir | nbatore | |
| 49 | St. Mira's College for Girls | | | Pun | е | |
| 50 | H.A. College of Commerce | | | Will at a start | nedaba | d |
| Section of the | | | 11. | 1 011 | icuana | |

Base: Experts: 93 | Current students: 315 | Aspiring students: 212 | Total: 620



Excellence in Academics and Conducive Learning Envir Professionally Trained Ed

OUR LEGACY

Quality education leads to au commitment to this belief has re Lucknow Medical College amongst India's top medical co Today, The Week, Outlook Indi of India. With its well-equippe speciality hospital, innov methodologies and culture of Lucknow Medical College ha being the youngest institut medical colleges of India.

TEACHING METH

- Student centered teaching Integrated Learning Me
- 3D Animation & Educ Computer Aided Hom
- Skill Development &

255

253

253

239

234

233

231

228

218

217

202

168





TOP COMMERCE COLLEGES

| Rank | College | City | Composite Score |
|------|--|-----------|--------------------|
| ١ | Shri Ram College of Commerce | Delhi | 503 |
| 2 | Loyola College | Chennai | 453 |
| 3 | Lady Shri Ram College for Women | Delhi | 426 |
| 4 | St. Xavier's College | Kolkata | 412 |
| 5 | Hansraj College | Delhi | 391 |
| 6 | Hindu College | Delhi | 387 |
| 7 | Madras Christian College | Chennai | 377 |
| 8 | Christ University | Bengaluru | 374 |
| 9 | Narsee Monjee College of Commerce and Economics | Mumbai | 341 |
| 10 | R.A. Podar College Of Commerce and Economics | Mumbai | 335 |
| 11 | Symbiosis College of Arts and Commerce | Pune | 333 |
| 12 | Ethiraj College for Women | Chennai | 332 |
| 13 | Stella Maris College | Chennai | 328 |
| 14 | Jain University | Bengaluru | 326 |
| 14 | H.R. College of Commerce and Economics | Mumbai | 326 |
| 16 | K.J. Somaiya College of Arts and Commerce | Mumbai | 321 |
| 17 | Sri Venkateswara Col- lege | Delhi | 318 |
| 18 | Mount Carmel College | Bengaluru | 316 |
| 19 | Kirori Mal College | Delhi | 315 |
| 20 | Ramjas College | Delhi | 313 |
| 21 | Sydenham College of Commerce and Economics | Mumbai | 311 |
| 22 | Gargi College | Delhi | 310 |
| 23 | K.P.B. Hinduja College of Commerce | Mumbai | 308 |
| 23 | Jesus and Mary College | Delhi | 308 |
| 25 | Mithibai College (Amrutben Jivanlal College of Commerce and Economics) rts: 101 /Current Students: 348 | Mumbai | 307 |

| | | City | Composite Score |
|----------|---|------------|--------------------|
| | | - | ્ર્યત્વ લ |
| | Goenka College of Commerce and Business | Kolkata | 306 |
| | Administration | Kochi | 303 |
| 27 | Sacred Heart College | Lucknow | 298 |
| 28 | National PG College | Hyderabad | 297 |
| 29 | Dearce and Po comes | Bengaluru | 294 |
| 30 | Jyoti Nivas College Brihan Maharashtra | Pune | 292 |
| 31 | College of Commerce | Bengaluru | 288 |
| 32 | Kristu Jayanti College St. Ann's College for | Hyderabad | 287 |
| 33 34 | Women Indian Institute of Man- agement and | Hyderabad | 284 |
| | Commerce J.D. Birla Institute | Kolkata | 283 |
| 35 36 | Women's Christian College | Chennai | 281 |
| 37 | KC College of Arts. Science and Commerce | Mumbai | 280 |
| 38 | Mulund College of Com- merce | Mumbai | 278 |
| 39 | Badruka College of Commerce and Arts | Hyderabad | 267 |
| 40 | Osmania University Col- lege for Women | Hyderabad | 256 |
| 41 | M.O.P. Vaishnav College for Women | Chennai | 238 |
| 42 | H.L. College of Commerce | Ahmedabad | 236 |
| 43 | V.G. Vaze College | Mumbai | 234 |
| 44 | Sri Krishna Arts And Science College | Coimbatore | 224 |
| 45 | Srì Ramakrishna College of Arts and Science (formerly S.N.R. Sons College) | Coimbatore | 219 |
| 45 | St. Albert's College | Kochi | 219 |
| 47 | H.A. College of Commerce | Ahmedabad | 215 |
| 48 | St. Francis College for Women | Hyderabad | 207 |
| 49 | St. Mira's College for Girls | Pune | 201 |
| 50 | St. Joseph's Degree and PG College | Hyderabad | 184 |

Base: Experts: 101 | Current Students: 348 | Aspiring Students: 233 |Total: 682

SÍ

BEST COLLEGES 2019

| 2; | Sacred Heart College | | |
|----|---|--------------|------------|
| 28 | | Kochi | 308 |
| 29 | | Hyderabad | 307 |
| 30 | Lovola Acadomy | Mumbai | 306 |
| 31 | | Secunderabad | 305 |
| 32 | College | Mumbai | 304 |
| | and brabourne College | Kolkata | 303 |
| 33 | Commerce | Mumbai | 297 |
| 34 | The Oxford College of Science | ditta | |
| 35 | St. Ann's College for Women | Bengaluru | 283 |
| 36 | Sophia College of Women | Hyderabad | 274 |
| 37 | Sri Krishna Arts and Science College | Mumbai | 263 |
| 38 | Jyoti Nivas College | Coimbatore | 247 |
| 39 | Mehr Chand Mahajan DAV College (| Bengaluru | 245 |
| | | Chandigarh | 244 |
| 40 | Scottish Church College | Kolkata | |
| 41 | M.O.P. Vaishnav College for Women | Channel | 243 |
| 42 | Post Graduate Government College for Girls Sector-11 | Chandigarh | 242 241 |
| 43 | Sri Ramakrishna College of Arts and Science (formerly S.N.R. Sons College) | Coimbatore | 241 |
| 44 | St. Albert's College | | |
| 45 | C.M.S. College of Science and Commerce | Ernakulam | 236 |
| 46 | Guru Nanak College | Coimbatore | 234 |
| 47 | NMKRV College for Women | Chennai | 222 |
| | Dr. SNS Rajalakshmi College of Arts and | Bengaluru | 217 |
| 48 | Science | Coimbatore | 210 |
| 49 | St. Joseph's Degree and PG College | Hyderabad | 204 |
| 50 | IPS Academy | Indore | 202 |

COMMERCE COLLEGES ALL INDIA

| RANK | | A SECOND A LEADER CONTRACTOR | |
|------|--|------------------------------|--------------------|
| 2019 | COLLEGE | CITY | COMPOSITE SCORE |
| 1 | Shri Ram College of Commerce | Delhi | 506 |
| 2 | Lady Shri Ram College for Women | Delhi | 447 |
| 3 | Loyola College | Chennai | 439 |
| 4 | St. Xavier's College | Kolkata | 407 |
| 5 | Hindu College | Delhi | 394 |
| 6 | Hansraj college | Delhi | 387 |
| 7 | Madras Christian College | Chennai | 369 |
| 8 | Christ (Deemed to be University) | Bengaluru | 357 |
| 9 | Narsee Monjee College of Commerce and Economics | Mumbai | 348 |
| 10 | R. A. Podar College Of Commerce and Economics | Mumbai | 340 |
| 11 | Symbiosis College of Arts and Commerce | Pune | 338 |

the entrepreneurship content in the NIFT curriculum. NIFT has initiated the setting up of a design innovation incubator at three campuses (New Delhi, Bengaluru and Mumbai) to drive innovation in areas such as athleisure and smart wearable systems. Shobhit University, Meerut, focuses on cross-functional training to help develop entrepreneurs. For example. students of biomedical engineering are exposed to sales and services, too. Chancellor Kunwar Shekhar Vijendra says that the students have to spend time at some industry in the last semester.

In fact, corporates are both giving a big push to this fostering of entrepreneurship among students and benefitting by it. And the relationship between students and industry has become symbiotic lately. Rao, director of IIT Delhi, says they started organising industry days on campus to connect with the industry, understand their problems and see if the institute's research could solve some of their problems. "If our students and faculty have a technology to solve a problem, can they as a team start a company and deliver their solution to society? So we started to work more on the delivery aspect of it," says Rao. "RandD was always research and development. For us it is relevance and delivery as well."

About 300 industries come to the campus on industry day. The PhD students demonstrate their work and faculty members give thematic talks on research being done. If an industry is interested in working in a particular area, they can start Centres of Excellence, fund these and leave their problems there so that solutions could be found. Industries can also engage a faculty member for doing sponsored research, or fund a faculty member and provide resources to find solutions to a problem in a year or two. If the problem is short term, they can engage the faculty member as consultant.

BEST COLLEGES 2019

| 12 | Stella Maris College | Chennai |
|-----|--|-------------------|
| 13 | Ethiraj College for Women | Chennal |
| 14 | H.R. College of Commerce and Economics | Mumbai |
| 15 | St. Joseph's College of Commerce | Bengaluru |
| 16 | K.J. Somaiya College of Arts and Commerce | Mumbai |
| 17 | Mount Carmel College | Bengaluru |
| 18 | Sri Venkateswara College | Delhi |
| 19 | Sydenham College of Commerce and Economics | Mumbai |
| 20 | Gargi College | Delhi |
| 21 | K.P.B. Hinduja College of Commerce | Mumbai |
| 22 | Kirori Mal College | Delhi |
| 23 | Kristu Jayanti College | Bengaluru |
| 2.4 | Indraprastha College for Women | |
| 25 | Mithibai College, Amrutben Jivanlal College of Commerce and Economics | Delhi Mumbai |
| 26 | Jesus and Mary College | Delhi |
| 27 | Goenka College of Commerce and Business Administration | Kolkata |
| 28 | Sacred Heart College | Kochi |
| 29 | Brihan Maharashtra College of Commerce | Pune |
| 30 | Loyola Academy | Secundera- bad |
| 1 | Kishinchand Chellaram College | Mumbai |
| 2 | St. Ann's College for Women | Hyderabad |
| 3 | Mulund College of Commerce | Mumbai |
| 3 | Women's Christian College | Chennai |
| 5 | Osmania University College For Women | Hyderabad |
| 6 | M.O.P. Vaishnav College for Women | Chennai |
| 7 | Sri Krishna Arts and Science College | Coimbatore |
| 8 | B.K. Birla College Of Arts, Science and Commerce | Mumbai |
| 9 | Guru Nanak College | Chennai |
| 0 | J.D. Birla Institute | Kolkata |
| 1 | Badruka College of Commerce and Arts | Hyderabad |
| 2 | H L College of Commerce | Ahmedabad |
| 3 | Sri Ramakrishna College of Arts and Science (formerly SNR Sons College) | Coimbatore |
| 1 | NMKRV College for Women | Bengaluru |
| 5 | St. Joseph's Degree and PG College | Hyderabad |
| 5 | V.G. Vaze College of Arts, Science and Commerce | Mumbai |
| 7 | Dr. SNS Rajalakshmi College of Arts and Science | Coimbatore |
| } | Indian Institute of Management and Commerce | Hyderabad |
|) | St. Mira's College for Girls | Pune |
| | Mehr Chand Mahajan DAV College for | |

ated cight Centres

Let us to be unit the last two years," sugar Baos adding that 50 per cent of the faculty will have been involved in some kind of a consultancy in the project. And to top it all, 90 per cent of the faculty would have done some sponsored research project in the List five years. "Because, without being active in doing research you cannot even survive in our system any more, there is so much of emphasis on research," he points out.

328

326

324

317

309

298

295

294

291

290

283

282

280

267

266

265

264

263

262

262

261

260

257

244

243

239

238

237

235

233

231

228

227

226

218

215

Professor Souvik Bhattacharyya, vice-chancellor of BITS Pilani, says that industry engagement is one of the cornerstones of the institute's educational philosophy. There is a sustained and immersive industry experience for the student, structured in two stages. The first is an eight-week exposure at the end of two years, and the second a twenty-two-week engagement in a live assignment, both organised on the industry premises, with the guidance and mentoring of experts from the industry, and under the supervision and instruction provided by faculty members.

"The model has ensured value for all stakeholders, the students, the industry, and the institute," he says, elaborating that for the industry, the programme offers a continuous stream of well-educated and skilled manpower leading to increased productivity, an opportunity for branding and to attract potential recruits, and access to expertise from academia. The students get an opportunity to do engineering, for career planning, for overall personality development, and an aid to a smooth transition to the profession. Also, the involvement from the industry is at the level of founders, co-founders, and CEOs who themselves come and take classes. According to Bhattacharyya, a spin-off benefit is a significant number of pre-placement offers of employment.

BITS as an institute, too, gains. For